REGULAR AGENDA BOARD OF TRUSTEES STATE CENTER COMMUNITY COLLEGE DISTRICT

Clovis Community College Academic Center 1 – Room 150

10309 North Willow Avenue, Fresno, CA 93730 4:30 p.m., August 2, 2016

| I. | CALL TO ORDER | | | | | | | |
|------|---------------|---|-----------------------|--|--|--|--|--|
| II. | PLED | PLEDGE OF ALLEGIANCE | | | | | | |
| III. | INTRO | ODUCTION OF GUESTS | | | | | | |
| | A. | Introduce and Administer Oath of Office for 2016-2017 Student Trustee | Paul Parnell | | | | | |
| IV. | | OVAL OF MINUTES: Regular Meeting of July 5, 2016, pecial Meeting of July 29, 2016 | | | | | | |
| V. | PUBL | IC COMMENT [see footnote] | | | | | | |
| VI. | REPO | RTS AND PRESENTATIONS | | | | | | |
| | A. | Joint District and Campus Presidents' Reports | Lori Bennett | | | | | |
| | B. | Academic Senate Report | Elizabeth Romero, CCO | | | | | |
| | C. | Classified Senate Report | Dan Hoffman, CCC | | | | | |
| | D. | Clovis Community College Report | Lori Bennett | | | | | |
| | E. | Cradle to Career Partnership | Paul Parnell | | | | | |
| | F. | Alliance of Schools for Cooperative Insurance Program (ASCIP) Risk Management Award | Ed Eng | | | | | |
| | G. | Citizens' Bond Oversight Committee Update and Recommendations | Ed Eng | | | | | |
| | H. | Update on 2016-2017 State Adopted Budget | Ed Eng | | | | | |
| | | | | | | | | |

VII. REPORTS OF BOARD MEMBERS

VIII. FUTURE AGENDA ITEMS

IX. CONSIDERATION OF CONSENT AGENDA

[16-57HR through 16-62HR] [16-87G through 16-100G]

X. GENERAL

A. Consideration to Adopt Resolution Certifying All Proceedings in June 7, 2016, General Obligation Bond Election

[16-39] Ed Eng

XI. ADJOURNMENT

5902, 8:00 a.m. to 5:00 p.m., Monday – Friday.

Any person with a disability may request this agenda be made available in an appropriate alternative format. A person with a disability who requires a modification or accommodation in order to participate in the public meeting must address a request as soon as possible before the meeting to the Chancellor's Office, 1525 E. Weldon Avenue, Fresno, CA 93704, (559) 244-

Under Board Policy 2350, there is a limit of three minutes per speaker per topic, and thirty minutes is the maximum time allotment for public speakers on any subject, regardless of the number of speakers; these time limits may be extended at the discretion of the Board of Trustees. Individuals wishing to address the Board should fill out a request form and submit it to Interim Vice Chancellor of Human Resources Annette Loria before the beginning of the meeting.

CONSENT AGENDA BOARD OF TRUSTEES MEETING August 2, 2016

HUMAN RESOURCES

| 1. | Employment, Change of Status, Resignation, Retirement, Academic Personnel | [16-57HR] |
|-------|--|-----------|
| 2. | Employment, Promotion, Change of Status, Transfer, Leave of Absence, Resignation, Retirement, Classified Personnel | [16-58HR] |
| 3. | Consideration to Approve Extension of Six-Month Limited Term Position of Executive Assistant to the Chancellor, District Office | [16-59HR] |
| 4. | Consideration to Approve New Position of Custodian, Clovis Community College | [16-60HR] |
| 5. | Consideration to Appoint Dean of Student Services, Clovis Community College | [16-61HR] |
| 6. | Consideration to Appoint Dean of Instruction, Science, Technology, Engineering, and Mathematics (STEM) and Technology Services, Clovis Community College | [16-62HR] |
| GENER | AL | |
| 7. | Review of District Warrants and Checks | [16-87G] |
| 8. | Consideration to Approve District Bank Account Signatories, Districtwide | [16-88G] |
| 9. | Consideration to Approve Spring 2017 Schedule of Instructional Materials Fees, Fresno City College, Reedley College and Clovis Community College | [16-89G] |
| 10. | Consideration to Approve Grant Agreements | [16-90G] |
| 11. | Consideration to Approve Instructional Service Agreements | [16-91G] |
| 12. | Consideration to Authorize Auction of Surplus Property, Reedley College | [16-92G] |
| 13. | Consideration to Authorize Agreement for Bond Financial Advisor Services, Districtwide | [16-93G] |

| 14. | Consideration to Authorize Agreements for Bond Underwriting Services, Districtwide | [16-94G] |
|-----|---|-----------|
| 15. | Consideration to Authorize College Futures Foundation Data Sharing Memorandum of Understanding with UC Merced; CSU Fresno, and Fresno Unified School District | [16-95G] |
| 16. | Consideration to Accept Construction Project, Language Arts Seating Area, Fresno City College | [16-96G] |
| 17. | Consideration to Accept Construction Project, OAB Auditorium Door Hardware, Fresno City College | [16-97G] |
| 18. | Consideration to Accept Proposed Revised BP 1200, "District Mission, Vision and Core Values" | [16-98G] |
| 19. | Consideration to Authorize Joint Exercise of Powers Agreement with Kings Canyon Unified School District for the Reedley College Middle High School | [16-99G] |
| 20. | Update to Consideration to Authorize Agreement For Architectural and Engineering Professional Services, Center for Advanced Manufacturing Addition, Madera Community College Center | [16-100G] |

(Unapproved) MINUTES OF REGULAR MEETING OF STATE CENTER COMMUNITY COLLEGE DISTRICT BOARD OF TRUSTEES July 5, 2016

Call to Order

A regular meeting of the State Center Community College District Board of Trustees was called to order by Board President Richard Caglia at 4:30 p.m. on July 5, 2016, in the District Office Board Room, 1525 W. Weldon Avenue, Fresno, California.

Trustees Present

Richard Caglia, President
John Leal, Vice President
Robert "Bobby" Kahn Jr, Secretary
Miguel Arias
Ronald Nishinaka
Patrick Patterson
Eric Payne

Also present were:

Paul Parnell, Chancellor, SCCCD

Ed Eng, Vice Chancellor of Finance and Administration, SCCCD Barbara Hioco, Interim Vice Chancellor of Educational Services and Institutional Effectiveness, SCCCD

Cheryl Sullivan, Interim President, Fresno City College

Sandra Caldwell, President, Reedley College

Deborah Ikeda, President, Clovis Community College

Christine Miktarian, Associate Vice Chancellor of Business and Operations, SCCCD

Pedro Avila, Associate Vice Chancellor of Enrollment Management, Admin and Records, and Information Systems, SCCCD

Gregory Taylor, General Counsel, SCCCD

Lucy Ruiz, Executive Director, Public and Legislative Relations, SCCCD

Samerah Campbell, Director of Human Resources, SCCCD
Barbara Martin, Interim Executive Assistant to the Chancellor,
SCCCD

Introduction of Guests

New Interim Vice Chancellor of Human Resources Annette Loria and new Interim Chief of Police Dave Paris were introduced and welcomed. Congratulations were extended to Clovis Community College President Deborah Ikeda on her retirement.

Approval of Minutes

The minutes of the regular meeting of June 14, 2016, and special meeting of June 23, 2016, were presented for approval. A motion was made by Trustee Leal and seconded by Trustee Nishinaka to approve the minutes, as presented. The motion passed as follows:

Ayes 4 Noes 0 Absent 0

Abstain 2 Arias, Caglia

Public Comment

Tate Hill, Central Valley Business Diversity Partnership/President Fresno Metro Black Chamber of Commerce – Mr. Hill spoke to items 16-36 and 16-82G. He stated that he believes the district needs a more robust procurement/supplier policy. He has concerns about bond RFP processes. He has concerns about how the members of the Citizens' Bond Oversight Committee are selected.

Tim Wilson – Mr. Wilson lives near Fresno City College. He spoke to items 16-81G, 16-82G and 16-36. He expressed concerns regarding the RFPs relating to 16-81G and 16-82G. Regarding 16-36, Bond Oversight Committee, he is perplexed by the committee's function. He thinks it's odd to wait until projects are done before they go before the committee. He thinks it is more prudent to take them before the committee in the beginning. He is also concerned about how the committee will be established in relation to the committee for Measure E.

Robert Skowronski – Mr. Skowronski passed out copies of *The Fresno Bee* article of June 16, 2016, to the board. He wanted to state that he is not in any way connected to anyone related to the article. He stated his concern about the incident described in the article. He offered some suggestions for remedying the situation. President Caglia invited him to submit his suggestions and comments in writing.

Cody Sedano – Mr. Sedano stated that ASG is not in session so he is not representing anyone at this time. He has met with some community leaders and they discussed how his generation does not participate in voting, etc., as much as they should. This group will be meeting again and reaching out to leaders in Community Colleges, UCs, CSUs and private schools in the

Public Comment (continued)

Central Valley. They will be meeting, coming to a general consensus of political topics, and letting representatives at local and state levels know where their generation stands on these issues. They will call it the Millennial Convention.

Morrie Pivovaroff, brother of Helen Shubin – Mr. Pivovaroff spoke to the closed session item that he said involved his sister. He said she had worked at Madera Community College Center and everything was ok. She transferred to Fresno City College as the only white blond female in her area. She says she has been harassed and he gave examples of instances. She has now been recommended for a suspension. He asked the board for their help in this situation.

Raul Perez, CSEA – Mr. Perez introduced himself as labor relations representative. He spoke to the situation regarding Helen Shubin. He stated that they have worked very hard to work with the district to resolve the issue and their proposal was rejected. He said the employee does not need suspension, but does need guidance and leadership.

Morris Pivovaroff, father of Helen Shubin and Morrie Pivovaroff – He said when he got notice of what was going on and read the letter from Dr. Azari, he wrote back to her and she did not respond. He thinks this should be resolved quickly.

Joint District and Campus Presidents' Reports Sandra Caldwell gave campus reports for Reedley College, Fresno City College and Clovis Community College for the months of June and July. Among those things reported were that previously she had announced that Reedley College had received \$1.5M for the Basic Skills and Student Transformations Grant. Fresno and Clovis received late notification that they also received \$1.5M each, for a total of \$4.5M for the district as a whole. She also reported that all colleges will have opening day on August 11, 2106.

2016 California Community Colleges Student Success Scorecard Barbara Hioco presented information regarding the 2016 Student Success Scorecard data, as released from the State Chancellor's Office.

(Unapproved) Minutes, Board of Trustees, July 5, 2016 - Page 4

Reports of Board Members

Trustee Patterson reported that he had sent emails to the chancellor on June 15, 17, 20, 21 and 27 regarding several concerns he has.

Trustees Arias and Payne welcomed everyone back and wished everyone a happy Fourth of July.

Trustee Nishinaka reported on several events in which he participated during the last month, including a highlight of the farm lab tour at Reedley College.

Trustee Kahn acknowledged CCC President Ikeda and her upcoming retirement and thanked her for all her work.

Trustee Leal reported on several events in which he participated during the last month. He also thanked President Ikeda.

Trustee Caglia welcomed everyone back and wished everyone a happy Fourth of July.

Future Agenda Items

Items trustees asked to be on future agendas are:

- Policy items actually be put on the agenda
- Previously requested items to be acknowledged and put on the agenda
- Budget development process
- Recent ACCJC visits

President Caglia asked Trustee Patterson to submit further future agenda items in writing.

At 6:30 p.m. President Caglia called for a recess.

President Caglia called the meeting back to order at 6:39 p.m.

Consideration of Consent Agenda Action

Trustee Arias asked to pull the following items from the consent agenda: 16-52HR, 16-79G, 16-81G, 16-82G, 16-85G

It was moved by Trustee Arias and seconded by Trustee Nishinaka that the Board of Trustees approve consent agenda items 16-51HR and 16-53HR through 16-56HR, 16-80G, 16-83G, 16-84G and 16-86G, as presented. The motion passed without dissent.

(Unapproved) Minutes, Board of Trustees, July 5, 2016 – Page 5

Consideration of Consent Agenda Action (continued) After discussion it was moved by Trustee Arias and seconded by Trustee Nishinaka that the Board of Trustees approve item 16-52HR as presented. The motion passed without dissent.

After discussion it was moved by Trustee Arias and seconded by Trustee Leal that the Board of Trustees approve item 16-79G as presented. The motion passed without dissent.

After discussion it was moved by Trustee Arias and seconded by Trustee Caglia that the Board of Trustees table item 16-81G. The motion passed as follows:

Ayes 5

Noes 1 Kahn Absent 1 Payne

After discussion it was moved by Trustee Arias and seconded by Trustee Caglia that the Board of Trustees table item 16-82G. The motion passed as follows:

Ayes 5

Noes 1 Kahn Absent 1 Payne

After discussion it was moved by Trustee Arias and seconded by Trustee Payne that the Board of Trustees table item 16-85G. Trustee Arias withdrew his motion for Trustee Patterson to make a comment. After the comment it was again moved by Trustee Arias and seconded by Trustee Payne that the Board of Trustees table item 16-85G. The motion passed as follows:

Ayes 4

Noes 3 Kahn, Nishinaka, Caglia

Absent 0

Employment,
Resignation,
Academic Personnel
[16-51HR]
Action

Approve the academic personnel recommendations, items A through B, as presented.

(Unapproved) Minutes, Board of Trustees, July 5, 2016 - Page 6

Employment,
Promotion, Change of
Status, Transfer,
Leave of Absence,
Resignation,
Retirement, Classified
Personnel
[16-52HR]
Action

Approve the classified personnel recommendations, items A through I, as presented

Consideration to
Approve New
Permanent Part-Time
Position of
Instructional
Technician,
Manufacturing,
Madera Community
College Center
[16-53HR]
Action

Approve a new permanent part-time position of Instructional Technician, Manufacturing, Madera Community College Center

Consideration to
Approve Extension of
Six-Month Limited
Term Administrative
Aide Position,
Educational Services
and Institutional
Effectiveness, District
Office
[16-54HR]
Action

Approve the extension of the six-month limited term Administrative Aide, Educational Services and Institutional Effectiveness position, District Office

Consideration to
Approve New
Position of Student
Personnel Services
Assistant, Fresno City
College
[16-55HR]

Action

Approve the new position of Student Personnel Services Assistant, Fresno City College

Consideration to
Approve New
Position of Financial
Aid Manager, Fresno
City College
[16-56HR]
Action

Approve the new position of Financial Aid Manager, Fresno City College

Review of District Warrants and Checks [16-79G] <u>Action</u> Review and approve the warrants register for the following accounts:

| Account: | <u>Amount</u> : | <u>For the</u> |
|-------------------------------|-----------------|-----------------|
| | | <u>Period</u> : |
| District | \$ | 05/24/16 to |
| | 15,719,948.47 | 06/13/16 |
| Fresno City College | 155,837.86 | 05/25/16 to |
| Bookstore | | 06/14/16 |
| Reedley College Bookstore | 83,393.10 | 05/25/16 to |
| | | 06/14/16 |
| Fresno City College Co- | 83,278.56 | 05/24/16 to |
| Curricular | | 06/13/16 |
| Reedley College Co-Curricular | 31,417.91 | 05/23/16 to |
| | | 06/13/16 |
| Clovis Community College | 11,092.09 | 05/24/16 to |
| | | 06/13/16 |
| - | | |
| Total: | \$ | |
| <u>-</u> | 16,084,967.99 | |

Consideration to Approve Grant Agreements [16-80G] Action

- a) Approve the grant agreement recommendations, Items A-L, as presented, and adopt resolutions 2016.16, 2016.17 and 2016.18;
- b) Authorize renewal of the grant agreements with similar terms and conditions; and
- c) Authorize the chancellor or vice chancellor of finance and administration to sign the grant agreements on behalf of the district

(Unapproved) Minutes, Board of Trustees, July 5, 2016 - Page 8

Consideration to
Authorize Agreement
for Bond Financial
Advisor Services,
Districtwide
[16-81G]
Action

- a) Authorize an agreement with KNN Public Finance for Bond Financial Advisor Services as part of the district's local general obligation bond program; and
- b) Authorize the chancellor or vice chancellor of finance and administration to sign an agreement on behalf of the district

After discussion it was moved by Trustee Arias and seconded by Trustee Caglia that the Board of Trustees table item 16-81G. The motion passed as follows:

Ayes 5

Noes 1 Kahn Absent 1 Payne

Consideration to
Authorize
Agreements for bond
Underwriting
Services, Districtwide
[16-82G]
Action

- a) Authorize an agreement with Morgan Stanley & Co., LLC, for Bond Underwriting Services as part of the district's local general obligation bond program;
- Authorize an agreement with Piper Jaffray & Co., for Bond Underwriting Services as part of the district's local general obligation bond program;
- Authorize an agreement with Stifel, Nicolaus & Company for Bond Underwriting Services as part of the district's local general obligation bond program; and
- d) Authorize the chancellor or vice chancellor of finance and administration to sign the agreements on behalf of the district

After discussion it was moved by Trustee Arias and seconded by Trustee Caglia that the Board of Trustees table item 16-82G. The motion passed as follows:

Ayes 5

Noes 1 Kahn Absent 1 Payne

Consideration of Bids, Point of Sale System, Bookstores, Districtwide [16-83G] Action

- a) Award bid proposal to MBS Service Company, Inc., under RFI #1516-29 for the Point of Sale System for Bookstores, Districtwide; and
- b) Authorize the chancellor or vice chancellor of finance and administration to sign an agreement on behalf of the district

Consideration to Authorize Auction of Surplus Property, Fresno City College [16-84G] Action Authorize disposal of surplus property by auction

Consideration to
Authorize Joint
Exercise of Powers
Agreement with
Kings Canyon Unified
School District for the
Reedley College
Middle High School
[16-85G]
Action

- a) Authorize a joint exercise of powers agreement between the district (on behalf of Reedley College) and Kings Canyon Unified School District; and
- b) Authorize the chancellor or vice chancellor of finance and administration to sign the joint exercise of powers agreement on behalf of the district

After discussion it was moved by Trustee Arias and seconded by Trustee Payne that the Board of Trustees table item 16-85G. Trustee Arias withdrew his motion for Trustee Patterson to make a comment. After the comment it was again moved by Trustee Arias and seconded by Trustee Payne that the Board of Trustees table item 16-85G. The motion passed as follows:

Ayes 4

Noes 3 Kahn, Nishinaka, Caglia

Absent 0

Consideration to
Approve District
Representative to
Serve on the State
Center Adult
Education
Consortium
[16-86G]
Action

Approve the vice chancellor of educational services and institutional effectiveness or designee to serve as the official district representative on the State Center Adult Education Consortium Board through June 30, 2017

(Unapproved) Minutes, Board of Trustees, July 5, 2016 - Page 10

Review Bond
Oversight Committee
and Consideration to
Approve Independent
Bond Oversight
Committee Amended
and Restated bylaws
[16-36]
Action

Ed Eng presented information regarding the amended and restated bylaws for the Citizens' Bond Oversight Committee.

The board discussed adding two more community members to the committee, making it four members at large for a total of nine members.

A motion was made by Trustee Leal and seconded by Trustee Arias that the Board of Trustees approve the Independent Citizens' Bond Oversight Committee Amended and Restated Bylaws, as prescribed by Proposition 39; and adopt Resolution 2016.19, amended to change the two at-large members to four.

The motion passed as follows:

Ayes 6 Noes 0

Absent 1 Payne

Public Comment

Tim Wilson, community member – Mr. Wilson stated that he is appalled at the behavior at this meeting. He sees administration that wants their way and board members that are unprepared and want their way. He thinks that the administration is trying to take authority from the board. He is ashamed to say his tax dollars are going to support this kind of lack of concern. He stated it is a poor example of government work.

Closed Session

Board President Caglia stated that in closed session the board would discuss the following:

- A. PUBLIC EMPLOYEE DISCIPLINE/DISMISSAL/RELEASE, Pursuant to Government Code § 54957
 - 1. President, Fresno City College
- B. CONFERENCE WITH LEGAL COUNSEL ANTICIPATED LITIGATION, INITIATION OF LITIGATION, Pursuant to Government Code § 54956.9(c) [one potential case]
- C. CONFERENCE WITH LABOR NEGOTIATOR [Unrepresented Employees: President of Reedley College, President of Clovis Community College, Vice Chancellor of Finance and Administration, Interim Vice Chancellor of Educational Services and Institutional Effectiveness]; Paul Parnell, Pursuant to Government Code § 54957

(Unapproved) Minutes, Board of Trustees, July 5, 2016 – Page 11

Closed Session (continued)

President Caglia called a recess at 8:40 p.m.

Open Session

The board moved into open session at 8:44 p.m.

Consideration to Appoint President, Fresno City College [16-37] Action A motion was made by Trustee Arias and seconded by Trustee Leal that the Board of Trustees appoint Dr. Carole Goldsmith as President, Fresno City College with an annual salary of \$212,000.00.

The motion passed as follows:

Ayes 5 Noes 0

Abstain 1 Patterson Absent 1 Kahn

Consideration to Authorize New Employment Contracts for Unrepresented Employees [16-38] Action A motion was made by Trustee Arias and seconded by Trustee Leal that the Board of Trustees authorize contracts for unrepresented employees: Reedley College president; incoming Clovis Community College president; vice chancellor of finance and administration; interim vice chancellor of educational services and institutional effectiveness; and the current Clovis Community College president until her retirement.

Ayes 6 Noes 0

The motion passed as follows:

Absent 1 Kahn

Adjournment

The meeting was adjourned at 8:47 p.m. by unanimous consent.

Robert "Bobby" Kahn Jr.
Secretary, Board of Trustees
State Center Community College District

:bm

STATE CENTER COMMUNITY COLLEGE DISTRICT 1525 E. Weldon

Fresno, California 93704

| PRESENTED | TO BOARD OF TRUSTEES | DATE: August 2, 2016 |
|-----------|--|----------------------|
| SUBJECT: | Employment, Change of Status, Resignation, Retirement, Academic Personnel | ITEM NO. 16-57HR |
| EXHIBIT: | Academic Personnel Recommendations | |

Recommendation:

It is recommended the Board of Trustees approve the academic personnel recommendations, items A through D, as presented.

ACADEMIC PERSONNEL RECOMMENDATIONS

A. Recommendation to <u>employ</u> the following persons:

(First Contract – August 11, 2016 through May 19, 2017)

| Name | Campus | Class & Step | Salary | Position | |
|--|---------------|--------------------|-------------------|---|--|
| Rogers, Edward B. | CTC | I, 6 | \$36,099 | Coordinator, Fire Academy | |
| (One Semester Te | mporary Cor | ntract – August 3 | , 2016 through De | ecember 23, 2016) | |
| Walker, Heather N. | FCC | II, 5 | \$70,457 | Student Success Math Coordinator | |
| (Categorically Fun | nded Contrac | t – August 3, 20 | 16 through June 3 | 0, 2016) | |
| Botelho, Lori M. | FCC | V, 2 | \$70,216 | Counselor, Perkins Funded | |
| (Categorically Fun | nded Contrac | t – August 8, 20 | 16 through May 1 | 9, 2017) | |
| Fief, Gary L. | CTC | 59, 8 | \$118,224 | Director, Police Academy | |
| (Management Cor | ntract – Augu | ıst 9, 2016 throuş | gh June 30, 2017) | | |
| Carrera, Tracy V. | RC | V, 5 | \$80,599 | Art (Painting/Drawing) Instructor | |
| (First Contract – | August 11, | 2016 through M | Iay 19, 2017) | | |
| Gallegos, Phillip | FCC | V, 4 | \$77,810 | Theatre Arts Scenic/Lighting Design Instructor | |
| (One Year Temporary Contract – August 11, 2016 through May 19, 2017) | | | | | |
| Ramirez, Orlando J. | CCC | V, 6 | \$84,172 | Physical Education Instructor/ Head Women's Soccer Coach | |
| | | | | | |

A. Recommendation to <u>employ</u> the following persons (**continued**):

| Name | Campus | Class & Step | Salary | Position | | |
|--|--------|--------------|----------|---|--|--|
| Square, Crystal L. | CCC | II, 1 | \$57,745 | Child Development Instructor | | |
| (One Year Temporary Contract – August 11, 2016 through May 19, 2017) | | | | | | |
| Stuntz, Tracy E. | CCC | III, 6 | \$74,918 | Activity Coordinator/ Instructional Designer | | |
| (Categorically Funded Contract – August 11, 2016 through May 19, 2017) | | | | | | |
| Stricker, Michelle K. | RC | 62, 5 | \$51,945 | Dean of Students | | |

(Interim Management Contract – August 15, 2016 – December 31, 2016)

B. Recommendation to <u>change the contractual duty days</u> effective August 3, 2017 for the following persons:

| Name | Campus | From | То | Position |
|-------------------------------|--------|------|-----|------------------------------|
| Pfeiffer-Turpen, Sallie D. | CCC | 182 | 177 | Child Development Instructor |
| Romero, Elizabeth E. | CCC | 190 | 177 | Child Development Instructor |

C. Recommendation to accept <u>resignation</u> from the following person:

| Name | Campus | Effective Date | Position |
|------------------------|--------|-----------------|------------------|
| Pipkins, Jermain C. | RC | August 12, 2016 | Dean of Students |

D. Recommendation to accept <u>resignation</u> for the purpose of <u>retirement</u> from the following person:

| Name | Campus | Effective Date | Position |
|-------------------|--------|----------------|---------------------------|
| Cheney, Judith A. | FCC | May 21, 2016 | Dental Hygiene Instructor |

STATE CENTER COMMUNITY COLLEGE DISTRICT 1525 E. Weldon

Fresno, California 93704

| PRESENTE | O TO BOARD OF TRUSTEES | DATE: Au | DATE: <u>August 2, 2016</u> | | |
|----------|--|----------|-----------------------------|--|--|
| SUBJECT: | Employment, Promotion, Change of Status, Transfer, Leave of Absence, Resignation, Retirement, Classified Personnel | ITEM NO. | 16-58HR | | |
| EXHIBIT: | Classified Personnel Recommendations | | | | |

Recommendation:

It is recommended the Board of Trustees approve the classified personnel recommendations, items A through J, as presented.

CLASSIFIED PERSONNEL RECOMMENDATIONS

A. Recommendation to <u>employ</u> the following persons as <u>probationary</u>:

| Name | Location | Classification | Range/Step/Salary | Date |
|-------------------------|----------|---|------------------------|------------|
| Kamada, Crystal | RC | Food Service Worker I (PPT) Position No. 3178 | 33-A \$13.14//hr. | 06/27/2016 |
| Wilkinson, Cassandra | CTC | Administrative Secretary I Position No. 2431 | 48-A \$3,299.92/mo. | 06/30/2016 |
| Alvarez, Ricardo | MCCC | Micro-Computer Specialist Position No. 4057 | 60-A \$4,417.92/mo. | 07/01/2016 |
| Avila, Moses | FCC | Audio Visual Technician (PPT) Position No. 8506 | 32-A \$12.84/hr. | 07/05/2016 |
| Gordillo, Andrew | DO | Benefits Assistant Position No. 1171 | 48-A \$3,299.92/mo. | 07/05/2016 |
| Jones, Clinton | FCC | Laboratory Simulation Technician Position No. 8548 | 50-A \$3,464.00/mo. | 07/05/2016 |
| Gomez, Aaron | DO | Help Desk Technician Position No. 1124 | 63-A \$4,752.08/mo. | 07/13/2016 |
| Kay, Chanvuthong | FCC | Library/Learning Resource Assistant I Position No. 2095 | 38-A \$2,578.75/mo. | 07/13/2016 |

B. Recommendation to <u>re-employ</u> the following person as a permanent employee from the <u>39</u> month rehire list:

| Name | Location | Classification | Range/Step/Salary | Date |
|--------------------------|----------|--------------------------------------|------------------------|------------|
| Estes, | CCC | Custodian | 41-E | 06/27/2016 |
| Steven | | Position No. 5019 | \$3,729.17/mo. | |
| Bosworth, Christopher | DO | Police Sergeant Position No. 1093 | 67-D \$6,776.83/mo. | 07/01/2016 |

C. Recommendation to <u>employ</u> the following persons as <u>provisional</u> – filling vacant position of permanent full-time or permanent part-time pending recruitment/selection, or replacing regular employee on leave:

| Name | Location | Classification | Range/Step/Salary | Date |
|-------------------------|----------|--|---------------------|----------------------------------|
| Rata, Eric | DO | Student Services Specialist Position No. 1193 | 52-C \$24.86/hr. | 04/20/2016 |
| Falcon, George | RC | Custodian Position No. 3061 | 41-A \$15.99/hr. | 06/24/2016 |
| Hernandez, Abel | CTC | Custodian Position No. 2434 | 41-E \$19.96/hr. | 06/27/2016 |
| Sanchez, Miguel | FCC | Custodian Position No. 2178 | 41-A \$15.99/hr. | 06/28/2016 |
| Del Rosario, Kristen | FCC | Sign Language Interpreter IV Position No. 8086 | 53-A \$21.47/hr. | 07/01/2016 |
| Flores, Melissa | FCC | Office Assistant III Position No. 8502 | 48-A \$19.04/hr. | 07/01/2016 |
| Greiner, Kellie | FCC | Sign Language Interpreter I Position No. 8099 | 41-A \$15.99/hr. | 07/01/2016 |
| Tamez, Kimberly | FCC | Sign Language Interpreter II Positon No. 8079 | 45-A \$17.67/hr. | 07/01/2016 |
| Correa, Jonathan | FCC | Custodian Position No. 2182 | 41-A \$15.99/hr. | 07/05/2016 |
| Torrez, Andrea | FCC | Administrative Aide Position No. 2043 | 53-B \$23.13/hr. | 07/05/2016 thru 07/15/2016 |
| Zuniga, Stacy | DO | Human Resources Analyst Position No. 1197 | 64-A \$28.10/hr. | 07/05/2016 |
| Farrell, Leslie | FCC | Student Personnel Services Assistant Position No. 8139 | 54-A \$23.15/hr. | 07/06/2016 |

C. Recommendation to <u>employ</u> the following persons as <u>provisional</u> – filling vacant position of permanent full-time or permanent part-time pending recruitment/selection, or replacing regular employee on leave (cont'd):

| Name | Location | Classification | Range/Step/Salary | Date |
|------------|----------|-----------------------------|-------------------|------------|
| Johnson, | FCC | Financial Aid Manager | 34-3 (Mgmt.) | 07/06/2016 |
| Mikki | | Position No. 8140 | \$6,063.50/mo. | |
| Moss, | FCC | Sign Language Interpreter I | 41-A | 07/11/2016 |
| Deidra | | Position No. 8101 | \$15.99/hr. | |
| Pendleton, | CCC | Office Assistant III | 48-A | 07/11/2016 |
| Campbell | | Position No. 5005 | \$19.04/hr. | |
| Alaniz, | FCC | Administrative Aide | 53-A | 07/18/2016 |
| Stephanie | | Position No. 2044 | \$22.04/hr. | |
| Jimenez, | MCCC | Library/Learning Resource | 38-A | 07/25/2016 |
| Jeannette | | Assistant I (PPT) | \$14.88/hr. | |
| | | Position No. 4019 | | |

D. Recommendation to <u>employ</u> the following persons as <u>limited term</u> (Ed Code 88105):

| Name | Location | Classification | Range/Step/Salary | Date |
|---------|----------|---------------------|-------------------|------------|
| Adams, | DO | Administrative Aide | 53-A | 07/05/2016 |
| Allyson | | Position No. 9030 | \$21.47/hr. | |

E. Recommendation to approve the <u>promotion</u> of the following <u>regular</u> employees:

| Name | Location | Classification | Range/Step/Salary | Date |
|------------------|----------|---|---|------------|
| Her, | FCC | Bookstore Sales Clerk I | 37-A | 06/30/2016 |
| Virginia | | (Seasonal) | \$14.53/hr. to | |
| | | Position No. 8004 to | 38-B | |
| | | Accounting Clerk I | \$2,712.17/mo. | |
| | | Position No. 2082 | | |
| Nichols, Mark | FCC | Micro-Computer Resource Specialist Position No. 2334 to Micro-Computer Resource Technician Position No. 2280 | 60-E \$5,708.42/mo. to 63-E \$6,134.08/mo. | 07/05/2016 |

E. Recommendation to approve the <u>promotion</u> of the following <u>regular</u> employees (cont'd):

| Name | Location | Classification | Range/Step/Salary | Date |
|---------------------|----------|--|---|------------|
| Salinas, | CCC | Lead Custodian | 46-E | 07/12/2016 |
| Sergio | | Position No. 5038 to | \$4,103.83/mo. to | |
| | | Custodial Manager | 30-1 (Mgmt.) | |
| | | Position No. 5096 | \$5,223.00/mo. | |
| Shimer, Carolina | CCC | Assessment Technician Position No. 5089 to | 57-A \$4,207.92/mo. to | 07/13/2016 |
| | FCC | Assessment Coordinator Position No. 2243 | 66-A \$5,241.83/mo. | |
| Ferry, Melissa | DO | Human Resources Technician – Confidential Position No. 1040 to Secretary to the Associate Vice Chancellor Position No. 1190 | 51-C \$4,195.00/mo. to 57-C \$4,524.67/mo. | 08/01/2016 |

F. Recommendation to approve the <u>change of status</u> of the following <u>regular</u> employees:

| Name | Location | Classification | Range/Step/Salary | Date | | | |
|--|----------------------------------|--------------------------------|-------------------|------------|--|--|--|
| Campbell, | DO | Director of Human Resources | 57-3 (Mgmt.) | 06/20/2016 | | | |
| Samerah | | Position No. 1050 to | \$9,029.58/mo. to | thru | | | |
| | | Vice Chancellor of Human | Z (Exec. Mgmt.) | 07/05/2016 | | | |
| | | Resources | \$14,106.42/mo. | | | | |
| | | Position No. 1505 | | | | | |
| (Working out of | class per P | ersonnel Commission Rule 3-15) | | | | | |
| | 700 | | | 0=10412044 | | | |
| Arenas, | FCC | Administrative Assistant | 55-A | 07/01/2016 | | | |
| Joanna | | Position No. 2107 to | \$3,910.00/mo. to | | | | |
| | | Department Secretary | 44-A | | | | |
| | | Position No. 2035 | \$2,987.00/mo. | | | | |
| (Return to regul | ar assignme | ent) | | | | | |
| Ayello, | DO | Sergeant of Police | 67-C | 07/01/2016 | | | |
| Shannon | ВО | Position No. 1087 to | \$5,770.58/mo. to | 07/01/2010 | | | |
| Shannon | | Police Lieutenant | 37-3 (Mgmt.) | | | | |
| | | | ` U / | | | | |
| (Wantsing asst - f | Position No. 1087 \$6,080.67/mo. | | | | | | |
| (Working out of class per Article 33, Section 8 of the POA contract) | | | | | | | |

F. Recommendation to approve the <u>change of status</u> of the following <u>regular</u> employees (cont'd):

| Name | Location | Classification | Range/Step/Salary | Date |
|--|----------------------|---|---|------------|
| Her, Teng (Working out o | CCC f class per A | Network Coordinator Position No. 5073 to Director of Technology Position No. 5073 Article 33, Section 8 of the CSEA | 74-E \$7,555.00/mo. to 74-E (+15%) \$8,688.25/mo. | 07/01/2016 |
| (Working out o | r class per 7 | article 33, Section 6 of the CSL11 | contracty | |
| Nichols, Mark | FCC | Micro-Computer Resource Technician Position No. 2280 to Micro-Computer Resource Specialist Position No. 2334 | 63-E \$6,134.08/mo. to 60-E \$5,708.42/mo. | 07/04/2016 |
| (Return to regul | lar assignme | ent) | | |
| Soto, Blanca | DO | Office Assistant III Position No. 1171 to Office Assistant II Position No. 1168 | 48-A \$3,299.92/mo. to 41-D \$3,210.00/mo. | 07/05/2016 |
| (Return to regu | lar assignme | ent) | . , | |
| Gough, Christine (Voluntary Den | FCC | Sign Language Interpreter Coordinator Position No. 8503 to Sign Language Interpreter IV Position No. 8096 ersonnel Commission Rule 11-13 | 66-E \$6,373.50/mo. to 53-E \$26.76/hr. | 07/09/2016 |
| - | _ | | | 07/11/0016 |
| Hardin, Kenneth | DO FCC | Police Officer Position No. 1159 to Office Assistant III Position No. 2474 | 57-E \$4,989.58/mo. to 48-E \$4,008.33/mo. | 07/11/2016 |
| (Placed in vaca | nt position a | as a result of the interactive proces | ŕ | |
| Salinas, Sergio (Return to regui | CCC | Custodial Manager Position No. 5096 to Lead Custodian Position No. 5038 ent) | 30-1 (Mgmt.) \$5,296.92/mo. to 46-E \$4,103.83/mo. | 07/11/2016 |
| ` | 6 | , | | |

F. Recommendation to approve the <u>change of status</u> of the following <u>regular</u> employees (cont'd):

| Name | Location | Classification | Range/Step/Salary | Date |
|----------|----------|----------------------|--------------------|------------|
| Griffin, | CCC | Dean of Students | 62-7 (Mgmt.) | 08/01/2016 |
| Doris | | Position No. 5525 to | \$11,793.92/mo. to | |
| | | Admissions & Records | 34-8 (Mgmt.) | |
| | | Manager | \$6,983.42/mo. | |
| | | Position No. 5095 | | |
| | | | | |

(Voluntary Demotion per Personnel Commission Rule 11-13)

G. Recommendation to approve the <u>transfer</u> of the following employees (regular):

| Name | Location | Classification | Range/Step/Salary | Date |
|------------------|---------------|---------------------------------|-------------------|------------|
| Rata, | FCC | Office Assistant III | 48-E | 04/20/2016 |
| Eric | | Position No. 2158 to | \$4,309.00/mo. to | |
| | DO | Office Assistant III | 48-E | |
| | | Position No. 1209 | \$4,309.00/mo. | |
| (Transfer of Wo | ork Location | n per MOU with CSEA) | | |
| Cardoza, | FCC | Office Assistant III | 48-E | 07/01/2016 |
| Deborah | | Position No. 8502 to | \$4,008.33/mo. to | |
| | DO | Office Assistant III | 48-E | |
| | | Position No. 1156 | \$4,008.33/mo. | |
| (Lateral Transfe | er per Person | nnel Commission Rule 11-2) | | |
| Armenta, | FCC | Administrative Aide | 53-E | 07/05/2016 |
| Monica | | Position No. 2043 to | \$4,524.67/mo. to | |
| | MCCC | Administrative Aide | 53-E | |
| | | Position No. 4058 | \$4,524.67/mo. | |
| (Lateral Transfe | er per Person | nnel Commission Rule 11-2) | | |
| Suvanto, | CCC | Office Assistant III | 48-D | 07/11/2016 |
| Marci | | Position No. 5005 to | \$3,817.50/mo. to | |
| | DO | Office Assistant III (PPT) | 48-D | |
| | | Position No. 1186 | \$22.02/hr. | |
| (Lateral Transfe | er per Person | nnel Commission Rule 11-2) | | |
| Armenta, | MCCC | Administrative Aide | 53-E | 07/15/2016 |
| Monica | | Position No. 4058 to | \$4,524.67/mo. to | |
| | FCC | Administrative Aide | 53-E | |
| | | Position No. 2043 | \$4,524.67/mo. | |
| (Voluntary Retu | arn to Regul | ar Position per Personnel Commi | ission Rule 7-23) | |

H. Recommendation to accept the <u>leave of absence</u> of the following employees (regular):

| Name | Location | Classification | Date |
|----------------|--------------|---|------------|
| Sullivan, | FCC | Vice President of | 05/23/2016 |
| Cheryl | | Administrative Services | thru |
| | | Position No. 2053 | 07/29/2016 |
| (Leaves of Abs | sence Withou | at Pay per Personnel Commission Rule 15-30) | |
| | | | |
| Hardin, | DO | Police Officer | 07/01/2016 |
| Kenneth | | Position No. 1159 | thru |
| | | | 07/10/2016 |
| (Unpaid Healtl | h Leave of A | bsence per Article 14 of the POA contract) | |

I. Recommendation to accept the <u>resignation</u> of the following <u>regular</u> employees:

| Name | Location | Classification | Date |
|--------------------|----------|---|------------|
| Fayyaz, | FCC | Registration Assistant | 06/22/2016 |
| Kiran | | (Seasonal) | |
| | | Position No. 8058 | |
| Lucatero, | FCC | Administrative Aide | 07/15/2016 |
| Salvador, Jr. | | Position No. 2044 | |
| Shults, Megan | FCC | Financial Aid Assistant I Position No. 2190 | 07/20/2016 |
| Rapue, Danielle | RC | Library Services Assistant Position No. 3027 | 07/21/2016 |

J. Recommendation to accept the <u>retirement</u> of the following <u>regular</u> employees:

| Name | Location | Classification | Date |
|-----------------------|----------|---|------------|
| Nelson, Philip | DO | Senior Systems and Network Administrator | 07/29/2016 |
| 1 mmp | | Position No. 1056 | |
| Bennett, Judith | FCC | College Relations Specialist Position No. 2061 | 08/12/2016 |
| Garcia, Mary Helen | RC | Library/Learning Resource Assistant III Position No. 3029 | 08/31/2016 |

STATE CENTER COMMUNITY COLLEGE DISTRICT 1525 E. Weldon

Fresno, California 93704

PRESENTED TO BOARD OF TRUSTEES DATE: August 2, 2016

SUBJECT: Consideration to Approve Extension of Six-Month ITEM NO. 16-59HR

Limited Term Position of Executive Assistant to

the Chancellor, District Office

EXHIBIT: None

Background:

On January 12, 2016, the Board of Trustees approved a six-month limited term position of executive assistant to the chancellor. This allowed the current provisional employee to remain in the limited term position through the transition to a new chancellor and the recruitment of a regular executive assistant to the chancellor. Administration has determined the need to extend the recruitment of the assistant position. Therefore, administration is requesting extension of the limited term executive assistant to the chancellor.

Recommendation:

In accordance with Board Policy 7230, administration recommends the Board of Trustees approve the extension of the six-month limited term position of Executive Assistant to the Chancellor, District Office.

STATE CENTER COMMUNITY COLLEGE DISTRICT 1525 E. Weldon Fresno, California 93704

PRESENTED TO BOARD OF TRUSTEES

DATE: August 2, 2016

SUBJECT: Consideration to Approve New Position of Custodian, Clovis Community College

EXHIBIT: None

Background:

Clovis Community College (CCC) administration evaluated current staffing needs for the custodial department and is recommending the addition of a new full-time custodian position at CCC. The CCC campus continues to grow and student headcount is up 25% from 2012. More individuals on campus means more work for custodial staff. The custodian position will be paid from general fund monies.

Recommendation:

In accordance with Board Policy 7230, administration recommends the Board of Trustees approve the new position of Custodian, Clovis Community College.

STATE CENTER COMMUNITY COLLEGE DISTRICT 1525 E. Weldon Fresno, California 93704

PRESENTED TO BOARD OF TRUSTEES

DATE: August 2, 2016

SUBJECT: Consideration to Appoint Dean of Student Services, Clovis Community College

EXHIBIT: None

Background:

The position of Dean of Student Services, Clovis Community College, was posted on April 29, 2016, and the district received 35 completed applications.

The search advisory committee was composed of four academic administrators, two classified managers, four faculty members, and two classified staff members. The committee paper screened the applications and invited seven candidates to be interviewed. Following the interviews, two candidates were forwarded to the president for interviews.

Following those interviews, Ms. Kira Tippins is being recommended for the position of Dean of Student Services, Clovis Community College. Ms. Tippins currently serves as the director of financial aid and scholarships at Fresno City College. She has held this position for five years. Prior to coming to FCC she served as the interim director of financial aid for four months and the financial aid coordinator for one year at West Hills Community College. Ms. Tippins received her B.A. degree in Social Science from California State University, Chico, and her M.S. in Psychology from University of Phoenix.

Recommendation:

In accordance with Board Policy 7100, administration recommends the Board of Trustees appoint Kira Tippins as Dean of Student Services, Clovis Community College, with placement on the Management Salary Schedule at Range 62, Step 5 (\$10,649 monthly), effective August 3, 2016.

STATE CENTER COMMUNITY COLLEGE DISTRICT 1525 E. Weldon

Fresno, California 93704

PRESENTED TO BOARD OF TRUSTEES

DATE: August 2, 2016

16-62HR

ITEM NO.

SUBJECT: Consideration to Appoint Dean of Instruction,

Science, Technology, Engineering and

Mathematics (STEM) and Technology Services,

Clovis Community College

EXHIBIT: None

Background:

The position of Dean of Instruction, Science, Technology, Engineering and Mathematics (STEM) and Technology Services, Clovis Community College, was posted on April 15, 2016, and the district received 16 completed applications.

The search advisory committee was composed of five academic administrators, one classified manager, three faculty members, and two classified staff members. The committee paper screened the applications and invited seven candidates to be interviewed. Following the interviews, two candidates were forwarded to the president for interviews.

Following those interviews, Dr. John Forbes is being recommended for the position of Dean of Instruction, Science, Technology, Engineering and Mathematics (STEM) and Technology Services, Clovis Community College. Dr. Forbes is currently serving as the principal at Fresno High School and has held this position for four years. Prior to this position, Dr. Forbes was the Dean of Curriculum and Instruction, Center for Advance Research and Technology (CART), for six years. Before going to CART, Dr. Forbes held the position of vice principal at Fresno High School for one year; analyst, research evaluation and assessment for one year; district technology coordinator for four years; and physics and mathematics teacher for two years at Fresno Unified School District. Dr. Forbes received his B.S. degree in Physics from Taylor University, Upland, Indiana. He received his M.A. in Education Administration and Supervision from California State University, Fresno. Dr. Forbes earned his Ed.D. in Educational Leadership from the University of California, Davis and CSUF.

Recommendation:

In accordance with Board Policy 7100, administration recommends the Board of Trustees appoint Dr. John Forbes as Dean of Instruction, Science, Technology, Engineering and Mathematics (STEM) and Technology Services, Clovis Community College, with placement on

Item No. 16-62HR Page 2

the Management Salary Schedule at Range 62, Step 8 (\$11,578 monthly), effective August 3, 2016.

STATE CENTER COMMUNITY COLLEGE DISTRICT 1525 E. Weldon Fresno, California 93704

| PRESENTED TO BOARD OF TRUSTEES | | DATE: <u>August 2, 2016</u> | |
|--------------------------------|--|-----------------------------|--|
| SUBJECT: | Review of District Warrants and Checks | ITEM NO. 16-87G | |
| EXHIBIT: | None | | |

Recommendation:

In accordance with Board Policy 6300, administration recommends the Board of Trustees review and approve the summary of the warrants register for the following accounts:

| Account: | Amount: | For the Period: |
|-----------------------------------|------------------|----------------------|
| District | \$ 33,659,863.98 | 06/14/16 to 07/11/16 |
| Fresno City College Bookstore | 121,323.75 | 06/15/16 to 07/12/16 |
| Reedley College Bookstore | 150,229.34 | 06/15/16 to 07/12/16 |
| Fresno City College Co-Curricular | 69,510.24 | 06/14/16 to 07/11/16 |
| Reedley College Co-Curricular | 61,027.86 | 06/14/16 to 07/11/16 |
| Clovis Community College | 10,851.11 | 06/14/16 to 07/11/16 |
| Total: | \$ 34,072,806.28 | |

STATE CENTER COMMUNITY COLLEGE DISTRICT 1525 E. Weldon Fresno, California 93704

PRESENTED TO BOARD OF TRUSTEES

DATE: August 2, 2016

SUBJECT: Consideration to Approve District Bank Account Signatories, Districtwide

EXHIBIT: List of District Bank Accounts

Background:

Annually, the district reviews the list of bank accounts used throughout the district. Accounts that have been newly established, closed or requiring a change in the signatories are presented on the enclosed list of district bank accounts.

Recommendation:

In accordance with Board Policy 6100, administration recommends the Board of Trustees approve the list of district bank accounts, as presented, and authorize the positions listed as the approved account signatories.

STATE CENTER COMMUNITY COLLEGE DISTRICT BANK ACCOUNTS

DISTRICT OFFICE - Bank Accounts

Bank of America 5292 North Palm Fresno, CA 93704

| Account Name | Acct Number | Authorized Signatory by Title |
|-------------------------------------|-------------|--------------------------------------|
| Payroll Clearing Account | 371 | Chancellor |
| Traffic Fines Clearing Account | 427 | Vice Chancellor, Human Resources |
| FCC Clearing Account | 553 | Vice Chancellor, Finance & Admin |
| SCCCD North Centers Account | 007 | Director of Finance |
| SCCCD Federal/State/EFT | 018 | |
| SCCCD Electronic Payment Processing | 413 | |

Bank of America Calwa Branch 2611 South Cedar Fresno, CA 93725

Account Name
CTC Clearing Account

...059

Chancellor
Vice Chancellor, Human Resources
Vice Chancellor, Finance & Admin
Director of Finance

Rabobank, N.A. 1003 "I" Street Reedley, CA 93654

| Account Name | Acct Number | Authorized Signatory by Title |
|--------------------------------|-------------|----------------------------------|
| Reedley College Clearing Acct. | 920 | Chancellor |
| Reedley College Food Services | 044 | Vice Chancellor, Human Resources |
| | | Vice Chancellor, Finance & Admin |
| | | Director of Finance |

Central Valley Community Bank 600 Pollasky Ave. Clovis, CA 93612

| Account Name | Acct Number | Authorized Signatory by Title |
|---|-------------|----------------------------------|
| Clovis Community College Clearing Account | 647 | Chancellor |
| | | Vice Chancellor, Human Resources |
| | | Vice Chancellor, Finance & Admin |
| | | Director of Finance |

STATE CENTER COMMUNITY COLLEGE DISTRICT BANK ACCOUNTS

DISTRICT OFFICE - Bank Accounts

Wells Fargo Fashion Fair Office 715 E. Shaw Fresno, CA 93710

Account Name

Revolving Fund

Acct Number ...829 **Authorized Signatory by Title**

Chancellor

Vice Chancellor, Human Resources Vice Chancellor, Finance & Admin Director of Finance

Wells Fargo Fresno Reg. Commercial Banking Office 1206 Van Ness Avenue Fresno, CA 93721

Account Name

Letter of Credit Account

Acct Number ...741 **Authorized Signatory by Title**

Chancellor

Vice Chancellor, Human Resources Vice Chancellor, Finance & Admin Director of Finance

Franklin-Templeton 3344 Quality Drive P.O. Box 2258 Rancho Cordova, CA 95741-2258

Account Name

Franklin US Government Securities Fund

Acct Number

Authorized Signatory by Title

Vice Chancellor, Finance & Admin

Director of Finance

STATE CENTER COMMUNITY COLLEGE DISTRICT BANK ACCOUNTS

FRESNO CITY COLLEGE - Bank Accounts

Bank of America Tower Branch 1264 North Wishon Fresno, CA 93728

| Account Name | Acct Number | Authorized Signatory by Title |
|----------------------------------|-------------|-------------------------------|
| Co-Curricular Activity | 183 | VP of Instruction, FCC |
| Federal Financial Asst. | 185 | VP of Admin Svcs, FCC |
| State Cal Grant Interest Bearing | 356 | Accounting Supervisor, FCC |

Bank of America Tower Branch 1264 North Wishon Fresno, CA 93728

| Account Name | Acct Number | Authorized Signatory by Title |
|----------------------------------|--------------------|--------------------------------------|
| BookstoreChecking | 177 | VP of Instruction, FCC |
| BookstoreNaBanco Visa/Mastercard | 050 | VP of Admin Svcs, FCC |
| | | Bookstore Manager |
| | | Vice Chancellor, Finance & Admin |

Rabobank, N.A. 1003 "I" Street Reedley, CA 93654

| Account Name | Acct Number | Authorized Signatory by Title |
|---|--------------------|--------------------------------------|
| Campus Co-Curricular Activities (Credit Line) | 596 | VP of Instruction, FCC |
| | | VP of Admin Svcs, FCC |
| | | Accounting Supervisor, FCC |
| | <u> </u> | <u> </u> |

STATE CENTER COMMUNITY COLLEGE DISTRICT BANK ACCOUNTS

REEDLEY COLLEGE - Bank Accounts

Rabobank, N.A. 1003 "I" Street Reedley, CA 93654

| Account Name | Acct Number | Authorized Signatory by Title |
|--|-------------|-------------------------------|
| Federal Direct Student Financial Aid | 347 | President, RC |
| State of CA Direct Student Financial Aid | 372 | VP of Admin Svcs, RC |
| Scholarship & Loan | 321 | Accounting Supervisor, RC |
| Co-Curricular | 904 | |
| Associated Student Body | 912 | |

Rabobank, N.A. 1003 "I" Street Reedley, CA 93654

| Account Name | Acct Number | Authorized Signatory by Title |
|----------------------|--------------|----------------------------------|
| Bookstore - Checking | 303 | VP of Admin Svcs, RC |
| | | VP of Admin Svcs, FCC |
| | | Bookstore Manager |
| | | Vice Chancellor, Finance & Admin |
| | - | |

Bank of America P.O. Box 30746 Los Angeles, CA

| Account Name | Acct Number | Authorized Signatory by Title |
|--------------------------------------|-------------|----------------------------------|
| Bookstore - Checking (North Centers) | 311 | VP of Admin Svcs, RC |
| | | VP of Admin Svcs, FCC |
| | | Bookstore Manager |
| | | Vice Chancellor, Finance & Admin |

STATE CENTER COMMUNITY COLLEGE DISTRICT BANK ACCOUNTS

CLOVIS COMMUNITY COLLEGE - Bank Accounts

Central Valley Community Bank 600 Pollasky Ave. Clovis, CA 93612

| Acct Number | Authorized Signatory by Title |
|-------------|-------------------------------------|
| 558 | President, CCC |
| 612 | VP of Admin Svcs, CCC |
| 469 | VP of Instruction/Student Svcs, CCC |
| | 558 612 |

STATE CENTER COMMUNITY COLLEGE DISTRICT 1525 E. Weldon

Fresno, California 93704

PRESENTED TO BOARD OF TRUSTEES

DATE: <u>August</u> 2, 2016

16-89G

ITEM NO.

SUBJECT: Consideration to Approve Spring 2017

> Schedule of Instructional Materials Fees, Fresno City College, Reedley College,

and Clovis Community College

EXHIBIT: Schedule of Instructional Materials Fees

Background:

Title 5 of the California Code of Regulations allows districts to charge instructional materials fees for instructional materials of continuing value to students outside of the classroom setting, including, but not limited to, textbooks, tools, equipment, clothing, and those instructional materials necessary for a student's vocational training and employment.

Many of the non-credit courses and various credit courses provide programs appropriate for assessment of an instructional materials fee. These programs, which include automotive, computer aided design and drafting (CADD), criminal justice, and welding projects, require projects as part of their education experience. Because these instructional materials are of continuing value to students and, in most cases, are retained by students, it is appropriate to charge an instructional materials fee. It should be noted the fee cannot exceed the actual cost of the instructional materials provided and cannot be a prerequisite to taking the available class.

In order to provide courses of this nature, the district must rely on students paying the expenses for the value of the personal items; therefore, it is necessary for the Board of Trustees to adopt an instructional materials fee schedule for assessment of the appropriate fee.

Recommendation:

In accordance with Board Policy 6100, administration recommends the Board of Trustees approve the Spring 2017 Schedule of Instructional Materials Fees for Fresno City College, Reedley College, and Clovis Community College.



| Course ID | Title | Amount |
|-------------|---|----------|
| ACRT 151 | BASIC ACR (Auto Collision Repair Technology) | \$52 |
| ACRT 151A | BASIC ACR (Auto Collision Repair Technology) | \$52 |
| AJ 204 | INSTRUCTOR TRAINING | \$12 |
| AJ 211 | EXPANDABLE STRAIGHT BATON INSTRUCTOR | \$11 |
| AJ 217 | BACKGROUND INVESTIGATION | \$30 |
| AJ 219 | REQUALIFICATION-BASIC COURSE | \$93 |
| AJ 220 | RADAR OPERATOR | \$10 |
| AJ 222 | ADVANCED OFFICER TOPICS #2 (Internal Affairs) | \$13 |
| AJ 223 | ADVANCED OFFICER TOPICS #2 (Tac Com) | \$15 |
| AJ 224 | ADVANCED OFFICER TOPICS #2 (I & I) | \$14 |
| AJ 269A | ADVANCED OFFICER TOPICS #2 (Leadership) | \$8 |
| AJ 270A | BASIC POLICE ACADEMY - PART 1 | \$15 |
| AJ 276 POST | BASIC SUPERVISORS | \$72 |
| AJ 276 STC | BASIC SUPERVISORS | \$35 |
| AJ 285 | PROBATION CORE COURSE | \$35 |
| AJ 286 | JUVENILE CORRECTIONAL OFFICER CORE | \$30 |
| AJ 290 | FIREARMS INSTRUCTORS COURSE | \$18 |
| AJ 291 | FIELD TRAINING OFFICER | \$30 |
| AJ 293 | DRUG INFLUENCE - H&S 11550 | \$40 |
| AJ 295 | TRAFFIC COLLISION INVESTIGATION | \$43 |
| ART 11 | BEGINNING SCULPTURE | \$20-77 |
| ART 21 | INTERMEDIATE SCULPTURE | \$50-208 |
| ART 31 | ADVANCED SCULPTURE | \$50-201 |
| ATGM 51L | AUTOMOTIVE ENGINE LABORATORY | \$50 |
| ATGM 52 | AUTOMOTIVE ELECTRICAL SYSTEMS | \$50 |
| ATGM 53 | ENGINE PERFORMANCE | \$50 |
| ATGM 54 | SUSPENSION, STEERING, AND WHEEL ALIGNMENT | \$50 |
| ATGM 55 | POWER TRAINS: TRANSMISSIONS/TRANSAXLES, DIFFERENTIALS, AND DRIVEAXLES | \$50 |
| ATGM 56 | AUTOMOTIVE BRAKING SYSTEMS | \$50 |
| ATGM 57 | AUTOMOTIVE HEATING, VENTILATION, AIR CONDITIONING, AND ADVANCED ELECTRONICS | \$50 |
| AUTOT 51L | AUTOMOTIVE ENGINE LABORATORY | \$50 |
| AUTOT 52 | AUTOMOTIVE ELECTRICAL SYSTEMS | \$50 |
| AUTOT 53 | ENGINE PERFORMANCE | \$50 |
| AUTOT 54 | SUSPENSION, STEERING, AND WHEEL ALIGNMENT | \$50 |

| Course ID | Title | Amount |
|-----------|---|--------|
| AUTOT 55 | POWER TRAINS: TRANSMISSIONS/TRANSAXLES, DIFFERENTIALS, AND DRIVEAXLES | |
| AUTOT 56 | AUTOMOTIVE BRAKING SYSTEMS | \$50 |
| AUTOT 57 | AUTOMOTIVE HEATING, VENTILATION, AIR CONDITIONING, AND ADVANCED ELECTRONICS | \$50 |
| CADD 28 | PRODUCT DEVELOPMENT I | \$41 |
| CADD 42 | MECHANICAL DRAWING III | \$39 |
| CAM 10 | CNC MILL PROGRAMMING & OPERATION I | \$56 |
| CAM 20 | CNC MILL PROGRAMMING & OPERATION II | \$49 |
| CAM 26 | LATHE PROGRAMMING AND OPERATION II | \$32 |
| FN 1 | PRINCIPLES OF FOOD PREPARATION | \$30 |
| FN2 | ADVANCED FOOD PREPARATION | \$75 |
| FSM 38 | QUANTITY FOOD PREPARATION | \$60 |
| WELD 2A | INTRODUCTION TO WELDING TECHNOLOGY | \$11 |
| WELD 2B | ADVANCED MULTI-PROCESS WELDING | \$16 |
| WELD 3A | WELDING DESIGN AND FABRICATION | \$11 |
| WELD 3B | ADVANCED WELDING DESIGN AND FABRICATION | \$12 |
| WELD 4A | HEAVY PLATE, STRUCTURAL STEEL WELDING AND CERTIFICATION | \$23 |
| WELD 4B | PIPE, TUBE WELDING AND CERTIFICATION | \$27 |



REEDLEY COLLEGE CLASS MATERIALS FEES SPRING 2017

| Course ID | Title | Amount |
|-----------|---|--------|
| ART 10 | BEGINNING CERAMICS | \$10 |
| ART 20 | INTERMEDIATE CERAMICS | \$10 |
| ART 30 | ILLUSTRATOR | \$10 |
| ART 30A | ILLUSTRATOR: BEGINNING COMPUTER DRAWING & DESIGN | \$10 |
| ART 30B | ILLUSTRATOR: INTERMEDIATE COMPUTER DRAWING & DESIGN | \$10 |
| ART 36A | INTERMEDIATE WHEEL THROWING | \$10 |
| ART 37A | PHOTOSHOP: DIGITAL VISUAL ART | \$10 |
| ART 37B | PHOTOSHOP: INTERMEDIATE DIGITAL VISUAL ART | \$10 |
| EH 37 | BEGINNING FLORAL DESIGN | \$55 |



CLASS MATERIALS FEES SPRING 2017

| Course ID | Title | Amount |
|-----------|---|--------|
| ART 30A | ILLUSTRATOR: BEGINNING COMPUTER DRAWING & DESIGN | \$10 |
| ART 30B | ILLUSTRATOR: INTERMEDIATE COMPUTER DRAWING & DESIGN | \$10 |
| ART 37A | PHOTOSHOP: DIGITAL VISUAL ART | \$10 |
| ART 37B | PHOTOSHOP: INTERMEDIATE DIGITAL VISUAL ART | \$10 |

STATE CENTER COMMUNITY COLLEGE DISTRICT 1525 E. Weldon Fresno, California 93704

PRESENTED TO BOARD OF TRUSTEES

DATE: August 2, 2016

SUBJECT: Consideration to Approve Grant Agreements

ITEM NO. 16-90G

EXHIBIT: Grant Agreement Recommendations

Recommendation:

In accordance with Board Policy 3280, administration recommends the Board of Trustees:

- a) approve the grant agreement recommendations, items A through **F**, as presented;
- b) authorize renewal of the grant agreements with similar terms and conditions; and
- c) authorize the chancellor or vice chancellor of finance and administration to sign the grant agreements on behalf of the district.

GRANT AGREEMENT RECOMMENDATIONS

Recommendation to approve the following grant agreements:

A. Food Safety and Quality Assurance Industry

Agency: College of the Sequoias

Agreement Term: July 1, 2016 – December 31, 2017

District Location: Reedley College Total Funding Amount: \$49,000

Background: Reedley College has received a new agreement from the College of the Sequoias to partner in an Industry Driven Regional Collaborative grant related to food safety. The funding will be used to provide non-credit classes which the participant upon completion will received a food safety certificate, also the funding will provide professional development for faculty in the area of food safety and quality assurance.

B. Food Safety and Quality Assurance Industry

Agency: College of the Sequoias

Agreement Term: July 1, 2016 – December 31, 2017 District Location: Fresno City Training Institute

Total Funding Amount: \$77,870

Background: Fresno City Training Institute has received a new agreement from the College of the Sequoias to partner in an Industry Driven Regional Collaborative grant related to food safety. The funding will be used to provide non-credit classes which the participant upon completion will received a food safety certificate, also the funding will provide professional development for faculty in the area of food safety and quality assurance.

C. <u>Innovation & Effectiveness Grant</u>

Agency: Santa Clarita Community College District Agreement Term: August 15, 2016 – August 15, 2017

District Location: Fresno City College Total Funding Amount: \$150,000

Background: Fresno City College has received a new agreement from Santa Clarita Community College District as acting fiscal agent. This new funding is initiated from the California Community College Chancellor's Office to help advance colleges institutional effectiveness, and in the process significantly reduce the number of accreditation sanctions and audit issues, and most importantly, enhance the system's ability to serve student effectively. Fresno City College will use the funding to establish a data warehouse for institutional set standards, facilitate professional development, develop strategic planning, and analyze procedures and processes to provide more effectiveness.

D. CTE Data Unlocked Initiative

Agency: Rancho Santiago Community College District Agreement Term: June 1, 2016 – December 31, 2017

District Location: Central Regional Consortium, District Office

Total Funding Amount: \$200,000

Background: The Central Regional Consortium has received a new grant sub-agreement from Rancho Santiago Community College District. This new funding will be used in conjunction with and to facilitate the previously approved CTE Enhancement Fund Grant. The funding will provide tools, training, technical assistance, and outcome and labor market data for the Central Regional Consortium colleges.

E. Career Pathways Trust Grant

Agency: Fresno Unified School District

Agreement Term: July 1, 2015 – June 30, 2019

District Location: Fresno City College Total Funding Amount: \$209,351

Background: Fresno City College has received additional funding for an existing Memorandum of Understanding with Fresno Unified School District. The initial agreement for \$8,573.86 was granted to administer the California Careers Pathways Trust Grant. The revised MOU provides an additional funding in the amount of \$200,777.14. The scope of Fresno City College's work has expanded to include more collaboration with the K-12 school district. The expanded award will provide a part-time counselor to work with FUSD students in the health care career pathways. Additional funds are allocated for professional development, curriculum alignment by faculty, communication materials, technology alignment, and instructional supplies.

F. Basic Skills and Student Outcome Transformation Program

Agency: California Community Colleges Chancellor's Office

Agreement Term: July 1, 2016 – June 30, 2019

District Location: Fresno City College

Total Funding: \$1,500,000 (\$500,000 per year)

Background: Fresno City College has been approved for funding of the Community College Basic Skills and Student Outcome Transformation Program. The funding will be used to improve the progression rate of basic skills students from remedial education to college level instruction. In addition, Fresno City College will be able to redesign the basic skills sequence in math, reading and writing as well as implementation of multiple measures for placement. The college will participate in the California Acceleration Project and other professional learning opportunities in order to implement innovative practices to increase student completion.

STATE CENTER COMMUNITY COLLEGE DISTRICT 1525 E. Weldon

Fresno, California 93704

| PRESENTE | ED TO BOARD OF TRUSTEES | DATE: <u>August 2, 2016</u> |
|----------|---|-----------------------------|
| SUBJECT: | Consideration to Approve Renewal of Instructional Service Agreements | ITEM NO. 16-91G |
| EXHIBIT: | Instructional Service Agreement Recommendations | |

Recommendation:

In accordance with Board Policy 6340, administration recommends the Board of Trustees:

- a) approve the instruction service agreement renewal recommendations, item A, as presented;
- b) authorize renewal of the instructional service agreements with similar terms and conditions; and
- c) authorize the chancellor or vice chancellor of finance and administration to sign the instructional service agreement on behalf of the district.

INSTRUCTIONAL SERVICE AGREEMENT RECOMMENDATIONS

Recommendation to renew the following instructional service agreements:

A. Fresno City College Fire Academy

Agency: California Training Officers Association Agreement Term: September 1, 2016 – June 30, 2018

Total Funding Amount: \$175,000

Background: Funding will provide instructional services for 50,000 student instructional hours or 95.23 FTES. The instruction will be conducted by the Fresno City College Fire

Academy.

STATE CENTER COMMUNITY COLLEGE DISTRICT 1525 E. Weldon Fresno, California 93704

| PRESENTED | TO BOARD OF TRUSTEES | DATE: August 2, 2016 |
|-----------|--|----------------------|
| SUBJECT: | Consideration to Authorize Auction of Surplus Property, Reedley College | ITEM NO. 16-92G |
| EXHIBIT: | List of Surplus Property | |

Background:

The district has accumulated obsolete property that is considered surplus and requires disposal. According to district policy, the administration requests Board authority to dispose of surplus items by auction. As in the past, per the direction of the Board of Trustees, obsolete equipment/propertynot sold will be made available to non-profit agencies in Fresno County.

Recommendation:

In accordance with Board Policy 6550, administration recommends the Board of Trustees authorize disposal of surplus property by auction.

Reedley College

2016 Surplus Equipment Inventory

| Quanitity | Item | Quanitity | Item |
|-----------|--------------------------------|-----------|------------------------------|
| 20 | Stage Pieces | 6 | five gallon buckets of paint |
| 3 | Stage Ramps | 1 | meat processing cart |
| 1 | Table Saw | 1 | auto shop equipment |
| 1 | Drill Press | 1 | metal freezer door |
| 12 | Sound Equipment | 1 | socket set (tools) |
| 1 Pallet | Rumble Strips | 1 | metal gas can |
| 1 | 1-wall sized bookshelf | 6 | lectures |
| 374 | blue hard plastic chairs | 10 | 5'plastic tables |
| 3 | swamp coolers | 1 bin | Ag Sci Instruments |
| 2 | pop-up tents | 1 0111 | Scales-microscopes-pumps |
| 1 | industrial grill | 4 | trash cans |
| 1 | Industrial food warmer | 1 | microwave |
| 2 | Sandwich cooler/fridge | 7 | tent carriers |
| 3 | window a/c units | 75+ | rolling chairs |
| 5 pallets | scrap metal | 1 pallet | teaching supplies |
| 3 | exercise equipment | 1 | computer rolling cart |
| 11 | sinks | 4 | large bags of table linens |
| 2 | urinals | 1 | iced coffee dispenser |
| 2 | posts with road signs | 1 | cereal dispenser |
| 1 | parking permit vending machine | 8 pallets | computers/supplies |
| 2 | industrial lights | | |
| 2 | sand blasters | | |
| 2 | cermic kilns | | |
| 1 | refrigerator | | |
| 1 | mini-fridge | | |
| 2 | T.V. on cart | | |
| 1 | book hole press | | |
| 1 | book binder | | |
| 2 | Stainless steel serving cart | | |
| 1 | safe | | |
| 1 | tool chest | | |
| 1 | tool bag | | |
| 1 | flower cooler/fridge | | |
| 1 crate | chainsaw parts | | |
| 2 | large metal shelves | | |
| 1 | bookcase | | |
| 100+ | tables | | |
| 120+ | tablet arm chairs | | |
| 1 pallet | modular shelving | | |
| 8 | filing cabinets | | |
| 14 | 6' computer tables | | |
| 3 | pedestals | | |
| 3 | tube t.v.'s | | |

STATE CENTER COMMUNITY COLLEGE DISTRICT 1525 E. Weldon Fresno, California 93704

PRESENTED TO BOARD OF TRUSTEES

DATE: August 2, 2016

SUBJECT: Consideration to Authorize Agreement for Bond Financial Advisor Services, Districtwide

EXHIBIT: None

Background:

In anticipation of the successful passage of the 2016 Measure C local general obligation bond, RFP# 1516-28 was advertised and released for the purpose of selecting a qualified firm for bond financial advisor services. The primary role of the financial advisor will be to act as our fiduciary, offering advisory services in the area of bond program advice and support. Proposal responses were solicited and received from two firms, as follows: Isom Advisors and KNN Public Finance.

A selection committee was formed that included the following representatives with experience in financial administration, bond services, and procurement procedures:

Edwin Eng, Vice Chancellor of Finance and Administration Cheryl Sullivan, Interim President, Fresno City College Randall Vogt, Director of Purchasing Michael Guerra, Vice President of Administrative Services, Yosemite CCD, (Retired) John Quinto, Assistant Superintendent/CBO – Business Services, Kings Canyon USD

The selection committee reviewed the two responses in regards to qualifications and relevant experience, principals assigned to the program, technical expertise, and pricing. While both of the firms are qualified to perform the services required, administration is recommending KNN Public Finance as the firm to perform bond financial advisory services for the district. KNN Public Finance has significant experience with California community college bond financing, strong analytical capabilities, and the independence and integrity necessary for their fiduciary responsibilities to the district. KNN Public Finance has proposed the lowest price and has committed to a per issuance reduction for concurrent sales.

Item No. 16-93G Page 2

Fiscal Impact:

Costs incurred will be allocated from the sale of each Measure C local general obligation bond issuance. Each bond issuance would incur a total financial advisor cost of \$50,000, with a not to exceed cost of \$4,000 for related expenses.

Recommendation:

In accordance with Board Policy 6340, administration recommends the Board of Trustees authorize an agreement with KNN Public Finance for bond financial advisor services as part of the district's local general obligation bond program; and authorize the chancellor or vice chancellor of finance and administration to sign an agreement on behalf of the district.

STATE CENTER COMMUNITY COLLEGE DISTRICT 1525 E. Weldon

Fresno, California 93704

| PRESENTE | ED TO BOARD OF TRUSTEES | DATE: Augu | ust 2, 2016 |
|----------|---|------------|-------------|
| SUBJECT: | Consideration to Authorize Agreements for Bond Underwriting Services, Districtwide | ITEM NO. | 16-94G |
| EXHIBIT: | None | | |

Background:

In anticipation of successful passage of the 2016 Measure C local general obligation bond, RFP# 1516-27 was advertised and released for the purpose of selecting qualified firms for bond underwriting services. Proposal responses solicited and received from seven firms as follows:

Blaylock Beal Van, LLC, Oakland, CA
BOSC, Inc., Newport Beach, CA
Morgan Stanley & Co. LLC, Los Angeles, CA
Piper Jaffray & Co., El Segundo, CA
RBC Capital Markets, LLC, Los Angeles, CA
Rice Financial Products Company, San Francisco, CA
Stifel, Nicolaus & Company, Incorporated, Los Angeles, CA

A selection committee was formed that included internal and external representatives with expertise in financial administration, bond services, and procurement procedures:

Edwin Eng, Vice Chancellor of Finance and Administration Cheryl Sullivan, Interim President, Fresno City College Randall Vogt, Director of Purchasing Michael Guerra, Vice President of Administrative Services, Yosemite CCD, (Retired) John Quinto, Assistant Superintendent/CBO – Business Services, Kings Canyon USD

The selection committee reviewed the seven responses in regards to qualifications, relevant experience, approach, understanding of the district requirements, and cost basis. Through the use of a stringent and fair evaluation process, committee rankings show certain firms best represented the strengths, structure, and methods that most closely align with district requirements. Based upon the committee's evaluation of responses, the administration is recommending the selection of three firms, Morgan Stanley & Co. LLC, Piper Jaffray & Co., and Stifel, Nicolaus & Company, to serve as part of the underwriting team for the initial bond issuance. These firms each have the California community college knowledge and experience,

significant underwriting capacity, access to available markets, and competitive rates to successfully complete the underwriting services required by the district. A determination will be made by administration, with consultation from our bond financial advisor, as to which firm will lead and/or co-manage the underwriting services necessary for the first issuance of the district's general obligation bond program. The recommended firms have agreed to match the low proposal and perform underwriting services for .2155% of each bond issuance. Underwriting firms for future bond sales beyond this initial issuance will be determined under a new RFP process.

Fiscal Impact:

Costs incurred will be allocated from the sale of the initial Measure C local general obligation bond issuance. By example: a bond issuance of \$100,000,000 would incur a total underwriting cost of \$215,500, inclusive of all expenses. This rate structure is extremely competitive compared to recent GO Bond issuances across the state for California community colleges.

Recommendation:

In accordance with Board Policy 6340, administration recommends the Board of Trustees:

- a) authorize an agreement with Morgan Stanley & Co., LLC, for bond underwriting services as part of the district's local general obligation bond program;
- b) authorize an agreement with Piper Jaffray & Co. for bond underwriting services as part of the district's local general obligation bond program;
- c) authorize an agreement with Stifel, Nicolaus & Company for bond underwriting services as part of the district's local general obligation bond program; and
- d) authorize the chancellor or vice chancellor of finance and administration to sign the agreements on behalf of the district.

STATE CENTER COMMUNITY COLLEGE DISTRICT 1525 E. Weldon

Fresno, California 93704

| PRESENTEI | FO BOARD OF TRUSTEES DATE: August 2, 2016 | | _ | |
|-----------|---|----------|--------|--|
| | | | | |
| SUBJECT: | Consideration to Authorize College Futures Foundation Data Sharing Memorandum of Understanding with UC Merced; CSU Fresno, and Fresno Unified School District | ITEM NO. | 16-95G | |
| | | | | |

Background:

EXHIBIT:

None

The College Futures Foundation Data Sharing memorandum of understanding will improve the district's collaboration with University of California, Merced; California State University, Fresno; and Fresno Unified School District. This two-year agreement (effective June 2, 2016, thru June 1, 2018) is intended to develop a mechanism to conduct student data exchange to help increase college readiness and guide targeted student support, activities, resources, and services by all partners.

Recommendation:

In accordance with Board Policy 6340, administration recommends the Board of Trustees:

- authorize a memorandum of understanding between the district and University of California, a) Merced; California State University, Fresno; and Fresno Unified School District;
- b) authorize future renewals of the memorandum of understanding with similar terms and conditions: and
- authorize the chancellor or vice chancellor of finance and administration to sign the c) memorandum of understanding and licensing agreement on behalf of the district.

STATE CENTER COMMUNITY COLLEGE DISTRICT 1525 E. Weldon

Fresno, California 93704

| PRESENTED TO BOARD OF TRUSTEES | | DATE: August 2, 2016 | | |
|--------------------------------|---|----------------------|--------|--|
| SUBJECT: | Consideration to Accept Construction Project, Language Arts Seating Area, Fresno City College | ITEM NO. | 16-96G | |
| EXHIBIT: | None | | | |

Background:

The project for, Language Arts Seating Area, Fresno City College is now substantially complete and ready for acceptance by the Board of Trustees.

Recommendation:

It is recommended the Board of Trustees:

- a) accept the project for Language Arts Seating Area, Fresno City College; and
- b) authorize the chancellor or his designee to file a Notice of Completion with the County Recorder.

STATE CENTER COMMUNITY COLLEGE DISTRICT 1525 E. Weldon

Fresno, California 93704

| PRESENTED TO BOARD OF TRUSTEES | | DATE: August 2, 2016 | | |
|--------------------------------|---|----------------------|--------|--|
| SUBJECT: | Consideration to Accept Construction Project, OAB Auditorium Door Hardware, Fresno City College | ITEM NO. | 16-97G | |
| EXHIBIT: | None | | | |

Background:

The project for OAB Auditorium Door Hardware, Fresno City College is now substantially complete and ready for acceptance by the Board of Trustees.

Recommendation:

It is recommended the Board of Trustees:

- a) accept the project for OAB Auditorium Door Hardware, Fresno City College; and
- b) authorize the chancellor or his designee to file a Notice of Completion with the County Recorder.

STATE CENTER COMMUNITY COLLEGE DISTRICT 1525 E. Weldon Fresno, California 93704

PRESENTED TO BOARD OF TRUSTEES

DATE: August 2, 2016

SUBJECT: Introduction of Proposed Revised Board Policy 1200, "District Mission, Vision and Core Values"

ITEM NO. 16-98G

EXHIBITS: Redline version of proposed revised BP 1200

Background:

In 2004, the board adopted a revised BP 1200, "District Mission, Vision and Core Values." Subsequently, as part of the district's ongoing strategic planning initiatives, the board adopted the 2012-2016 Strategic Plan, which included a revised statement of mission, vision, and values. The Strategic Plan is a result of an intensive series of strategic conversations, charrettes, and board meetings with the Board of Trustees, administration, consultants, campus constituencies, and community constituencies. The board specifically discussed the mission, vision, and values as articulated in the Strategic Plan at its meeting on June 5, 2012, and adopted the plan at its July 3, 2012, meeting.

Board Policy 1200 should be brought into alignment with the mission, vision, and values statement of the Strategic Plan as adopted by the Board on July 3, 2012. The revision showing the current BP 1200 language in strikeout and the addition of the mission, vision, and values language of the Strategic Plan is attached.

Recommendation:

No action to revise the policy may be taken at this meeting. The proposed revision of BP 1200 incorporating the changes to the district mission, vision, and values is introduced at this meeting. At the subsequent regular meeting the board may take action to adopt the revision.

District Mission, Vision and Core Values

District Mission

State Center Community College District provides quality, innovative, and accessible educational programs and services that enhance student learning and global citizenship.

State Center Community College District is committed to student learning and success, while providing accessible, high quality, innovative educational programs and student support services to our diverse community by offering associate degrees, university transfer courses and career technical programs that meet the academic and workforce needs of the San Joaquin Valley and cultivate an educationally prepared citizenry.

Vision

State Center Community College District will achieve and sustain recognized excellence in education, service and leadership within a changing world.

State Center Community College District will demonstrate exemplary educational leadership to foster and cultivate a skilled workforce and an educated citizenry who are well prepared professionally and personally to contribute to our community.

Core Values

State Center Community College District values:

- Inclusiveness
- Excellence
- Accountability
- Integrity
- Continuous Improvement

Excellence: So that every student will have the opportunity to benefit from an educational experience of the highest quality, we are committed to excellent teaching, learning, quality instruction, support services, and co-curricular activities.

<u>Diversity:</u> We are committed to cultivating a welcoming environment for all and we will promote and celebrate diversity in our student body, faculty, staff and administration.

Integrity: We will be accountable, honest, and transparent and adhere to the highest professional standards to ensure that every student has the opportunity to receive an excellent education. We are committed to removing barriers to student suctions.

Continual Improvement: We will continually evaluate our policies and practices to sustain and improve the quality of our programs and services. We will utilize effective planning procedures and commit to making decisions based upon the systematic use of relevant data.

Stewardship: We are committed to the enhancement, preservation, conservation, and effective utilization of our resources.

<u>Community:</u> We value the community we serve and strive to work as a good neighbor, and partner with the people, businesses and organizations of the San Joaquin Valley.

<u>Communication:</u> We are committed to open communication among all members of the <u>District, and with the external community of which we are an integral port. We will ensure freedom of speech, collaboration and mutual respect.</u>

The mission, vision and core values are evaluated and revised on a regular basis.

Reference: WASC/ACCJC Standard One

Adopted by the Governing Board: June 8, 1978; May 4, 2004

STATE CENTER COMMUNITY COLLEGE DISTRICT 1525 E. Weldon Fresno, California 93704

PRESENTED TO BOARD OF TRUSTEES

DATE: <u>August 2, 2016</u>

16-99G

ITEM NO.

SUBJECT: Consideration to Authorize Joint Exercise of

Powers Agreement with Kings Canyon Unified School District for the Reedley Middle College

High School

EXHIBIT: Draft Agreement

Background:

In 2012, State Center Community College District, through Reedley College and its partnership with Kings Canyon Unified School District (KCUSD), established a Board of Governors (BOG) approved Reedley Middle College High School (RMCHS) on its campus. The RMCHS is a unique collaborative program that results in high school students completing a high school diploma on the college campus while concurrently earning significant college credit. The BOG recognizes the positive impact and unique enhancements of middle college high schools nationwide and refers to these types of collaborations as a "national treasure" that should be supported.

Since 2012, administration has provided the board with several updates on the progress and evolution of the RMCHS, including bringing forward board actions, which were approved in accordance with the institutional commitment and the expectations of the State of California for supporting middle college high school programs. In May 2015, the SCCCD Board of Trustees and the KCUSD board approved a licensing agreement through a Memorandum of Understanding (MOU) allowing KCUSD to construct temporary and permanent RMCHS facilities on the Reedley College campus. The term of the MOU concludes in August 2018 or at the completion of a permanent RMCHS campus. KCUSD has constructed temporary facilities and is in the design phase, in preparation for construction of the permanent RMCHS facilities. Additionally, verification was given to the SCCCD Board in June 2015 that SCCCD and KCUSD meet the legal requirements for the middle college high school for both community colleges and K-12.

A Joint Exercise of Powers Agreement outlines the partnership requirements of a 29-year agreement between SCCCD and KCUSD relative to the permanent RMCHS facility. The agreement outlines the terms, including the responsibilities of the parties relative to operations, maintenance, and use of the facility. KCUSD, under the terms of this agreement, will operate and maintain the facility as the RMCHS. At the termination of the agreement, the facility will become the property of the district. Furthermore, this will allow KCUSD to request state or grant funding for the permanent RMCHS

Item No. 16-99G Page 2

facilities through the statewide educational facilities bond measure, should the bond move forward and pass.

Recommendation:

It is recommended that the Board of Trustees:

- a) authorize the district a Joint Exercise of Powers Agreement (JPA) between the district (on behalf of Reedley College) and Kings Canyon Unified School District; and
- b) authorize the chancellor or vice chancellor of finance and administration to sign the joint exercise of powers agreement on behalf of the district.

JOINT EXERCISE OF POWERS AGREEMENT BETWEEN STATE CENTER COMMUNITY COLLEGE DISTRICT AND KINGS CANYON UNIFIED SCHOOL DISTRICT

This Joint Exercise of Powers Agreement ("Agreement") is made and entered into this day of _______, 2016, by and between the State Center Community College District ("SCCCD") and the Kings Canyon Unified School District ("KCUSD") on the terms and conditions which follow:

RECITALS

WHEREAS, in or around May 2015, SCCCD and KCUSD entered into a Memorandum of Understanding ("MOU"), attached hereto as Exhibit "A" and incorporated herein by reference; and

WHEREAS, the MOU summarized a license agreement and other terms and conditions between the parties to cooperatively promote the successful achievement of college credits for high school students attending Reedley Middle College High School program ("RMCHS Program"), to be operated on the SCCCD's Reedley College Campus by KCUSD; and

WHEREAS, the MOU was intended to allow KCUSD to immediately install portable classrooms in order to begin operating the RMCHS Program and to allow KCUSD to plan for the design and installation of permanent facilities for the RMCHS Program; and

WHEREAS, SCCCD and KCUSD now desire to enter into this Agreement to set forth the terms and conditions the parties have agreed to in order to allow for the construction of permanent facilities for the long term operation of the RMCHS Program through a ground lease of certain SCCCD real property (the "Facility"); and

WHEREAS, it is in the best interest of SCCCD and KCUSD to participate in the joint use project described herein.

AGREEMENT

NOW, THEREFORE, the parties agree as follows:

ARTICLE 1 SUBJECT OF AGREEMENT

A. <u>Premises.</u> SCCCD, in exchange for the consideration provided in this Agreement, leases to KCUSD the real property located west of the arboretum and northwest of the Landscape Horticulture buildings of the SCCCD's existing Reedley College campus ("Premises"), which is more particularly described in the legal description and schematic diagrams attached as Exhibit "B."

- B. <u>Facility</u>. Pursuant to the terms of this Agreement and the MOU, KCUSD shall design and construct the Facility for the RMCHS Program, consisting of permanent buildings. Phase One of construction will build a two-story structure that will serve 300 students. The Phase One facilities will include eight (8) classrooms, one (1) technology lab, and appropriate administrative/supporting spaces comprising approximately 19,672 square feet, utility lines and connections, site work, parking, and emergency access on the Premises as set forth herein, consistent with the schematic diagram set forth in Exhibit "B." The Phase Two facilities will construct a two-story structure that will serve an additional 300 students. The phase 2 building will include (8) additional classrooms comprising of approximately 7,680 square feet. Full build-out for Phase One and Two facilities will equate to approximately 27,352 square feet that will serve approximately 600 students.
- C. <u>Permissible Use of SCCCD Property</u>. The Parties have expressly agreed that the MOU and this Agreement are entered into solely for the purpose of permitting the operation of the RMCHS program on SCCCD property. Any failure by KCUSD to either (1) continue to operate the RMCHS program consistent with the terms of the original MOU; or (2) substantially change the use of SCCCD property without the prior written approval of SCCCD shall constitute a breach of this Agreement and default by KCUSD. In the event of any such breach SCCCD may terminate this Agreement pursuant to Article VIII below.

ARTICLE II JOINT USE CONTRIBUTIONS

- A. <u>SCCCD Contribution By Way of Real Estate Lease</u>. SCCCD hereby contributes a real estate lease, as a ground lease to KCUSD, together with the right of access as specified at the location described in Article I, B. Title to the Premises shall otherwise remain in SCCCD. The lease term and right of extension is defined as set forth in Article III.
- B. <u>KCUSD Contribution of Facility.</u> KCUSD shall design and construct the Facility at its sole cost and expense. KCUSD shall also construct such external improvements as are necessary or desirable for the operation of the Facility, which may include vehicle parking areas, patio, access, and landscaping (collectively, the "Project"). SCCCD shall have the opportunity to review and approve the drawings at 50% completion of the drawings and 80% completion of the drawings and provide input on the plans for the Facility and for the external improvements. KCUSD shall not commence construction of the Project without first obtaining final approval of the design from SCCCD. KCUSD will be responsible for all costs associated to coordinate, design, and construct any site or facilities improvements required by KCUSD, or due to KCUSD, at Reedley College.

ARTICLE III REAL PROPERTY LEASE

A. <u>Term.</u> The initial term of the lease will begin on August 3, 2016 for a period of twenty-nine (29) years of years expiring on August 3, 2045 unless terminated for default as set forth herein. Upon mutual agreement, SCCCD and KCUSD may extend the term.

- B. <u>Possession.</u> KCUSD shall be entitled to possession on the first day of the term of this lease and shall yield possession to SCCCD upon termination or expiration of this Agreement. Possession shall mean occupancy of the real property consisting of the ground lease and occupancy of the Facility pursuant to this Agreement.
- C. <u>Consideration for Lease</u>. The lease serves as a ground lease to allow for construction of the Facility and the operation of the RMCHS Program in consideration one dollar (\$1.00) per year.

ARTICLE IV OWNERSHIP OF FACILITY

For the duration of the lease and this Agreement, and any extension thereof, KCUSD shall own the Facility. On termination or expiration of the lease, ownership of and title to the Facility will immediately transfer from KCUSD to SCCCD. KCUSD shall have the right to remove all furniture and equipment, which are not permanently attached fixtures. All other improvements shall be owned by SCCCD. In the event KCUSD is unable or unwilling to remove the furniture and equipment due to lack of funds or any other reason within sixty (60) days of termination or expiration, the ownership of said furniture and equipment shall vest in SCCCD. KCUSD shall execute such documents as necessary to perfect vesting of title to SCCCD.

ARTICLE V PLANNING AND CONSTRUCTION

A. <u>Planning</u>

1. Architect and Other Experts. KCUSD shall be responsible for engaging an architect and other experts as necessary (including, but not limited to, civil engineers, geotechnical engineers, CEQA consultants, and legal counsel) with respect to the planning, designing and ultimate construction, of the Facility. KCUSD has contracted with Integrated Design by SOMAM, Inc. for the first phase for architectural services for the Facility. Future architectural agreements with KCUSD for facilities on the Reedley College campus requires written approval by SCCCD.

2. Design Requirements

- a. <u>Facility Size.</u> The Facility shall be approximately 27,352 square feet as described above in Article I. B. KCUSD shall also construct such external improvements as are necessary or desirable for the operation of the Facility, which may include vehicle parking areas, patio, access, and landscaping. SCCCD is responsible for all road improvements related to the Facility. The Facility shall comply with Field Act requirements and shall be submitted to and approved by the Division of State Architect (DSA). All fees associated with the design submission and approvals shall be borne by KCUSD.
- b. <u>Design Consistency.</u> The Facility shall be designed in a manner that is architecturally consistent with the other structures on SCCCD's Reedley College campus site. SCCCD shall have the opportunity to review and

approve the plans at 50% and 80% completion. Construction of the Facility shall not commence prior to SCCCD's final approval of the design. SCCCD may also review and provide input on the plans prior to submittal to DSA for approval. All DSA fees and costs shall be borne by KCUSD.

B. Construction

- 1. <u>Survey.</u> KCUSD will perform a survey at its cost for purposes of specifically locating the parameters of the Facility on the property. A copy of the survey shall be provided to SCCCD.
- 2. <u>Contractor Selection and Public Contract Code Compliance.</u> KCUSD shall be responsible for selecting qualified, licensed contractors, subcontractors, construction manager or managers and related consultants necessary to build the Facility, subject to all bidding requirements required by Public Contract Code section 20111 et seq. KCUSD shall conduct a constructability review of the design plans before construction begins.
- 3. <u>CEQA Compliance.</u> KCUSD shall be responsible for ensuring compliance with all applicable requirements of the California Environmental Quality Act (CEQA) and for providing all related documents and approvals to SCCCD.
- 4. <u>Construction Schedule; Notice.</u> SCCCD shall be given at least thirty (30) days' notice of commencement of construction and a proposed schedule of commencement and completion of construction for SCCCD's review and approval.
- 5. <u>Temporary Fencing or Similar Barrier</u>. During the construction phase, temporary fencing or a similar barrier shall be erected to insure the safety and security of the Site, and to prevent injury and vandalism.
- 6. <u>Utilities.</u> KCUSD shall be solely responsible for establishing utility connections, including separate meters, required for construction and operation of the Facility and the RMCHS Program and for all costs of utilities associated therewith. KCUSD shall submit its proposed utility pathways, including interconnections, to SCCCD for review and approval.
- 7. <u>Interference with SCCCD Activities.</u> Construction and operation of the Facility shall not result in any interference with SCCCD programs or activities.
- 8. <u>Stop Payment Notices.</u> Defense and payment of claims against the Project, whether stylized as mechanics' liens or stop notices, shall be the responsibility of KCUSD. No such liens shall be allowed to remain on the Premises.
- 9. <u>Punch List; Warranty Work.</u> KCUSD shall ensure completion of the work in accordance with the plans approved by DSA. KCUSD, or its agents, shall ensure that all punch list items and warranty work are completed in conformance with the plans.

- 10. <u>Warranties.</u> KCUSD shall secure and enforce warranties for the work from the contractors and subcontractors as appropriate. KCUSD shall not waive any warranty for defect in design or workmanship or waive any statutes of limitation in relation thereto.
- 11. <u>Acceptance of the Work; Notice of Completion.</u> KCUSD shall not accept the work or authorize the filing of a notice of completion without input from SCCCD.
- 12. Performance and Payment Bonds. Before construction, KCUSD's contractor shall furnish payment and performance bonds for the construction of the Project, which shall cover 100% faithful performance of and payment of all obligations arising under the construction project and/or guaranteeing the payment in full of all claims for labor performed and materials supplied for the construction. All bonds shall be in a form approved by SCCCD and shall name KCUSD and SCCCD as dual-obligees under the bonds and shall be provided by a corporate surety authorized and admitted to transact business in California.

To the extent, if any, that the contracted amount for the Facility is increased in connection with the construction, KCUSD's contractor (or subcontractors; collectively contractor) shall cause the amount of the bonds to be increased accordingly and shall promptly deliver satisfactory evidence of such increase to KCUSD and to SCCCD. To the extent available, the bonds shall further provide that no change or alteration of the construction contract and related documents, including, without limitation an increase in the contract amount, extensions of time, or modifications of the time, terms, or conditions of payment to KCUSD's contractor will release the surety. If KCUSD's contractor fails to furnish the required bond, KCUSD, or SCCCD, may terminate the construction contract for cause.

Only bonds executed by an admitted Surety insurer as defined in Code of Civil Procedure section 995.120 shall be accepted. The surety insurers must, unless otherwise agreed to by KCUSD and in writing at the time of issuance of the bonds, have a rating not lower than "A-" as rated by A.M. Best Company, Inc. or other independent rating companies. KCUSD and SCCCD reserve the right to approve or reject the surety insurers selected by contractor and to require the KCUSD's contractor to obtain bonds from surety insurers satisfactory to the KCUSD and SCCCD.

ARTICLE VI OPERATION AND MAINTENANCE

- A. <u>Maintenance.</u> KCUSD will maintain in good order and condition the Facility throughout the Lease term. All costs and fees incurred with respect to maintenance will be borne by KCUSD.
- B. <u>Utilities.</u> All utility costs, including but not limited to electric, gas, irrigation, water, sewer, storm, cable, phone and internet, which serve the Facility, will be borne by KCUSD.

- C. <u>Janitorial</u>, <u>Landscape</u>, <u>Care and Security</u>. KCUSD, at its sole cost and expense, shall provide all custodial, landscaping and gardening related to the Facility, and shall provide for security, including an alarm and fire system connected, to prevent theft or vandalism, and fire damage to the Facility. All KCUSD authorized personnel providing services, including vendors, shall be adequately screened by KCUSD and shall be supervised by KCUSD staff.
- D. <u>Deferred Maintenance Schedule</u>. KCUSD shall comply with a deferred maintenance schedule, attached hereto as Exhibit "C," which establishes reasonable timeframes for the replacement of certain major components of the Facility. Failure to comply with the deferred maintenance schedule shall constitute a default by KCUSD and be grounds for termination of this Agreement.
- E. <u>Additional Capital Improvements</u>. To the extent, during the Agreement term, any additional capital improvements that must be made, as opposed to ordinary maintenance and repair, such capital improvements shall be contracted for and made at the expense of KCUSD. SCCCD shall review and approve the installation of all additional capital improvements.

F. Operations

- 1. <u>SCCCD Right to Use Facility.</u> Upon giving reasonable notice to KCUSD, SCCCD shall have the right to periodically use the Facility at times it is not in use for the RMCHS Program. The parties shall mutually agree on the scheduling of any such use.
- 2. <u>Hiring and Screening of KCUSD Staff.</u> KCUSD shall screen all employees, both full and part time, and shall conduct background and criminal checks as required by Education Code section 45125.1 and any other applicable laws or policies.
- 3. Hours of Operation of Facility. The hours of operations for KCUSD shall coincide with SCCCD operational hours. The Facility shall not normally be open on Saturdays, Sundays or some designated holidays. In the case of special events, the hours of operation may be modified on a case-by-case basis as agreed to by KCUSD and SCCCD. It is the responsibility of KCUSD to inform SCCCD when hours and days of operation are in conflict. These hours and days of operation may be adjusted from time to time as agreed upon between KCUSD and SCCCD.
- 4. <u>Parking Facilities.</u> Upon request SCCCD may provide an additional area for the construction of parking at a location to be selected by SCCCD, but KCUSD shall be solely responsible for paying to construct such an additional parking facility. Alternatively, KCUSD students shall also have the option to purchase a SCCCD parking permit to park in SCCCD lots.
- 5. <u>SCCCD's Right to Exclude Staff or Facility User.</u> Notwithstanding the hiring and disciplinary policies of KCUSD's employees or consultants, SCCCD reserves the right to exclude from the Facility and the Campus any such employee or consultant who engages in disruptive conduct at the Facility or on SCCCD property, or

whether or not at the Facility or on SCCCD property, engages in conduct constituting moral turpitude whether or not convicted of a criminal offense. SCCCD shall have the right to exclude any user of the Facility engaging in disruptive conduct or commits vandalism either to the Facility or to SCCCD property.

- 6. <u>Public Relations; Press Releases.</u> Any press releases or public relations related to the Facility (excluding its day-to-day programs and/or operations) shall be mutually agreed upon with SCCCD before release or dissemination.
- 7. Access to Facility and Inspection. SCCCD, and its authorized representatives, shall have emergency access to the Facility at all times, and shall be provided one set of master keys upon completion of the Facility. Except in the case of an emergency, KCUSD shall be notified in advance by SCCCD representatives, prior to SCCCD accessing the Facility for inspections. The purpose for SCCCD after-hours access shall be to ensure security and integrity of the Facility and to assure that the Facility is being operated in compliance with this Agreement.
- 8. No Assignment of Rights or Obligations. For the duration of this Agreement, including any extensions, KCUSD shall have no authority to assign its rights or obligations or to sublet the Facility, any SCCCD property, or any buildings or equipment on SCCCD property. KCUSD shall be permitted to allow third parties to use the Facility if approved in writing by and only under the supervision, direction and control of KCUSD. SCCCD shall be notified at least five business days in advance of the third party use and shall have the option to refuse consent for the use.

ARTICLE VII INSURANCE AND INDEMNITY

A. Liability Insurance Requirements

- 1. Before the commencement of the work, KCUSD's contractor shall purchase from and maintain, in a company or companies lawfully authorized to do business in California as admitted carriers with a financial rating of at least not lower than A-status as rated in the most recent edition of Best's Insurance Reports, commercial general liability insurance per occurrence for bodily injury, personal injury and property damage including automobile liability insurance at a limit of no less than \$2,500,000 combined single limit per occurrence as will protect the contractor from claims which may arise out of or result from the contractor's construction activities and for which the contractor may be legally liable, whether such operations are by the contractor, or by the subcontractor, a sub-subcontractor, by anyone directly or indirectly employed by any of them, or by anyone for whose acts any of them may be liable:
 - a. claims for damages because of bodily injury (including emotional distress), sickness, disease, or death of any person other than the

- contractor's employees. This coverage shall be provided in a form at least as broad as Insurance Services Office (ISO) Form CG 0001 11188; and
- b. claims for damages arising from personal or advertising injury in a form at least as broad as ISO Form CG 0001 11188; and
- c. claims for damages because of injury or destruction of tangible property, including loss of use resulting there from, arising from work under this Agreement; and
- d. for property damage arising out of the ownership, maintenance, or use of a motor vehicle, all mobile equipment, and vehicles moving under their own power and engaged in the work; and
- e. claims involving blanket contractual liability applicable to the contractor's obligations under this Agreement, including liability assumed by and the indemnity and defense obligations of the contractor including subcontractors; and
- f. claims involving completed operations, independent contractors' coverage, and Broad Form property damage, without any exclusions for collapse, explosion, demolition, underground coverage, and excavating.

If commercial general liability insurance or another insurance form with a general aggregate limit is used, either the general aggregate limit shall apply separately to the project location (with the ISO CG 2501 or insurer's equivalent endorsement provided to) or the general aggregate limit shall be twice the required occurrence limit.

Any deductible or self-insured retention must be declared to and approved by KCUSD and SCCCD. At the option of SCCCD, either the insurer shall reduce or eliminate such deductibles or self-insured retentions as respects SCCCD, its Board of Trustees, members of its Board of Trustees, officers, employees, agents and volunteers; or the contractor shall procure a bond for KCUSD and guaranteeing payment of losses and related investigations, claim administration and defense expenses.

KCUSD shall direct the contractor to require its subcontractors and any subsubcontractors to take out and maintain similar public liability insurance and property damage insurance in like amounts.

The contractor shall name, on any policy of insurance, SCCCD and KCUSD and KCUSD's architect (if desired by KCUSD) as additional insured. Subcontractors shall name the contractor, SCCCD, KCUSD and the architect (if desired by KCUSD) as additional insured. The Additional Insured Endorsement included on all such insurance policies shall state that coverage is afforded the additional insured with respect to claims arising out of construction activities performed by or on behalf of KCUSD. If the additional insured have other insurance, which is

applicable to the loss, such other insurance shall be excess to any policy of insurance required herein. The amount of the insurer's liability shall not be reduced by the existence of such other insurance.

2. <u>Workers' Compensation Insurance.</u> During the construction of the Project, KCUSD's contractor shall provide workers' compensation insurance for all of the contractor's employees engaged in work on the project and, in case any of the contractor's work is sublet, the contractor shall require the subcontractor to provide workers' compensation insurance for all the subcontractor's employee engaged in the project under the subcontract. Any class of employee or employees not covered by a subcontractor's insurance shall be covered by the contractor's insurance.

In case any class of employees engaged in the project under this Agreement on or at the site of the Project is not protected under the Workers' Compensation laws, the contractor shall provide or cause a subcontractor to provide adequate insurance coverage for the protection of those employees not otherwise protected. The contractor shall file with KCUSD, and KCUSD shall submit Certificates of Insurance as required under this Article and in compliance with Labor Code section 3700.

3. <u>Builder's Risk/"Broad Form" Insurance.</u> KCUSD's contractor, during the progress of the construction and until final acceptance of the construction by KCUSD upon completion of the Facility at the Site, shall maintain Builder's Risk/"All Risk," course-of-construction insurance satisfactory to SCCCD and KCUSD issued on a completed value basis on the cost of the work. Coverage is to provide extended coverage and insurance against vandalism, theft, malicious mischief, perils of fire, civil authority, terrorist attack, sonic boom, collapse, flood, wind, lightning, smoke, riot, debris removal (including demolition), and reasonable compensation for the architect's services and expenses required as a result of such insured loss upon the entire project which is the subject of the Agreement, including completed work on the project and the work in progress to the full insurable value thereof. Such insurance shall include SCCCD, KCUSD and KCUSD's architect, if desired by KCUSD, as a loss payee, and any other person with an insurable interest designated by KCUSD or SCCCD as an additional named insured.

KCUSD's contractor shall submit to KCUSD and for their approval all items deemed to be uninsurable. The risk of the damage to the project due to the perils covered by the Builder's Risk/"Broad Form" Insurance, as well as any other hazard which might result in damage to the construction, is that of the contractor and the surety, and no claims for such loss or damage shall be recognized by KCUSD and nor will such loss or damage excuse the complete and satisfactory performance of the construction by KCUSD's contractor.

4. <u>Fire Insurance</u>. Before the commencement of the project, KCUSD's contractor shall procure, maintain, and cause to be maintained at the contractor's expense, fire insurance on all of the project subject to loss or damage by fire and the entire structure on which the work of this Agreement is to be done to the insurable value

thereof. The amount of fire insurance shall be subject to approval by KCUSD and SCCCD and shall be sufficient to protect the project against loss or damage in full until the project is accepted by KCUSD and SCCCD. Should the work being constructed be damaged by fire or other causes during construction, it shall be replaced in accordance with the requirements of the drawings and specifications without additional expense to KCUSD or SCCCD.

- 5. Other Insurance. The contractor shall provide all other insurance required to be maintained under applicable laws, ordinances, rules, and regulations.
- 6. <u>Proof of Insurance.</u> KCUSD's contractor shall not commence construction nor shall it allow any subcontractor to commence construction under this Agreement until all required insurance, certificates, and an Additional Insured Endorsement and Declarations Page have been obtained and delivered in duplicate to KCUSD and for approval by KCUSD and subject to the following requirements:
 - a. Certificates and insurance policies shall include the following clause: "This policy shall not be non-renewed, canceled, or reduced in required limits of liability or amounts of insurance until notice has been mailed to KCUSD and SCCCD. Date of cancellation or reduction may not be less than thirty (30) days after the date of mailing notice."
 - b. Certificates of Insurance shall state in particular those insured, the extent of insurance, location and operation to which the insurance applies, the expiration date, and cancellation and reduction notices.
 - c. Certificates of Insurance shall clearly state that KCUSD, SCCCD and KCUSD's architect, if desired by KCUSD, are named as additional insured by separate endorsements to the contractor's insurance policies under the policy described and that such insurance policies shall be primary to any insurance or self-insurance maintained by KCUSD.
 - d. KCUSD's contractor and its subcontractors shall produce a certified copy of any insurance policy required herein upon written request by KCUSD or SCCCD.

In the event of the failure of any KCUSD contractor to furnish and maintain any insurance required by this Article, KCUSD and KCUSD's contractor shall be in default under this Agreement. Compliance by KCUSD's contractor with the requirement to carry insurance and furnish certificates, policies, Additional Insured Endorsement and Declarations Page evidencing the same shall not relieve KCUSD or KCUSD's contractor from liability assumed under any provision of this Agreement, including, without limitation, the obligation to defend and indemnify.

B. <u>KCUSD's Insurance After Construction</u>. At all times during the operation of the Facility, KCUSD shall provide, and at no time allow to lapse, the following insurance which shall have an effective date to cover any liability as described below:

- 1. <u>Liability Insurance</u>. SCCCD and KCUSD shall not be required to maintain liability insurance in addition to current liability insurance maintained by the parties. Nothing herein shall prevent either party from maintaining self-insurance.
- 2. <u>Property Insurance.</u> KCUSD shall maintain property (hazard and fire, including sprinkler damage) insurance, which shall include the Replacement Cost Endorsement for the rebuilding of the parts of the Facility damaged in a covered loss. The Replacement Cost Endorsement shall include all replacement costs, including any zoning or building code upgrades as required by the local zoning authority, and shall also include building compliance requirements in conformance with Title 24 (Field Act) Standards.
- 3. <u>Workers' Compensation and Related Employee Insurance.</u> KCUSD shall maintain workers' compensation insurance and other insurance as required by law for its employees. SCCCD shall maintain worker's compensation and other insurance as required by law for its employees.
- 4. <u>Use of Insurance Proceeds.</u> In the event of a casualty loss, SCCCD and KCUSD shall meet and confer to determine whether the Facility shall be rebuilt to Field Act Standards. If the Facility is not to be replaced, provided that all demolition and removal and restoration of the site is completed by KCUSD, KCUSD shall be entitled to the insurance proceeds for the loss. If KCUSD declines or fails to restore the Premises to its original condition, SCCCD shall be entitled, and KCUSD hereby agrees, to direct that any insurance proceeds be released to SCCCD in order to engage independent contractors to remove debris and restore the site to its original condition before any insurance proceeds are released to KCUSD.

C. <u>Indemnity</u>

- 1. <u>Indemnity Arising From Construction of the KCUSD Facility.</u> KCUSD shall defend, indemnify and hold harmless SCCCD, its Board of Trustees, its officers, employees, agents, and volunteers from and against all claims, damages, losses, expenses, permit fees, inspection fees, costs of compliance with environmental laws and regulations, costs of compliance with building codes and regulations, any penalties assessed, and all other costs of construction, including reasonable attorney fees and costs, arising out of or related to the construction of the KCUSD Facility.
- 2. <u>Indemnity Arising From KCUSD Activity or Operation of Facility.</u> KCUSD shall defend, indemnify and hold harmless SCCCD, its Board of Trustees, its officers, employees, agents, and volunteers from and against all claims, damages, losses, expenses, including reasonable attorney fees and costs, arising out of (1) KCUSD's use of the Facility, the site or any portion of SCCCD property, (2) the use of the building or equipment constructed or installed and located on the Site, the Premises or any portion of SCCCD property in violation of the terms of this Agreement, or (3) any negligent act or omission of KCUSD, its employees, agents, volunteers, or anyone for whose acts KCUSD may be liable in connection with the use of the

Facility. This duty to defend, indemnify and hold harmless shall include any liability arising out of the use, operation, supervision, and/or maintenance of (1) the Facility and any equipment thereon, (2) any KCUSD equipment used on the Facility or any other portion of SCCCD property, (3) any SCCCD equipment used by KCUSD on the Facility or any other portion of SCCCD property, and (4) any SCCCD building used by KCUSD or used in KCUSD activities if permitted by SCCCD.

ARTICLE VIII DEFAULT AND TERMINATION

A. Default

- 1. In the event KCUSD breaches any provision of the Agreement it shall be in default. In the event of default, KCUSD shall be given a reasonable cure period, not to exceed sixty (60) calendar days unless extended in writing by SCCCD, to cure the default after written notice is given to KCUSD. In the event such violation requires more than sixty (60) days to cure, under a reasonable cure period shall be extended provided KCUSD is in good faith continuing the process to cure.
- 2. In the event SCCCD breaches any provision of the Agreement it shall be in default. In the event of default, SCCCD shall be given a reasonable cure period, not to exceed sixty (60) calendar days unless extended in writing by KCUSD, to cure the default after written notice is given to SCCCD. In the event such violation requires more than 60 days to cure, under a reasonable cure period shall be extended provided SCCCD is in good faith continuing the process to cure.

B. Termination

- 1. Failure to cure the default shall render KCUSD in substantial breach of its obligations and shall entitle SCCCD to exercise any of its remedies in equity or at law including immediate termination of the Agreement and the Lease.
- 2. Failure to cure the default shall render SCCCD in substantial breach of its obligations and shall entitle KCUSD to exercise any of its remedies in equity or at law including immediate termination of the Agreement and the Lease.
- C. <u>Termination Without Cure Period</u>. There shall be no cure period and the contract shall be terminated immediately on the following event or events:
 - 1. <u>Assignment of Assets for the Benefit of Creditors.</u> If KCUSD assigns all or substantially all of its assets for the benefit of creditors, this Agreement shall be immediately terminated. If SCCCD assigns all or substantially all of its assets for the benefit of creditors, this Agreement shall be immediately terminated.
 - 2. <u>Assignment of Interest in Agreement or Lease.</u> If KCUSD or SCCCD assigns any of its rights, duties or obligations under the Agreement or Lease, this Agreement shall be immediately terminated.

- 3. <u>Filing a Petition of Bankruptcy.</u> A voluntary, or involuntary, filing for bankruptcy by KCUSD shall be cause for immediate termination of the Agreement without notice or further action by SCCCD. A voluntary, or involuntary, filing for bankruptcy by SCCCD shall be cause for immediate termination of the Agreement without notice or further action by KCUSD.
- 4. <u>Abandonment of Facility.</u> If KCUSD, for any reason, abandons the Facility, the Agreement shall be terminated. If SCCCD, for any reason, abandons the Facility, the Agreement shall be terminated.
- 5. <u>Termination by Expiration of Lease.</u> If not earlier terminated for cause, this Agreement shall terminate upon the expiration of the Lease granted herein or any extension thereof. The Lease granted herein shall be deemed a Lease coupled with an interest. The interest is the Facility owned by KCUSD during the term of the Lease or any extension thereof.
- D. <u>Termination of Lease.</u> Upon termination of the Lease, this Agreement shall terminate and title to the Facility, less reasonable wear and tear, shall vest in SCCCD.

ARTICLE IX TAXES, ASSESSMENTS, AND ENCUMBRANCES

- A. Other Fees. Any fees, whether or not characterized as assessments, including any entitlement or processing fees related to the construction of the Facility whether paid to local, county or state government related to the Facility shall be the responsibility of KCUSD.
- B. <u>Encumbrances.</u> The Facility is on tax-exempt property. KCUSD shall not seek to encumber or otherwise place a lien on the Premises as security for a monetary encumbrance or for the performance of a KCUSD obligation.

ARTICLE X DISPUTE RESOLUTION

- A. <u>Mediation</u>. The parties shall attempt informal, and if so agreed, formal mediation regarding any dispute arising out of this Agreement.
- B. <u>Arbitration</u>. The parties shall endeavor to arbitrate any matters, which cannot be mediated. If the parties desire to arbitrate, they shall mutually agree to arbitrate and they shall further agree as to whether the arbitration shall be binding or non-binding. If the parties are unable to agree to an arbitration service, the parties shall submit any dispute to JAMS.

ARTICLE XI MISCELLANEOUS PROVISIONS

A. <u>Captions</u>. The captions in this Agreement are inserted only as a matter of convenience and for reference and in no way define the scope or the extent of this Agreement or the construction of any provision.

- B. <u>Counterparts.</u> This Agreement may be executed in any number of counterparts, all of which taken together shall constitute one and the same instrument. A facsimile or copy shall be as valid as an original.
- C. <u>Entire Agreement; Exhibits.</u> This Agreement, including all exhibits, along with the Real Estate Lease, constitutes the entire agreement and understanding between the parties. There are no oral understandings, terms, or conditions, and neither party has relied upon any representation, express or implied, not contained in this Agreement and the Real Estate Lease. All prior understandings, terms or conditions, including any memorandums of understanding (MOU's) are modified by this Agreement and the Real Estate Lease.
- D. <u>Interpretation</u>. This Agreement shall be interpreted in accordance with the laws of the State of California. This Agreement shall be construed as a whole, according to its fair meaning, and not strictly for or against any party. The rule of construction that the contract is to be strictly interpreted against the drafters shall not apply. Each party herein shall be construed as co-drafters.
- E. <u>Other Documents.</u> The parties agree to cooperate fully in carrying out the terms and conditions of this Agreement, including the execution of such other documents that may be necessary to carry out the purpose and intent of this Agreement.
- F. <u>Modification of Agreement</u>. This Agreement may only be modified in writing duly executed and ratified by the parties.
- G. <u>Successors and Assigns.</u> This Agreement shall be binding upon and inure to the benefit of the successors and assigns of the parties. Neither KCUSD nor SCCCD shall not assign any rights, duties or obligations, including its Lease, under this Agreement. Breach of this provision shall constitute a default and shall be grounds for an immediate termination.
- H. <u>Severability</u>. If any provision of this Agreement is held to be void, voidable, or unenforceable, the remaining portions of the Agreement shall remain in full force and effect.

IN WITNESS WHEREOF, the parties hereto have executed this Amendment on the date first herein above written.

KINGS CANVON UNIFIED SCHOOL

| COLLEGE DISTRICT | DISTRICT | | | |
|------------------|---------------------------------|--|--|--|
| By: | By: (Authorized Representative) | | | |
| Printed Name: | Printed Name: | | | |
| Title: | Title: | | | |
| Dated: | Dated: | | | |

STATE CENTED COMMUNITY

EXHIBIT "A" MEMORANDUM OF UNDERSTANDING



STATE CENTER COMMUNITY COLLEGE DISTRICT CONTRACT/AGREEMENT/GRANT APPROVAL COVER SHEET

| Title of Contract/Agreement/Grant: | MOU and License Agr School/KCUSD | eement for and with Reedley | Middle College High | | | |
|---|-------------------------------------|--|--|--|--|--|
| Contract/Agreement/Grant Type: | | | | | | |
| | ntinuing [] | Continuing (with changes, note changes in description) | Addendum to existing | | | |
| | quires Legal | Requires Insurance (If yes, complete insurance form) | Resolution Required Board approval required | | | |
| Contract/Agreement/Grant: App | olication [] Final | leitikl lorial | initial felical | | | |
| Total Amount: | | Date final approved: | | | | |
| Yr 1: Yr 2: | Yr 3: | Yr 4: | Yr 5: | | | |
| Budget No. | Match; | Period: | | | | |
| License: SCCCD desires to grant a non-exclusive license for access to, from, on, over, and through the RC campus property for the purpose of construction, installation, and operation of these additional portable classrooms for the Reedley Middle College High School program described in this MOU. In exchange for this license, KCUSD shall convey all its right, title, and interests in the portable classroom in Phase 1 to State Center Community College District (SCCCD) upon completion of the phase 1 of project. SCCCD will then retain ownership for the life of the portable. RC also desires to grant to KCUSD a license in consideration of the express promise of KCUSD to convey all its right, title, and interests in the portable classroom in Phase 2 to State Center Community College District (SCCCD) should this portable classroom ever be vacated by RMCHS. | | | | | | |
| Approval Signatures: Lower Bury Initiator: Title: VP of Administrative Services D | vate: 5/26/15 1411 | gudra ala e: President, Reedley Colle | lw(l) ege Date: 5/22/15 | | | |
| Title: Vice Chancellor of Finance & Adn Date: | <u>nin</u> Titl | e: | Date: | | | |
| PLEASE NOTE: UPON EXECU | UTION OF CONT | RACT, A COPY MUS | T BE SENT TO | | | |

EXHIBI**7**& - MOU PAGE 15-1

10/1/2014

MEMORANDUM OF UNDERSTANDING And LICENSE AGREEMENT

REEDLEY MIDDLE COLLEGE HIGH SCHOOL

STATE CENTER COMMUNITY COLLEGE DISTRICT (REEDLEY COLLEGE)
KINGS CANYON UNIFIED SCHOOL DISTRICT

MEMORANDUM OF UNDERSTANDING

This memorandum of understanding (MOU) summarizes agreements between Kings Canyon Unified School District and State Center Community College District (and its component, Reedley College) to cooperatively promote the successful achievement of college credits for high school students attending Reedley Middle College High School. (CA Ed code. 11300). We are entering into this agreement to better serve students and to create a partnership of mutual benefit to institutions in both sectors. It is expected that this effort will increase student commitment to educational achievement including completion of high school graduation requirements and development of an educational plan extending beyond the high school diploma. This MOU will also increase public awareness of the benefits of a partnership between high schools and local colleges. The following understandings will guide this effort, until modified or amended.

1. **Purpose and Goals**Kings Canyon Unified School District (KCUSD) and Reedley College (RC) will cooperate to offer challenging college coursework for students who wish to remain in the high school environment but are academically prepared for college-level work. This partnership will result in broader educational options for students, attending Reedley Middle College High School (RMCHS).

Specifically, the goals of this partnership are for students to:

- Earn college credit while satisfying high school requirements;
- Continue involvement in high school extracurricular activities;
- Save travel transportation costs and the cost of purchasing books;
- Develop a plan to go on to college after high school.

Reedley Middle College High School will also support and encourage increased high school and college faculty curricular collaboration.

2. Recruitment and Admissions

- A. Recruitment of qualified students will be the responsibility of KCUSD/RMCHS Principal, Learning Director or KCUSD Designee and RC Project Coordinator.
- B. Students are to submit a RMCHS application, and must meet course prerequisites established by KCUSD and RC.
- C. Interviews will be conducted for students who meet established criteria, and students will be notified in a timely manner.
- D. Students accepted into RMCHS will complete a SCCCD Application for Admission, (CCC Apply), Reedley College Dual Enrollment application and will be required, as a

condition of admission, to agree that their student records will be shared between and available to each institution. Applications for the new school year must be completed and submitted by the end of the semester prior to the new school year.

1. Costs

- A. This program uses a self-supporting contract structure.
 - 1. Kings Canyon Unified School District will retain the state subsidy for each student. Necessary instructional support and high school teacher salaries will be the responsibility of KCUSD.
 - 2. Reedley College will consider these students as eligible for state support through the College's reporting process, in college level courses. The college instructional support and faculty salaries will be the responsibility of SCCCD
- B. RMCHS student college fees will be waived until graduation from RMCHS. Students may not take more than the equivalent of eleven college units per semester, as indicated per California Ed Code 76001 (d).
- C. RMCHS will provide the textbook(s) and other required instructional materials for college courses with no charge to the student. Students will be responsible to pay textbook costs in courses they take in addition, to scheduled pathway recommendations.
- D. Courses which fail to meet a minimum enrollment of 15 will be cancelled.

4. Program Roles & Responsibilities

- A. Reedley Middle College High School will provide all necessary support documents to facilitate the curriculum overviews, textbook selection and high teacher selection processes.
- B. Reedley College will provide all necessary support documents to facilitate the curriculum development and implementation of classroom instruction, textbook selection and faculty selection processes.

5. Conduct & Grievance Policies

- A. Students participating in Reedley Middle College High School program shall comply with the conduct standards of Kings Canyon Unified School District and Reedley College. Complaints regarding instruction will be handled in accordance with KCUSD and RC, per designated class.
- B. Grade grievances involving the final course grade will be as follows: A.) High school courses will be addressed by high school administration and B.) College courses will be addressed by college faculty and/or division dean, prior to posting.

6. Program Support

A. Students who have satisfied the prerequisites for a RMCHS class are required to take a placement exam (Accuplacer) to determine college readiness. The test is offered at Reedley College, by appointment. Some RMCHS classes require college-level placement in reading, English and math.

- B. Students register for the course by completing a SCCCD Registration form and Reedley College Dual Enrollment application and, and supporting documentation. All must documents must be submitted in spring for fall courses, and November for spring courses.
- C. The completed registration packets for courses are forwarded to the Reedley College Admissions and Records office at Reedley College.
- D. Reedley College Admissions and Records will provide RMCHS staff a printed registration form for students.
- E. Reedley College Admissions and Records will enter the admission and registration information in the RC student management system (Datatel).
- F. Reedley College Admissions and Records will provide RC instructors a class roster for the term in which they are serving.
- G. At the end of the semester high school grades will be reported to the district by the instructor through Kings Canyon Unified School District grading process (Power School). Reedley College instructors will post grades within Power School or Web Advisor.

7. Term and Termination

- A. The term of this MOU shall be for three academic years, beginning August, 2013. At the end of this term, the Memorandum of Understanding will be subject for renewal and changes to accommodate growth and changes of the program, if mutually agreed upon by the parties in writing.
- B. Amendments to this agreement must be in writing and approved by the designated representative of each institution.
- C. Either party may terminate this agreement for cause by giving written notice to the designated representative at least 60 days prior to the commencement of a new academic term.
- D. This agreement can be terminated at any time by mutual written agreement.

LICENSE AGREEMENT - PORTABLE CLASSROOMS

This License Agreement is entered into by and between Reedley College (RC) and Kings Canyon Unified School District (KCUSD). State Center Community College District (SCCCD), on behalf of Reedley College campus is the owner of the property. KCUSD desires to expand their capacity of classes for an additional four (4) year cohort of the RMCHS known as the Paramount Agriculture Career Academy (Academy), beginning with a freshman class in August, 2015, a sophomore class in August, 2016, and a junior class in August, 2017. KCUSD desires the right to place additional portable classrooms upon the SCCCD, Reedley College campus property to accommodate this cohort. KCUSD will place the portable classrooms on the RC campus in two (2) phases, as noted below. SCCCD desires to grant a non-exclusive license for access to, from, on, over, and through the RC campus property for the purpose of construction, installation, and operation of these additional portable classrooms for the Reedley Middle College High School program described in this MOU. In exchange for this license, KCUSD shall convey all its right,

title, and interests in the portable classroom in Phase 1 to State Center Community College District (SCCCD) upon completion of the phase 1 of project. SCCCD will then retain ownership for the life of the portable. RC also desires to grant to KCUSD a license in consideration of the express promise of KCUSD to convey all its right, title, and interests in the portable classroom in Phase 2 to State Center Community College District (SCCCD) should this portable classroom ever be vacated by RMCHS.

2. License - Phase 1

- A. KCUSD shall have the right to install a portable classroom on the RC campus that provides space for an RC class equal to the existing RC classroom spaces being provided for the Academy freshman class in August, 2015, as described and depicted in the Site Map/Diagram attached as Exhibit "A."
- B. KCUSD shall construct and install infrastructure consistent with existing classroom spaces being provided for the RMCHS
 - a. 24' x 40' Portable single classroom for use in August, 2015
- C. SCCCD, RC shall provide sites for new portable classroom and locations of existing infrastructure as described in Exhibit "A."
- D. KCUSD selection of architects shall be subject to approval by SCCCD
- E. SCCCD shall be given the opportunity to review and approve construction drawings and specifications prior to DSA submittal, RC shall be included in all construction meetings and any discussions on proposed change orders during the life of the project
- F. SCCCD, RC shall provide classroom space on the campus sufficient for the Academy class a. RC classroom POR5 in August, 2015
- G. SCCCD, RC shall maintain all of the portables occupied by the RMCHS upon completion and acceptance of all construction/installation work to be performed by KCUSD.

3. License - Phase 2

- A. KCUSD shall have the right to install portable classrooms on the RC campus that will provide classroom spaces for a sophomore class in August, 2016, and a junior class in August, 2017 for the Academy as described and depicted in the Site Map/Diagram attached as Exhibit "A."
- B. KCUSD shall provide infrastructure for portable classroom space for two classrooms a. 36' x 40' Portable double classroom for use in August, 2016
- C. KCUSD shall upgrade existing adjacent restrooms to ADA specifications or provide ADA accessible portable restrooms, as approved by DSA
- D. SCCCD, RC shall provide site for two classroom portable at the proposed site for the permanent RMCHS location previously identified by RC as described in Exhibit "A."
- E. SCCCD, RC shall be given the opportunity to review and approve construction drawings and specifications prior to DSA submittal; which will include path of travel and ADA requirements
- F. KCUSD selection of architects shall be subject to approval by SCCCD
- G. SCCCD and RC shall be included in all construction meetings and any discussions on proposed change orders during the life of the project

H. SCCCD, RC shall maintain all of the portables occupied by the RMCHS upon completion and acceptance of all construction/installation work to be performed by KCUSD.

4. Costs

- A. KCUSD shall be responsible for all costs associated with the construction and installation of the new portable classrooms to be placed on the Reedley College campus, including but not limited to all design costs, purchase of portables, approval by the Department of State Architect (DSA), all site work (including landscaping, paths of travel, ADA requirements, power and data, infrastructure tie ins), inspection and testing
- B. KCUSD, at its sole costs an expense shall ensure its construction, installation, and operations on the RC property comply with all applicable governmental laws, rules, statutes and regulations, relating to such activities. This obligation includes, but is not limited to, ensuring that any construction contractors hired by KCUSD comply with all applicable public works construction requirements such as payment of prevailing wage, provision of payment and performance bonds, etc.

5. Term

- A. KCUSD shall complete installation of portable classrooms on or before RC classes begin in August, 2015 and simultaneously in August, 2016
- B. KCUSD will provide alternate classroom space for the Academy should installation of the portable classrooms not be completed in ample time for RC classes to begin in August, 2015 and simultaneously in August, 2016
- C. The term of the license agreement portable classrooms shall be for three (3) years or until the completion of the permanent RCMHS campus in August, 2018

LICENSE AGREEMENT - RMCHS PERMANENT FACILITY

This License Agreement is entered into by and between Reedley College (RC) and Kings Canyon Unified School District (KCUSD), State Center Community College District (SCCCD), on behalf of Reedley College campus is the owner of the property. KCUSD desires to establish a permanent facility for the Reedley Middle College High School (RMCHS) by August, 2018. KCUSD desires the right to place the permanent building(s) upon the SCCCD, Reedley College campus property to accommodate approximately 400-600 students identified in a Needs Assessment. RC desires to grant to KCUSD a non-exclusive license for access to, from, on, over, and through the RC campus property for the purpose of construction, installation, and operation of the permanent building(s) for the Reedley Middle College High School program described in this MOU. In exchange for this license, KCUSD shall convey all its right, title, and interests in the permanent buildings to State Center Community College District (SCCCD) in the event that the buildings are ever vacated by RMCHS. SCCCD will retain ownership for the life of the permanent structure, should this event occur.

1. License

A. KCUSD shall have the right to design and construct permanent building(s) on the RC campus that provide adequate space for existing and expanded student growth as identified in the Needs Assessment, with the prior written approval of SCCCD.

- B. KCUSD shall have the right to include office space, food services, and restroom facilities within the permanent building construction
- C. KCUSD shall have the right to include a parking lot sufficient to staff and student needs
- D. SCCCD, RC shall provide site for permanent RMCHS permanent structures as described and depicted in the Site Map/Diagram attached as Exhibit "A."
- E. SCCCD shall be given the opportunity to review and approve construction drawings and specifications prior to DSA submittal
- F. KCUSD selection of architects shall be subject to approval by SCCCD
- G. SCCCD and RC shall be included in all construction meetings and any discussions on proposed change orders during the life of the project
- H. SCCCD shall be responsible for issues related to traffic flow

2. Costs

- A. KCUSD Shall be responsible for all costs associated with the design and construction of the permanent building(s) to be placed on the Reedley College campus, including but not limited to all design costs, purchase of portables, approval by the Department of State Architect (DSA), all site work (including landscaping, paths of travel, ADA requirements, power and data, infrastructure tie ins), inspection and testing
- B. KCUSD shall be responsible for all maintenance costs to support the ongoing needs of the permanent building(s)
- C. KCUSD shall be responsible for all custodial costs to support the ongoing needs of the staff and students utilizing the permanent building(s)
- D. KCUSD shall be responsible for all operating costs necessary to support the permanent building(s)
- E. KCUSD shall be responsible for all costs associated with the construction of a parking lot ample to meet the needs of all RMCHS staff and students
- F. KCUSD, at its sole costs an expense shall ensure its construction, installation, and operations on the SCCCD, RC property comply with all applicable governmental laws, rules, statutes and regulations, relating to such activities. This obligation includes, but is not limited to, ensuring that any construction contractors hired by KCUSD comply with all applicable public works construction requirements such as payment of prevailing wage, provision of payment and performance bonds, etc.

3. Term

- A. KCUSD shall complete construction of the permanent building(s) on or before RC classes begin in August, 2018
- B. KCUSD will provide alternate classroom space for the fourth Senior class of the Academy should the construction of the permanent building(s) not be completed in ample time for RC classes to begin in August, 2018

Insurance and Liability

1. Insurance: SCCCD and KCUSD agree to provide and maintain, at their own expense, a program of insurance covering the activities and operations of their respective officers, agents and employees hereunder. Such programs of insurance shall include, but are not

- limited to, comprehensive general liability and professional liability. The general liability insurance shall have a minimum coverage of \$1,000,000; the occurrence and \$3,000,000 in the aggregate. Upon written request, either party shall provide the other with a certificate evidencing such coverage.
- 2. Indemnity: SCCCD and KCUSD shall save, hold each other harmless and defend each other against any and all liability claims, costs, of whatever kind and nature for damage, injury to or death of any person or persons, including without limitation, personal injury or death of a student admitted to or studying under the terms of this memorandum of Understanding, resulting in whole or part for the negligent acts or omissions of their respective employees, agents or representatives.

General Provisions

- 1. "As Is" Condition. KCUSD accepts the licenses contained herein subject to the "As Is," "Where Is" condition of the RC property and subject to any condition that may exist, without any representation or warranty by the SCCCD. KCUSD acknowledges and agrees that the SCCCD makes no representations or warranties, express or implied, as to the RC property except as specifically set forth in this agreement. KCUSD has conducted all inspections of the RC property to its full and complete satisfaction and acknowledges that it will be using the RC property with full knowledge of any and all conditions of the RC property. KCUSD hereby assumes the risk that certain conditions may exist on the RC property and hereby releases the District of and from any and all claims, actions, demands, rights, damages, costs or expenses that might arise out of or in connection with any such condition of the RC property.
- 2. <u>Title to RC property</u>. The Parties agree that fee title to the RC property shall at all times remain fully vested in the SCCCD. KCUSD shall neither file, record, nor permit the recording or filing of, any lien, including any mechanics or other lien(s), claim(s) or encumbrance(s) of any nature with respect to the licenses set forth herein or any portion of the RC property, nor shall KCUSD use or permit to be used any portion of the RC property, or such licenses, to be used as security for any transaction of any kind. KCUSD shall immediately remove any lien(s), claim(s) or encumbrance(s) of any kind, including any security obligation of any nature, which KCUSD causes or permits to be filed or recorded against any portion of the RC property. KCUSD shall be liable to the SCCCD for all costs, damages, reasonable attorneys' fees, and any amounts expended in defending any proceedings or in the payment of any of said liens or claims or any judgment obtained therefor pursuant to the indemnification provisions of this agreement.
- 3. These agreements solely sets forth the contractual rights of the parties and does not create any other rights of action as a result of this agreement. Additionally, each party agrees that it shall be responsible for the negligence of its own officers, officials, employees and agents, and that neither party shall be considered the other's agent. This agreement is for the time period specified above and is renewable, upon mutual agreement. This agreement shall not create any rights in any third parties, specifically any students participating in the program.

The only parties to this agreement are Kings Canyon Unified School District on behalf of Reedley Middle College High School and Reedley College.

IN WITNESS WHEREOF, the parties hereto have executed this MOU and License Agreements on the dates set forth below.

STATE CENTER COMMUNITY COLLEGE DISTRICT

KINGS CANYON UNIFIED SCHOOL DISTRICT

By: Juan Garza

Superintendent

675 West Manning Ave.

Reedley, CA 93654

By: Edwin Eng

Vice Chancellor, Finance and Administration

1525 E. Weldon Ave.

Fresno, CA 93704

REEDLEY COLLEGE

By: Sandra Caldwell

President

995 N. Reed Ave.

Reedley, CA 93654

EXHIBI**®A** - MOU PAGE 15-10

EXHIBIT "B" PLANNING DOCUMENTS, SCHEMATIC DIAGRAMS











NEW HIGH SCHOOL CAMPUS

REEDLEY MIDDLE COLLEGE HIGH SCHOOL 995 N. REED AVE. REEDLEY, CA 93564



integrated designs

by SOMAM, Inc.

ARCHITECTURE • ENGINEERING • INTERIOR DESIGN PROJECT MANAGEMENT

Phone (559)436-0881 • www.integrateddesigns.com

DESIGN DEVELOPMENT PHASE SUBMISSION

REEDLEY MIDDLE COLLEGE HIGH SCHOOL KINGS CANYON UNIFIED SCHOOL DISTRICT

TABLE OF CONTENTS

| Cover Sheet | 0 |
|--------------------------|----|
| Table of Contents | 1 |
| Design Philosophy | 2 |
| Vicinity Map | 3 |
| Site Plan - Existing | 4 |
| Site Plan | 5 |
| Floor Plan - 1st Floor | |
| Floor Plan - 2nd Floor | 7 |
| Roof Plan | |
| North Elevation | 9 |
| West Elevation | 10 |
| Plaza Elevation | 11 |
| Section | 12 |
| Perspective Entry | 13 |
| Sketches | 14 |
| Site Utilities | 15 |
| Security Fence | 16 |
| Cost Estimate & Schedule | 17 |



675 W. Manning Ave Reedley, CA 93654 (559) 305-7010





GOV. BOARD & TABLE OF CONTENTS

DESIGN PHILOSOPHY

Integrated Designs has been retained by the Kings Canyon Unified School District to provide Architectural/Engineering services for the new Reedley Middle College High School. This facility will need to be designed within the guidelines established by the Department of Education and incorporate the District's mission and vision:

"...to provide a bridge from school to career utilizing learning experiences and interests through access to appropriate community college courses, internships and service learning projects. The mission is to assist students in the successful completion of high school while concurrently completing coursework that earns college credit."

Description of Project

| 8 Classroom @ 960 φ each | 7,680 sf | |
|--|----------|-----------|
| 1 Technology Lab @ 1,200 φ each | 1,200 sf | |
| Administration (3 offices, conference, recept., sec., staff work, etc) | 1,550 sf | |
| Ancillary Service (lounge, toilet, hallway, elev., stairs, etc) | 7,804 sf | |
| Lunch Shelter | 1,038 sf | |
| Quick Cafe | 400 sf | |
| Total Building Area | | 19,672 sf |

Description of Property

- Site Area: 0.94 Acres ± Existing Horticultural Area leveled - completed by KCUSD
- CEQA completed by KCUSD
- Site Approval by Department of Education completed by KCUSD
- Site Utilities within 200' radius

- FEMA Location not in recognized Flood Zone completed by Kings River Conservation District
- Dam Inundation completed by KCUSD
- Topographical ALTA Survey Completed by Provost and Pritchard
- GeoHazard Report Completed by Provost and Pritchard
- Geo Technical Report completed by BSK Associates

Reedley Middle Callege High School

Shared Facilities (utilizing existing Reedley College facilities)

- Standard Essential Facilities Library, Gym, Multi-purpose, PE Playfields, Classrooms, Lab, not identified in independent education program.
- Non-essential Facilities Student Activity Center, Book Store, etc.
- Student/Staff Parking, Bicycle Parking
- Parents drop off area
- Bus drop off area
- Service road, Fire truck access

Self Contained/Independent Use (Limited use by Kings Canyon Unified School Students only)

- ADA accessibility within Independent Campus elevation, ramp, handicap parking, etc.
- Administration Building
- Classrooms/ Technology Lab
- Separate Quick Café
- Utility Meters water, power, gas, data comm. (TV, Tel.), irrigation water; connection/hook-up fees for sewer, storm water
- Fire water, hydrants upgrade water pressure per Fire Chief requirements
- Security system fencing, gates, lock system, surveillance (camera, intrusion, etc.)
- Building & grounds maintenance/operation services (janitorial, etc.)
- Landscape and irrigation.

Architectural Features

- All classrooms are identical in size so a standard module building system could be established.
- All classrooms will have LED energy efficient light fixtures, power and data/comm. outlets, work counter and storage cabinets, markerboard, projector and screen.
- The central plaza is to overlook the existing tree shaded area east of the project site.
- The western-most classrooms will overlook the vista and tree lined riverbank.
- All finishes will be specified with maintenance considerations.
- The Central Plaza will be bordered by brick pylons and clear, lexan glass panels for the ability to overlook into the adjacent shaded trees area.
- The Plaza will have a Quick Café that will provide convenient food service, landscape and concrete benches to create a friendly, campus environment.
- An asphalt basketball court and grass area is planned in the future classroom expansion.
- For security purpose, the campus will have perimeter fencing and a main entry gate adjacent to the administration.
- The structural system will incorporate noncombustible material, Type II construction with steel beams and columns.
- The mechanical system will be designed for maximum flexibility. Each classroom, as well as the administration, will have its own rooftop unit and thermostat controls.

On behalf of Integrated Designs, by SOMAM, inc. we would like to thank KCUSD and SCCCCD for the opportunity to design this high school facility on the Reedley College campus and to prepare this Design Package for your review and approval.



675 W. Manning Ave Reedley, CA 93654 (559) 305-7010






DESIGN PHILOSOPHY



integrated designs







VICINITY PLAN

REEDLEY MIDDLE COLLEGE HIGH SCHOOL 995 N. REED AVE. REEDLEY, CA 93564



by SOMAM, Inc. ARCHITECTURE • ENGINEERING • INTERIOR DESIGN PROJECT MANAGEMENT

Phone (559)436-0881 • www.integrateddesigns.com

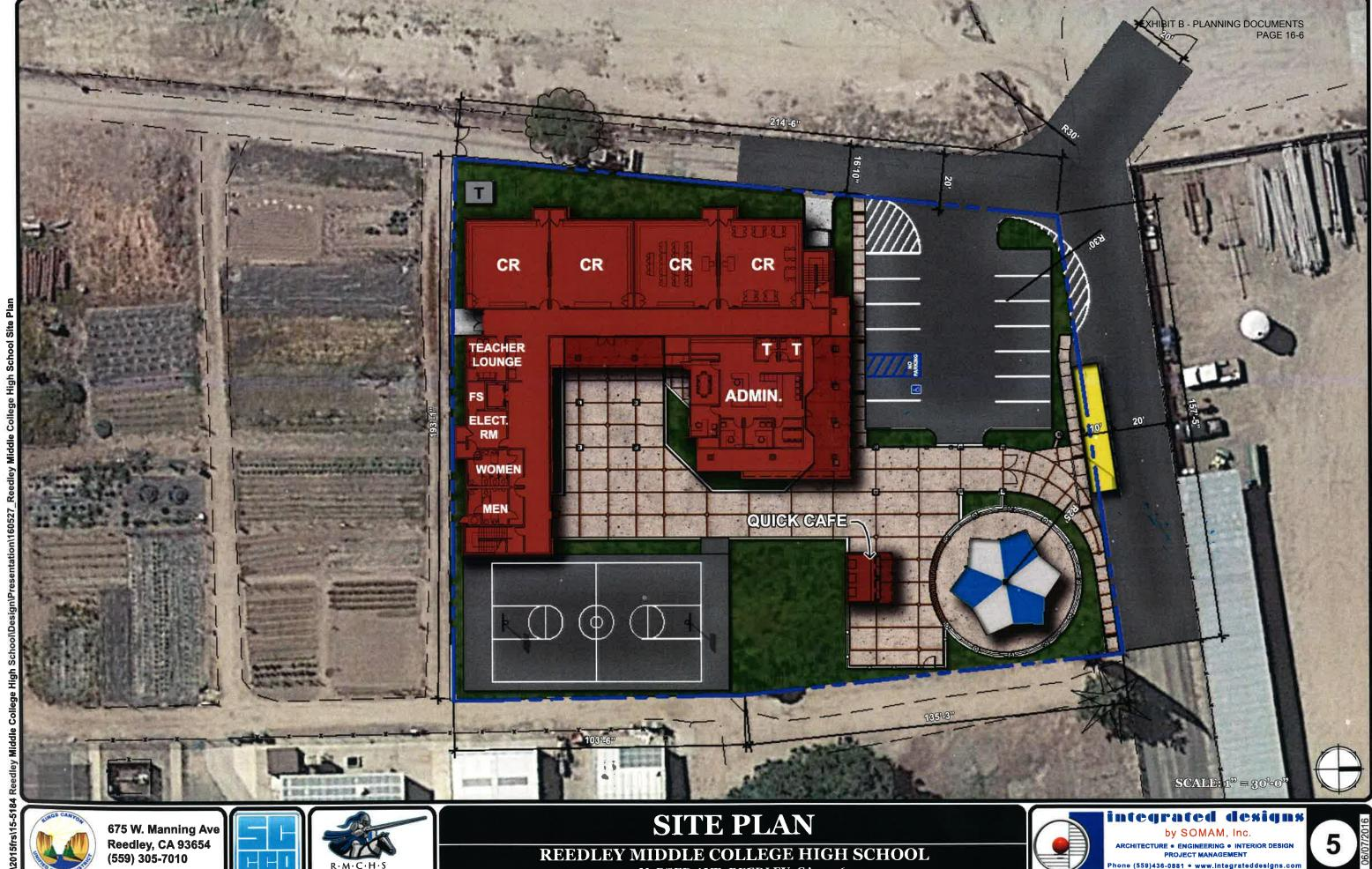


REEDLEY MIDDLE COLLEGE HIGH SCHOOL

995 N. REED AVE. REEDLEY, CA 93564

ARCHITECTURE • ENGINEERING • INTERIOR DESIGN PROJECT MANAGEMENT

hone (559)436-0881 • www.integrateddesigns.com



REEDLEY MIDDLE COLLEGE HIGH SCHOOL

995 N. REED AVE. REEDLEY, CA 93564

R·M·C·H·S

STAIRWELL CLASSROOM CLASSROOM CLASSROOM CLASSROOM HALL **TEACHERS** VENDING MACHINES_ LOUNGE ADMINISTRATION ELEVATOR ELEVATOR MACHINE ROOM HALL ELECT. **ROOM** WOMEN'S_ 30'-0" 40'-6" MEN'S TOILET STAIRWELL

FUTURE CONSTRUCTION

130'-0"

30'-0"

30'-0"

30'-0"

30'-0"

10'-0"

SCALE: 1'' = 20' - 0''



675 W. Manning Ave Reedley, CA 93654 (559) 305-7010





FLOOR PLAN - 1st FLOOR





SCALE: 1'' = 20' - 0''



675 W. Manning Ave Reedley, CA 93654 (559) 305-7010











Pin Calculation of the Color of



675 W. Manning Ave Reedley, CA 93654 (559) 305-7010









8







NORTH ELEVATION

995 N. REED AVE. REEDLEY, CA 93564



integrated designs

by SOMAM, Inc.

ARCHITECTURE • ENGINEERING • INTERIOR DESIGN Phone (559)436-0881 • www.integrateddesigns.com







WEST ELEVATION

995 N. REED AVE. REEDLEY, CA 93564







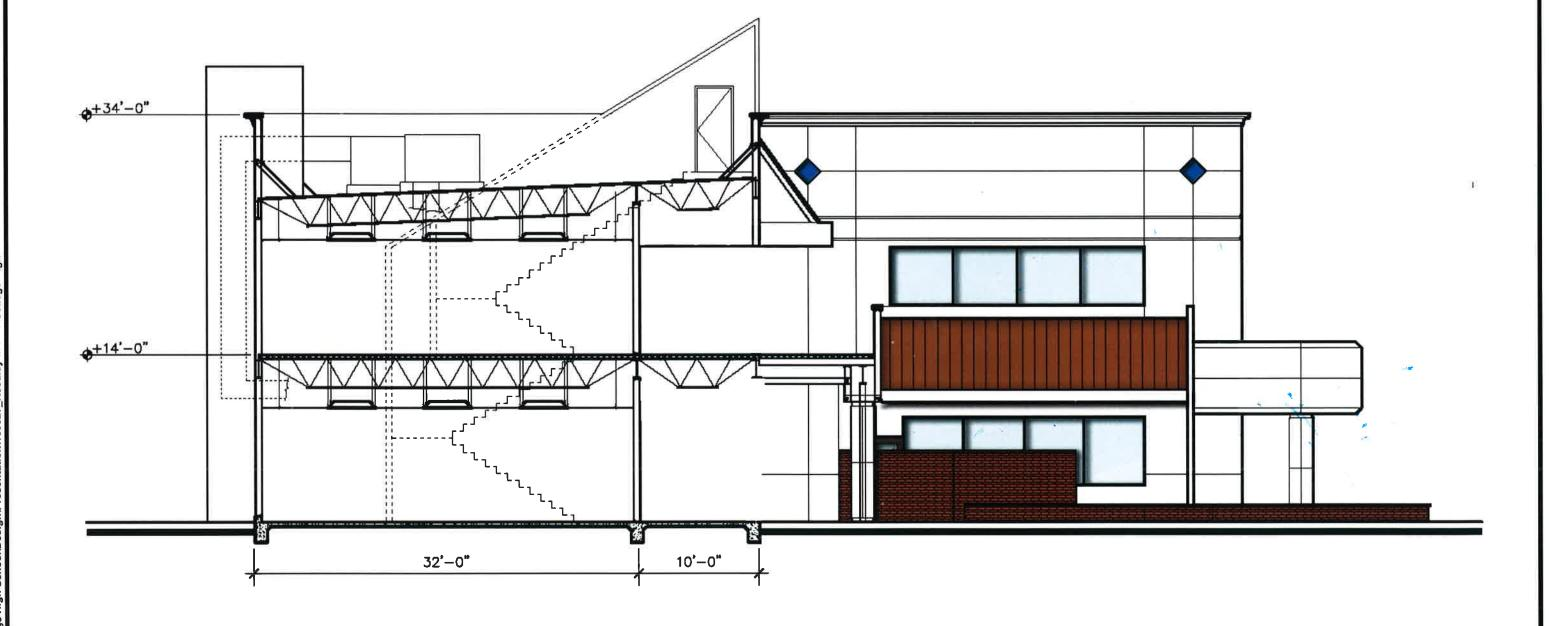
PLAZA ELEVATION



integrated designs

by SOMAM, Inc.

ARCHITECTURE ● ENGINEERING ● INTERIOR DESIGN PROJECT MANAGEMENT Phone (559)436-0881 ● www.integrateddesigns.com









SECTION

ARCHITECTURE • ENGINEERING • INTERIOR DESIGN
PROJECT MANAGEMENT
Phone (559)436-0881 • www.integrateddesigns.com









PERSPECTIVE ENTRY

REEDLEY MIDDLE COLLEGE HIGH SCHOOL 995 N. REED AVE. REEDLEY, CA 93564



by SOMAN, no.

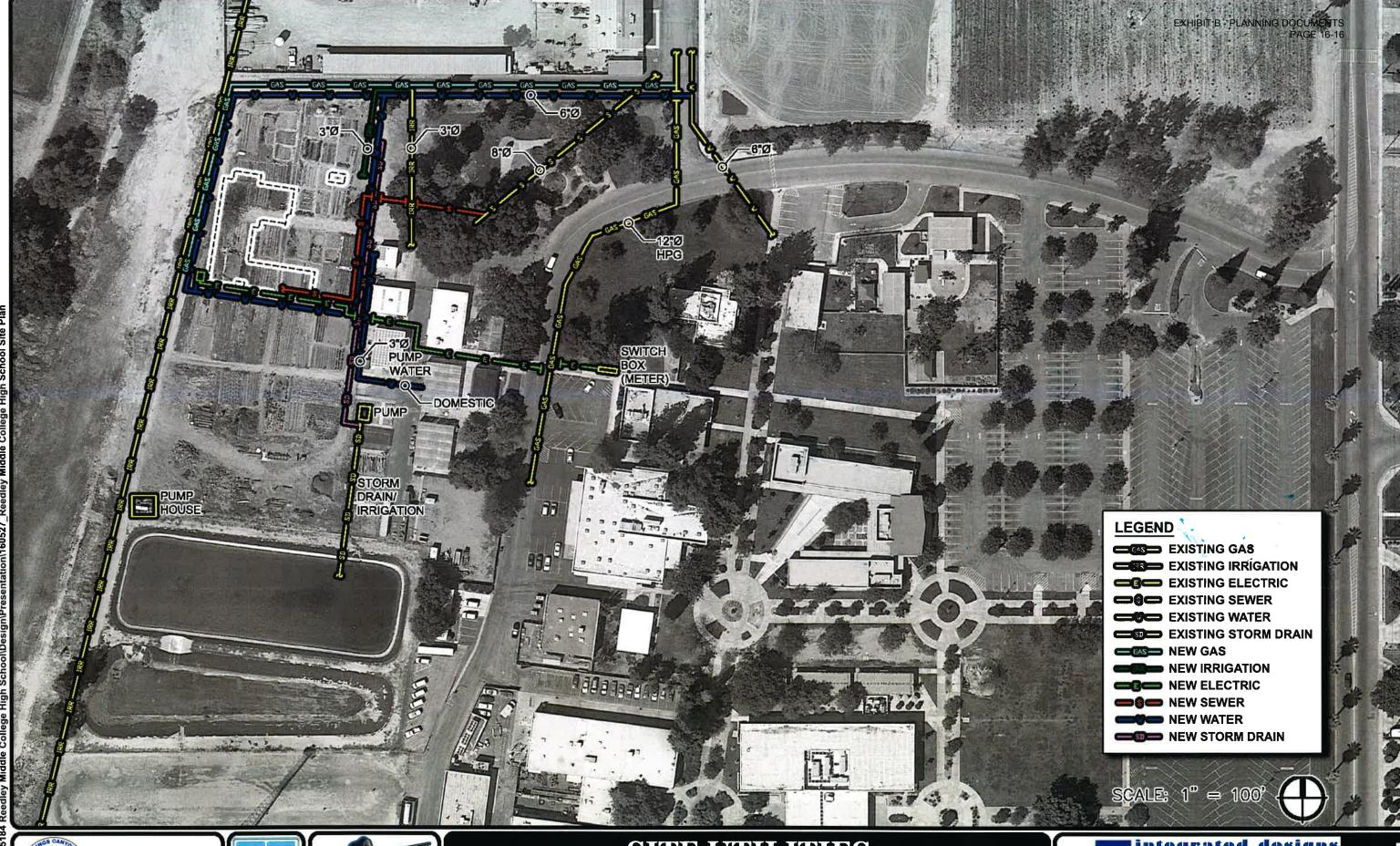
ARCHITECTURE • ENGINEERING • INTERIOR DESIGN PROJECT MANAGEMENT

Reedley, CA 93654 (559) 305-7010





Phone (559)436-0881 • www.integrateddesigns.com









SITE UTILITIES

REEDLEY MIDDLE COLLEGE HIGH SCHOOL 995 N. REED AVE. REEDLEY, CA 93564



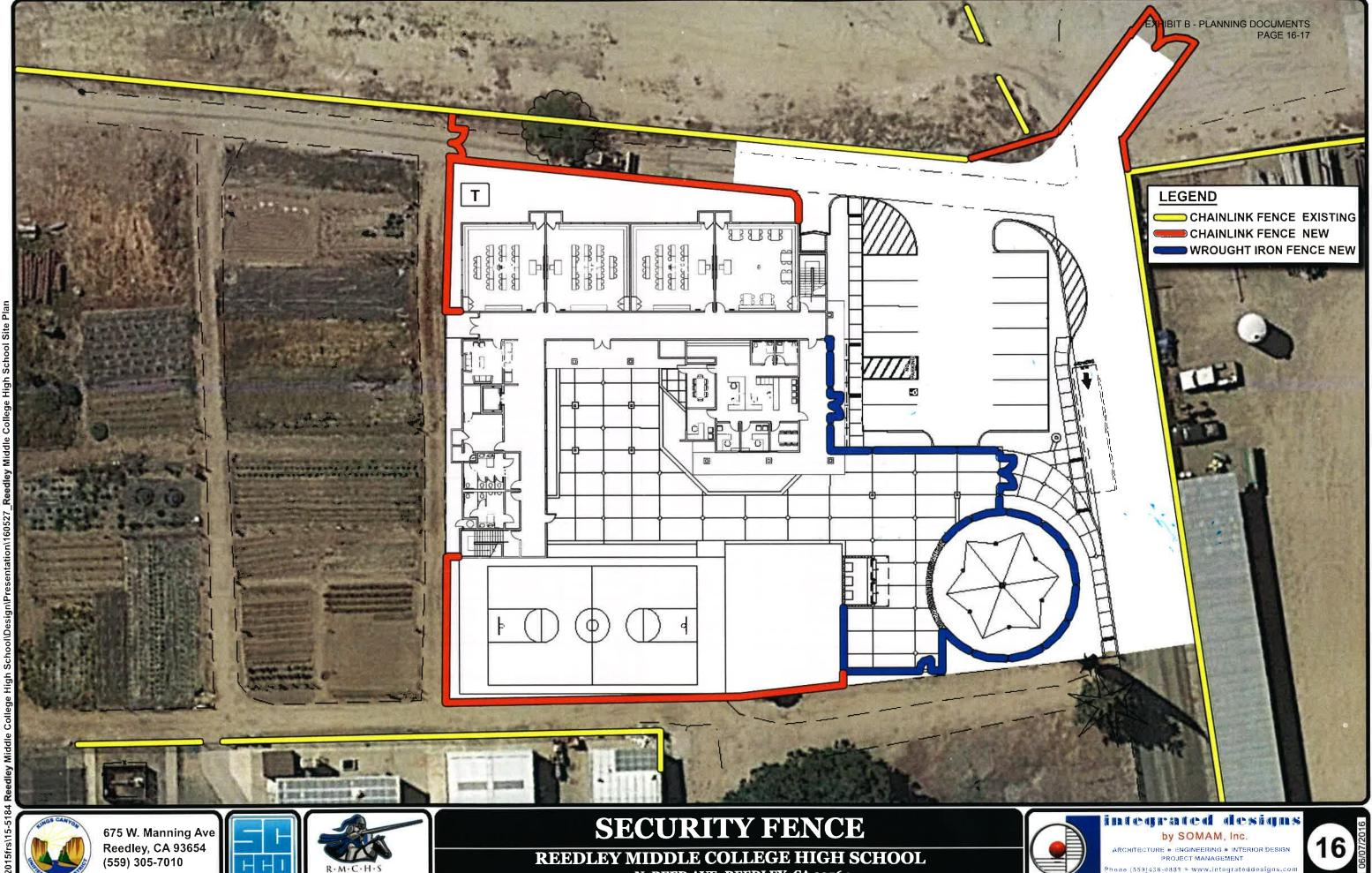
integrated designs

by SOMAM, Inc.

ARCHITECTURE • ENGINEERING • INTERIOR DESIGN PROJECT MANAGEMENT

Phone (559)436-0881 • www.integrateddesigns.com





REEDLEY MIDDLE COLLEGE HIGH SCHOOL

995 N. REED AVE. REEDLEY, CA 93564

ARCHITECTURE . ENGINEERING . INTERIOR DESIGN

PROJECT MANAGEMENT

REEDLEY MIDDLE COLLEGE HIGH SCHOOL

PROBABLE PROJECT COST

PROJECT SCHEDULE

| Construction Cost Includes: Building Cost, Permits, Site Cost, Utilities, Meters, Contractor's OH & Profit | | | Schematic Phase 4-14-16 | | Design Phase 5-25-16 | |
|---|--|-------------|----------------------------|-------------|-------------------------|--|
| | | | Total | | Total | |
| Building Cost | 1st Floor 9,473 sf | \$2,140,491 | | \$2,103,132 | | |
| | 2nd Floor 9,198 sf | \$2,213,622 | | \$2,071,169 | | |
| | Covered OH 1,544 sf | \$82,912 | | \$147,361 | | |
| | Elev & Enclosure | \$177,000 | | \$165,749 | | |
| | Lunch Shelter (fabric) | \$166,745 | | \$185,272 | | |
| | Quick Café (Permanent/DSA Approved) | 0 | | \$130,867 | | |
| | | | \$4,780,770 | | \$4,803,550 | |
| Off Site | Renovate exist Service Rd. | \$146,400 | | \$162,098 | | |
| | Hammerhead Service Rd. | 0 | | \$30,860 | | |
| | | | \$146,400 | - | \$192,958 | |
| Service Site | Cut, fill, compact/grading | \$112,202 | | \$114,334 | | |
| | Storm Drain | \$120,000 | | \$161,543 | | |
| | | | \$232,202 | | \$275,877 | |
| Site Utilities | Sewer, water, gas, power, data | \$177,682 | | \$185,100 | | |
| | Utility connection/meter | 155,000 | | \$108,279 | | |
| | | | \$332,682 | | \$293,379 | |
| General Site | Plaza, parking, fence, landscape etc. | \$841,062 | | \$869,160 | | |
| | Basketball court | 0 | | \$44,461 | | |
| | | | \$841,062 | | \$913,621 | |
| Probable Const | ruction Cost | | \$6,333,116 | | \$6,479,385 | |
| Soft Cost | Incl. A/E fee, Inspector, Survey, Testing , DSA, | | | | | |
| | CDE, Furniture/ Equipment/ Contingency | | | | \$1,400,236 | |

| | Table 1 |
|-----------|---------------|
| ase | November 201 |
| 5 | December 201 |
| | January 201 |
| | February 201 |
| Total | March 201 |
| | April 201 |
| | May 201 |
| | June 201 |
| | July 20: |
| | August 20: |
| | September 20: |
| 4,803,550 | October 20: |
| | November 20: |
| | December 201 |
| \$192,958 | January 201 |
| | February 20: |
| | March 201 |
| \$275,877 | April 20: |
| | May 20: |
| | June 201 |
| \$293,379 | July 201 |
| | August 201 |
| | September 201 |
| \$913,621 | October 201 |
| | November 201 |
| 6,479,385 | December 201 |
| 1,400,236 | |
| | |

| | Project Scope | Schematic Design | Design Phase | Construction Doc/Spec | DSA Plan Check Back Check | Bid Phase | Construction Phase |
|----------------|---|---------------------|-------------------|-----------------------|------------------------------|-----------|-----------------------|
| November 2015 | | | | | | | |
| December 2015 | | | | | | | |
| January 2016 | | | | | | | |
| February 2016 | | | | | | | |
| March 2016 | 123 | | | | | | |
| April 2016 | | 1234 | | | | | |
| May 2016 | | 10000 | | <u>e</u> | | | |
| June 2016 | | | 1234 | -6 | | | |
| July 2016 | | | | 8 | | | |
| August 2016 | | | | -8 | | | |
| September 2016 | | | | 1234 | | | |
| October 2016 | | | | 6699 | - (5) | | |
| November 2016 | | | | | (5) | | |
| December 2016 | | | | | _(5) | | |
| January 2017 | | | | Back Check | | | |
| February 2017 | | | | | 123 | | |
| March 2017 | | | | | | | |
| April 2017 | | | | | 1 | 12345 | |
| May 2017 | | | L L | | 1 | , | |
| June 2017 | Legend | -X- | | | Ya. | - F | |
| July 2017 | | | | | | | |
| August 2017 | | | | | | | |
| September 2017 | | | SCCCD Administrat | | | | |
| October 2017 | 22 | | SCCCD Governing E | | ĺ | | Barrier March |
| November 2017 | S Review/Value Engineering by CM @ Risk Contractors | | | | | | |
| December 2017 | | | | 5 | | | |
| | · · · · · · · · · · · · · · · · · · · | | | | | A 11 2047 | 00006 |

April 2017 12345

TOTAL PROBABLE COST:

\$7,879,621

675 W. Manning Ave Reedley, CA 93654 (559) 305-7010





COST EST. / PROJECT SCHEDULE

EXHIBIT "C"

DEFERRED MAINTENANCE SCHEDULE

Building Component

Date of Replacement

1. HVAC Systems

August 3, 2044 (or sooner, but the units should be no older than 10 years on August 3, 2045)

2. Roofing Systems

August 3, 2044 (or sooner, but the roof should be no older than 10 years on August 3, 2045)

3. Exterior Painting

Paint no less than every 12 years.

STATE CENTER COMMUNITY COLLEGE DISTRICT 1525 E. Weldon Fresno, California 93704

PRESENTED TO BOARD OF TRUSTEES

DATE: August 2, 2016

SUBJECT: Update to Consideration to Authorize Agreement

ITEM NO. 16-100G

for Architectural and Engineering Professional Services, Center for Advanced Manufacturing Addition, Madera Community College Center

EXHIBIT: None

Background:

At the June 14, 2016, meeting, the Board of Trustees tabled agenda item 16-31, Consideration to Authorize Agreement for Architectural Services and Engineering Professional Services, Center for Advanced Manufacturing Addition (CAM), Madera Community College Center. The board requested this item be brought back for further discussion and consideration at the August 2016 board meeting.

Since the June 2016 board meeting, the district has issued a Request for Qualifications (RFQ) for architectural services. When the RFQ process is complete, the administration intends to return to the board with a recommendation to award the architectural services agreement for the CAM Building Addition project.

Recommendation:

No action is recommended at this time. The administration intends to return to the board with a recommendation to authorize an architectural agreement for the Center for Advanced Manufacturing Addition project at Madera Community College Center when the RFQ process is complete.

STATE CENTER COMMUNITY COLLEGE DISTRICT 1525 E. Weldon

Fresno, California 93704

PRESENTED TO BOARD OF TRUSTEES DATE: August 2, 2016

SUBJECT: Consideration to Adopt Resolution Certifying ITEM NO. 16-39

All Proceedings in the June 7, 2016, General

Obligation Bond Election

EXHIBIT: Resolution No. 2016.20,

Statement of Results from Fresno, Kings, Madera, and Tulare Counties

Background:

The Board of Trustees previously adopted a resolution requesting that Fresno, Madera, Kings, and Tulare counties each call an election for general obligation bonds to be held on June 7, 2016. The bond election was held and conducted for the purpose of voting a measure for the issuance of bonds in the amount of \$485,000,000. As a result of the election, the Board of Trustees finds, determines, and certifies as follows:

- a) that an entry be made upon the minutes of the meeting that the bond measure has been approved by more than 55% of the votes cast at the bond election;
- b) that all proceedings of the district in connection with the bond election have been accomplished according to law; and
- c) that the secretary of the board is hereby requested to deliver a copy of this resolution with the statement of results to the Fresno County Superintendent of Schools and the Clerk of the Board of Supervisors of each of the counties.

Recommendation:

In accordance with Board Policy 6100, administration recommends the Board of Trustees adopt Resolution 2016.20, Certifying to the Board of Supervisors of Fresno, Madera, Kings, and Tulare Counties All Proceedings in the June 7, 2016, General Obligation Bond Election.

STATE CENTER COMMUNITY COLLEGE DISTRICT RESOLUTION NO. 2016.20

RESOLUTION OF THE BOARD OF TRUSTEES OF THE STATE CENTER COMMUNITY COLLEGE DISTRICT ENTERING ELECTION RESULTS INTO THE MINUTES AND CERTIFYING TO THE BOARD OF SUPERVISORS OF FRESNO, MADERA, KINGS AND TULARE COUNTIES ALL PROCEEDINGS IN THE JUNE 7, 2016 GENERAL OBLIGATION BOND ELECTION

WHEREAS, the Board of the State Center Community College District (the "District") previously adopted a resolution requesting Fresno, Madera, Kings and Tulare Counties (the "Counties") to call an election for general obligation bonds (the "Bond Election") to be held on June 7, 2016; and

WHEREAS, such resolution was duly delivered to the Registrars of Voters/County Clerk-Recorder of the Counties; and

WHEREAS, notice of the Bond Election was duly given; and

WHEREAS, on June 7, 2016, the Bond Election was duly held and conducted for the purpose of voting a measure for the issuance of bonds of the District in the amount of \$485,000,000 ("Measure C"); and

WHEREAS, the Board of the District has received from the Counties' Registrars of Voters/County Clerk-Recorders the Canvass Certificate and Official Statement of Results (the "Canvass") of the Bond Election; and

WHEREAS, it appears from the Canvass, a copy of which is attached hereto as Exhibit "A," that more than fifty-five percent of the votes cast on Measure C were in favor of issuing the aforementioned bonds.

NOW, THEREFORE, THE BOARD OF THE STATE CENTER COMMUNITY COLLEGE DISTRICT DOES HEREBY FIND, DETERMINE AND CERTIFY AS FOLLOWS:

- Section 1. That entry be made upon the minutes of the meeting that Measure C has been approved by more than fifty-five percent of the votes cast at the Bond Election.
- Section 2. That all proceedings of the District in connection with the Bond Election have been accomplished according to law.

Section 3. That the Secretary of the Board is hereby requested to deliver a copy of this Resolution with the Canvass to the Counties' Superintendents of Schools and the Clerks of the Board of Supervisors.

ADOPTED, SIGNED AND APPROVED this 2nd day of August, 2016.

| | BOARD OF THE STATE CENTER COMMUNITY COLLEGE DISTRICT | |
|---------|---|--|
| ATTEST: | President | |
| | Secretary | |

| STATE OF CALIFORNIA | |
|--------------------------|---|
| |)ss |
| FRESNO COUNTY |) |
| | |
| | |
| I, | , do hereby certify that the foregoing Resolution No. |
| 2016.20 was duly adopted | by the Board of the State Center Community College District at a |
| • • | e 2nd day of August, 2016 and that it was so adopted by the following |
| _ | e 2nd day of August, 2010 and that it was so adopted by the following |
| vote: | |
| | |
| AYES: | NOES: ABSENT: |
| | |
| | |
| | |
| | |
| | Ву: |
| | Secretary |
| | 3 |

EXHIBIT A Canvass and Statement of Results

(attached)

STATEMENT OF VOTES CAST AT THE PRESIDENTIAL PRIMARY ELECTION HELD ON JUNE 7, 2016 IN THE

STATE CENTER COMMUNITY COLLEGE DISTRICT COUNTY OF FRESNO STATE OF CALIFORNIA

CERTIFICATE OF COUNTY CLERK TO RESULTS OF THE CANVASS

| STATE OF CALIFORNI | (A) |
|--------------------|------|
| |) ss |
| County of Fresno |) |

I, BRANDI L. ORTH, County Clerk/Registrar of Voters of the County of Fresno, State of California, do hereby certify that pursuant to the provisions of Section 15301 et seq of the Elections Code of the State of California, I did canvass the returns of the vote cast in the State Center Community College District, County of Fresno, at the election held on June 7, 2016, for the Local Measure submitted to the vote of the voters, and that the Statement of the Vote Cast, to which this certificate is attached, shows the whole number of votes cast in the said city and in each of the respective precincts therein, and that the totals of the respective columns and the totals shown for the measures are full, true and correct.

WITNESS my hand and Official Seal this 1st day of July, 2016.

BRANDI L. ORTH County Clerk/Registrar of Voters

Date:07/01/16

Presidential Primary Election

SOVC For B20 0 State Center Community College, All Counters, Measure C

TURN OUT

Date: 07/01/16

Time: 11:19:50
Page: I of 62

| | | TURN OUT | | |
|--------------------|-------------|------------|------------|-----------------------|
| | | | | 1 |
| | | | | |
| | Reg. Voters | Cards Cast | 1 | % |
| | | | | Turnout |
| | | | | |
| Jurisdiction Wide | | + | | |
| 0000014 | | | | |
| Polling | 76 | | 124 | 16.17% |
| VBM Total | 76 | | 245 369 | 31.94% 48.11% |
| 0000015 | 69 | 250 | 507 | 10.1170 |
| Polling | 157 | | 199 | 12.64% |
| VBM Total | 157 | | 456 655 | 28.97% 41.61% |
| 0000016 | 137 | (cf) | 055 | 41,0176 |
| Polling | 122 | | 207 | 16.95% |
| VBM | 122 | | 344 | 28.17% |
| Total 0000017 | 122 | :1 | 551 | 45.13% |
| Polling | 153 | 2 | 240 | 15.67% |
| VBM | 153 | 2 | 354 | 23.11% |
| Total | 153 | 2 | 594 | 38.77% |
| 0000018 Polling | 123 | :0 | 167 | 13.58% |
| VBM | 123 | | 222 | 18.05% |
| Total | 123 | 0 | 389 | 31.63% |
| 0000019 | 121 | 0 | 150 | 12.000/ |
| Polling VBM | 121 121 | | 156 224 | 12.89% 18.51% |
| Total | 121 | | 380 | 31,40% |
| 0000020 | | | | |
| Polling VBM | 120 120 | | 148 199 | 12.27% 16.50% |
| Total | 120 | | 347 | 28.77% |
| 0000021 | | | | CONTRACTOR CONTRACTOR |
| Polling | 144 | | 196 | 13.59% |
| VBM Total | 144 | | 391 587 | 27.12% 40.71% |
| 0000022 | 1:678.3 | ** | 507 | 30.71.70 |
| Polling | 82 | | 74 | 9.00% |
| VBM | 82 | | 178 | 21.65% |
| Total 0000023 | 82 | .2 | 252 | 30.66% |
| Polling | 90 | 3 | 114 | 12.62% |
| VBM | 90 | | 239 | 26.47% |
| Total 0000024 | 90 | 3 | 353 | 39.09% |
| Polling | 105 | 9 | 186 | 17.56% |
| VBM | 105 | | 190 | 17.94% |
| Total | 105 | 9 | 376 | 35.51% |
| 0000025 Polling | 128 | 2 | 149 | 11.62% |
| VBM | 128 | | 370 | 28.86% |
| Total | 128 | | 519 | 40.48% |
| 0000026 | | | 0.1 | 10.050/ |
| Polling VBM | 66 | | 81 208 | 12.25% 31.47% |
| Total | 66 | | 289 | 43.72% |
| 0000027 | | | | |
| Polling | 104 | | 134 | 12.82% |
| VBM Total | 104 104 | | 298 432 | 28.52% 41.34% |
| 0000028 | 104 | J | 734 | 71.34/0 |
| Polling | 90 | | 160 | 17.78% |
| VBM | 90 | | 214 | 23.78% |
| Total 0000029 | 90 | U | 374 | 41.56% |
| Polling | 41 | 8 | 76 | 18.18% |

Presidential Primary Election B20 0 State Center Community College, All Counters, Measure C TURN OUT Date:07/01/16 Time:11:19:50 Page:2 of 62 Page:2 of 62

SOVC For

| | i | TURN OUT | | | |
|--------------------|-------------|--------------------|------------|------------------|--|
| | | | | | |
| | | | | | |
| | Reg. Voters | Cards Cast | 1 | % | |
| | | | | Turnout | |
| | | | | | |
| VBM | | 418 | 100 | 23.92% | |
| Total | | 418 | 176 | 42.11% | |
| 0000030 | | | | 22323 | |
| Polling VBM | | 381 381 | 53 90 | 13.91% 23.62% | |
| Total | | 381 | 143 | 37.53% | |
| 0000031 | | | | - 100,000 | |
| Polling | | 331 | 66 | 19.94% | |
| VBM Total | | 331 331 | 152 | 25.98% 45.92% | |
| 0000032 | | 331 | 132 | 43.92% | |
| Polling | 1. | 367 | 259 | 18.95% | |
| VBM | | 367 | 357 | 26.12% | |
| Total | 1 | 367 | 616 | 45.06% | |
| 0000033 Polling | | 824 | 154 | 18,69% | |
| VBM | | 824 — | 148 | 17.96% | |
| Total | | 824 | 302 | 36.65% | |
| 0000034 | | | | | |
| Polling | | 776 | 153 | 19.72% | |
| VBM Total | | 776 776 | 337 | 23.71% 43.43% | |
| 0000035 | | 770 | 221 | 43.43.70 | |
| Polling | | 718 | 121 | 16.85% | |
| VBM | | 718 | 201 | 27.99% | |
| Total | | 718 | 322 | 44.85% | |
| 0000036 Polling | - | 956 | 183 | 19.14% | |
| VBM | | 956 | 284 | 29.71% | |
| Total | | 956 | 467 | 48.85% | |
| 0000037 | | | | | |
| Polling VBM | | 287 2 87 | 273 455 | 21.21% 35.35% | |
| Total | | 287 | 728 | 56.57% | |
| 0000038 | | | 720 | 20.0170 | |
| Polling | | 908 | 132 | 14,54% | |
| VBM | | 908 | 139 | 15.31% | |
| Total 0000039 | | 908 | 271 | 29.85% | |
| Polling | | 685 | 86 | 12.55% | |
| VBM | | 685 | 106 | 15.47% | |
| Total | 0.0 | 685 | 192 | 28.03% | |
| 0000040 | 61 | 602 | 120 | 20.0694 | |
| Polling VBM | | 693 693 | 100 | 20.06% 14.43% | |
| Total | | 693 | 239 | 34.49% | |
| 0000041 | | | | 180.278 | |
| Polling | | 706 | 146 | 20.68% | |
| VBM | | 706 | 198 | 28.05% | |
| Total 0000042 | | 706 | 344 | 48.73% | |
| Polling | 10 | 011 | 183 | 18.10% | |
| VBM | | 011 | 224 | 22.16% | |
| Total | 10 | 011 | 407 | 40.26% | |
| 0000043 | | 702 | 0.1 | 10.000 | |
| Polling VBM | | 702 702 | 91 125 | 12.96% 17.81% | |
| Total | | 702 | 216 | 30.77% | |
| 0000044 | | | _10 | 30.17.79 | |
| Polling | 7.0 | 297 | 178 | 13.72% | |
| VBM | | 297 | 374 | 28.84% | |
| Total 0000045 | 12 | 297 | 552 | 42.56% | |

Statement of Votes Cast Presidential Primary Election

Date:07/01/16 Time:11:19:50 Page:3 of 62

SOVC For B20 0 State Center Community College, All Counters, Measure C

| | | TURN OUT | | Ī |
|--------------------|-------------|------------|------------|------------------|
| | | | | |
| | | | 77947 | |
| | Reg. Voters | Cards Cast | | % Turnout |
| | | | | Turnout |
| | | | | |
| Polling VBM | | 27 | 156 | 16.83% |
| Total | |)27)27 | 178 334 | 19.20% 36.03% |
| 0000046 | | | (45,50.1) | 501 |
| Polling | | 751 | 118 | 15.71% |
| VBM Total | | 751 751 | 166 284 | 22.10% 37.82% |
| 0000047 | · · · · · | (Tr. 8) | | 57.0270 |
| Polling | | 316 | 97 | 11.89% |
| VBM Total | | 316 | 224 | 15.56% 27.45% |
| 0000048 | ° | 10 | 224 | 27.4370 |
| Polling | 6 | 520 | 120 | 19.35% |
| VBM | | 20 | 112 | 18.06% |
| Total 0000049 | 6 | 520 | 232 | 37.42% |
| Polling | 10 | 70 | 209 | 19.53% |
| VBM | | 70 | 203 | 18.97% |
| Total | 10 | 70 | 412 | 38.50% |
| 0000050 Polling | 10 | 104 | 179 | 17.83% |
| VBM | | 004 | 280 | 27.89% |
| Total | 10 | 104 | 459 | 45.72% |
| 0000051 | | 176 | 7/ | 0.700/ |
| Polling VBM | | 176 176 | 76 161 | 9.79% 20.75% |
| Total | | 76 | 237 | 30.54% |
| 0000052 | | | | |
| Polling VBM | | 36 | 117 184 | 11.29% 17.76% |
| Total | | 36 | 301 | 29.05% |
| 0000053 | | | | |
| Polling | | 89 | 113 | 10.38% |
| VBM Total | | 89 | 179 292 | 16.44% 26.81% |
| 0000054 | | | 272 | 20.0170 |
| Polling | | 26 | 127 | 12.38% |
| VBM | | 26 | 165 | 16.08% |
| Total 0000055 | 10 | 26 | 292 | 28.46% |
| Polling | 12 | 43 | 174 | 14.00% |
| VBM | | 43 | 338 | 27.19% |
| Total | 12 | 43 | 512 | 41.19% |
| 0000056 Polling | 3 | 21 | 37 | 11.53% |
| VBM | | 21 | 105 | 32.71% |
| Total | 3 | 21 | 142 | 44.24% |
| 0000057 Polling | | 20 | 150 | 17.03% |
| VBM | | 28 28 | 158 174 | 18.75% |
| Total | | 28 | 332 | 35.78% |
| 0000058 | | | 62 | |
| Polling VBM | | 389 389 | | 15.94% |
| Total | | 89 | 120 | 30.85% 46.79% |
| 0000059 | .550 | | 0.000 | 5-05-thts=30 A5 |
| Polling | | 810 | | 15.06% |
| VBM Total | | 10 | 153 275 | 18.89% 33.95% |
| 0000060 | 8 | 10 | 213 | 33.9370 |
| Polling | | 69 | 145 | 16.69% |
| VBM | | 69 | 287 | 33.03% |
| Total | 8 | 69 | 432 | 49.71% |

Date:07/01/16

| | | TURN OUT | | Ī |
|--------------------|-------------|------------|------------|------------------|
| | | | | |
| | D 11. | la ra | ar | 0.4 |
| | Reg. Voters | Cards Cast | | % Turnout |
| | | | | |
| 0000061 | | | | |
| Polling | | 38 | 184 | 24.93% |
| VBM Total | | 38 | 218 402 | 29.54% 54.47% |
| 0000062 | | | | |
| Polling VBM | | 84 84 | 188 293 | 17,34% 27,03% |
| Total | | 84 | 481 | 44.37% |
| 0000063 | 10 | 0.00 | 176 | 17.500/ |
| Polling VBM | | 06 06 | 176 145 | 17.50% 14.41% |
| Total | | 06 | 321 | 31.91% |
| 0000064 Polling | | 77 | 83 | 12,26% |
| VBM | | 77 | 173 | 25.55% |
| Total | | 77 | 256 | 37.81% |
| 0000065 Polling | 9 | 49 | 173 | 18.23% |
| VBM | | 49 | 153 | 16.12% |
| Total | 9 | 49 | 326 | 34.35% |
| 0000066 Polling | 10 | 30 | 166 | 16.12% |
| VBM | 10 | 30 | 120 | 11.65% |
| Total 0000067 | 10 | 30 | 286 | 27.77% |
| Polling | 6 | 99 | 173 | 24.75% |
| VBM | | 99 | 126 | 18.03% |
| Total 0000068 | 6 | 99 | 299 | 42.78% |
| Polling | 10 | 58 | 210 | 19.85% |
| VBM Total | | 58 | 259 | 24.48% |
| 0000069 | 10 | 58 | 469 | 44.33% |
| Polling | | 44 | 99 | 15.37% |
| VBM Total | | 44 44 | 117 216 | 18.17% 33.54% |
| 0000070 | 0 | 44 | 210 | 33,3470 |
| Polling | | 81 | 63 | 9.25% |
| VBM Total | | 81 | 191 254 | 28.05% 37.30% |
| 0000071 | | 200 | | 5,150,10 |
| Polling | | 24 | 91 | 17.37% |
| VBM Total | | 24 24 | 238 | 28.05% 45.42% |
| 0000072 | | | | |
| Polling VBM | | 55 55 | 139 201 | 21.22% 30.69% |
| Total | | 55 | 340 | 51.91% |
| 0000073 | | 0.5 | 400 | 0.050 |
| Polling VBM | | 97 97 | 129 258 | 9.95% 19.89% |
| Total | | 97 | 387 | 29.84% |
| 0000074 | 10 | 0.0 | 1.40 | 10.040/ |
| Polling VBM | | 98 98 | 142 219 | 10.94% 16.87% |
| Total | | 98 | 361 | 27.81% |
| 0000075 Polling | 11 | 13 | 138 | 12.40% |
| VBM | 1.1 | 13 | 372 | 33.42% |
| Total | V1 | 13 | 510 | 45.82% |
| 0000076 Polling | 5 | 70 | 67 | 11.75% |
| VBM | | 70 | 137 | 24.04% |

Date:07/01/16

| | TURN | TUO |
|--------------------|--------------------|--------------------------|
| | | |
| | Reg. Voters Card | ls Cast % |
| | Reg. voters Care | Turnout |
| | | |
| Total | 570 | 204 35.79% |
| 0000077 Polling | 365 | 51 13,97% |
| VBM | 365 | 133 36.44% |
| Total 0000078 | 365 | 184 50.41% |
| Polling | 1017 | 162 15.93% |
| VBM Total | 1017 | 455 44.74% 617 60.67% |
| 0000079 | 10(7 | 017 00,0776 |
| Polling | 595 | 94 15.80% |
| VBM Total | 595 595 | 196 32.94% 290 48.74% |
| 0800000 | | |
| Polling VBM | 1104 1104 | 233 21.11% 379 34.33% |
| Total | 1104 | 612 55.43% |
| 0000081 | 001 | 140 16 5404 |
| Polling VBM | 901 901 | 149 16.54% 302 33.52% |
| Total | 901 | 451 50.06% |
| 0000082 Polling | 754 | 120 15.92% |
| VBM | 754 | 257 34.08% |
| Total 0000083 | 754 | 377 50.00% |
| Polling | 885 | 125 14.12% |
| VBM | 885 | 318 35.93% |
| Total 0000084 | 885 | 443 50.06% |
| Polling | 795 | 155 19.50% |
| VBM_ Total | 795 795 | 297 37.36% 452 56.86% |
| 0000085 | 193 | 432 30,8070 |
| Polling | 1013 | 181 17.87% |
| VBM Total | 1013 | 356 35.14% 537 53.01% |
| 0000086 | | 1045011 (104504151011 |
| Polling VBM | 1312 1312 | 243 18.52% 470 35.82% |
| Total | 1312 | 713 54.34% |
| 0000088 | 576 | 64 11 110/ |
| Polling VBM | 576 576 | 64 11.11% 222 38.54% |
| Total | 576 | 286 49.65% |
| 0000089 Polling | 1455 | 186 12.78% |
| VBM | 1455 | 269 18.49% |
| Total 0000090 | 1455 | 455 31.27% |
| Polling | 1119 | 135 12,06% |
| VBM | 1119 | 255 22.79% |
| Total 0000091 | 1119 | 390 34.85% |
| Polling | 723 | 135 18.67% |
| VBM Total | 723 723 | 163 22.54% 298 41.22% |
| 0000092 | 123 | 270 41.22% |
| Polling | 968 | 114 11.78% |
| VBM Total | 968 | 190 19.63% 304 31.40% |
| 0000093 | 3.25 | G-2007 15:00 55 25 |
| Polling | 1224 | 178 14.54% |

| | | | | ment of Votes Cast Date:07/01/16 Time:11:19:50 |
|--------------------|-------------|--------------|--------------------------|--|
| | | | | ntial Primary Election Page:6 of 62 |
| | SOVC For | | te Center | Community College, All Counters, Measure C |
| | | TURN OUT | | |
| | | | | |
| | Reg. Voters | Cards Cast | 1% | |
| | | | Turnout | |
| 1/03.4 | | 1004 | 211 27 26 | |
| VBM Total | | 1224 1224 | 341 27.86% 519 42.40% | |
| 0000094 Polling | | 800 | 117 14.63% | |
| VBM | | 800 | 187 23.38% | |
| Total 0000095 | | 800 | 304 38.00% | |
| Polling | | 1350 | 216 16.00% | |
| VBM Total | | 1350 1350 | 361 26.74% 577 42.74% | |
| 0000096 Polling | | 1323 | 190 14.36% | |
| VBM | | 1323 | 274 20.71% | |
| Total 0000097 | | 1323 | 464 35.07% | |
| Polling | | 1228 | 167 13.60% | |
| VBM_ Total | | 1228 1228 | 207 16.86% 374 30.46% | |
| 0000098 | | 482 | | |
| Polling VBM | | 482 | 62 12,86% 136 28,22% | |
| Total 0000099 | | 482 | 198 41.08% | |
| Polling | | 1243 | 185 14.88% | |
| VBM Total | | 1243 | 417 33.55% 602 48.43% | |
| 0000100 Polling | | 251 | 29 11,55% | |
| VBM | | 251 | 100 39.84% | |
| Total 0000101 | | 251 | 129 51.39% | |
| Polling | | 822 | 140 17.03% | |
| VBM Total | | 822 822 | 216 26.28% 356 43.31% | |
| 0000102 Polling | | 1261 | 222 17.61% | |
| VBM | | 1261 | 438 34.73% | |
| Total 0000103 | | 1261 | 660 52.34% | |
| Polling | | 636 | 153 24.06% | |
| VBM Total | | 636 | 179 28.14% 332 52.20% | |
| 0000104 Polling | | 1129 | | |
| VBM | | 1129 | 332 29.41% | |
| Total 0000105 | | 1129 | 558 49.42% | |
| Polling | | 1390 | 212 15.25% | |
| VBM Total | | 1390 1390 | 460 33.09% 672 48.35% | |
| 0000106 | | | | |
| Polling VBM | | 1154 1154 | 205 17.76% 350 30.33% | |
| Total 0000107 | | 1154 | 555 48.09% | |
| Polling | | 1174 | 166 14.14% | |
| VBM Total | | 1174 | 429 36.54% 595 50.68% | |
| 0000108 | | | | |
| Polling VBM | | 1475 1475 | 238 16.14% 528 35.80% | |
| Total 0000109 | | 1475 | 766 51.93% | |

Statement of Votes Cast Presidential Primary Election

Date:07/01/16

| .81% .09% .90% .72% .90% .62% .74% .90% .64% |
|--|
| .81% .09% .90% .72% .90% .62% .74% .90% .64% |
| .09% .90% .72% .90% .62% .74% .90% .64% |
| .09% .90% .72% .90% .62% .74% .90% .64% |
| .90% .72% .90% .62% .74% .90% .64% |
| .90% .62% .74% .90% .64% |
| .90% .62% .74% .90% .64% |
| .62% .74% .90% .64% |
| .90% .64% |
| .90% .64% |
| .64% |
| 7 <u>58</u> 000 |
| |
| 68% |
| .20% .88% |
| 0070 |
| .95% |
| .99% .93% |
| ,9370 |
| .41% |
| .14% |
| .55% |
| .06% |
| 29% |
| 35% |
| .33% |
| 27% |
| .60% |
| .99% |
| 50% |
| 49% |
| |
| .99% .12% |
| 11% |
| |
| 27% |
| 61% 88% |
| 2000 |
| 23% |
| 78% |
| 01% |
| 39% |
| 45% |
| 84% |
| 81% |
| 70% |
| 51% |
| 7/19/ |
| 74% 28% |
| 02% |
| |
| 5.00/10 |
| 17% 44% |
| |

Date:07/01/16

Presidential Primary Election

SOVC For B20 0 State Center Community College, All Counters, Measure C

TURN OUT

Time:11:19:50
Page:8 of 62

| | TURN OUT | | | |
|--------------------|--------------------------|------------|-------------------|--|
| | | | | |
| | | | | |
| | Reg. Voters Cards Cast | 1 | % | |
| | reg, votois Cards Cast | | Turnout | |
| | | | Turnout | |
| V | | | | |
| 0000125 | | | | |
| Polling | 569 | 115 | 20.21% | |
| VBM | 569 | 127 | 22.32% | |
| Total | 569 | 242 | 42.53% | |
| 0000126 Polling | 994 | 132 | 13.28% | |
| VBM | 994 | 132 | 13.28% | |
| Total | 994 | 271 | 27.26% | |
| 0000127 | TO THE | | 200 | |
| Polling | 645 | 110 | 17.05% | |
| VBM | 645 | 141 | 21.86% | |
| Total | 645 | 251 | 38.91% | |
| 0000128 | 422 | 70 | 10.4004 | |
| Polling | 422 | 78 57 | 18.48% | |
| VBM Total | 422 422 | 57 135 | 13.51% | |
| 0000129 | 722 | 133 | 31.3770 | |
| Polling | 889 | 172 | 19,35% | |
| VBM | 889 | 171 | 19.24% | |
| Total | 889 | 343 | 38.58% | |
| 0000130 | | | | |
| Polling | 671 | 101 | 15.05% | |
| VBM | 671 | 134 | 19.97% | |
| Total 0000131 | 671 | 235 | 35.02% | |
| Polling | 884 | 159 | 17.99% | |
| VBM | 884 | 233 | 26.36% | |
| Total | 884 | 392 | 44.34% | |
| 0000132 | | | | |
| Polling | 521 | 72 | 13.82% | |
| VBM | 521 | 83 | 15.93% | |
| Total | 521 | 155 | 29.75% | |
| 0000133 Polling | 721 | 130 | 18.03% | |
| VBM | 721 | 180 | 24.97% | |
| Total | 721 | 310 | 43.00% | |
| 0000134 | | | 1 1 1 1 1 1 1 1 1 | |
| Polling | 809 | 177 | 21.88% | |
| VBM | 809 | 206 | 25.46% | |
| Total | 809 | 383 | 47.34% | |
| 0000135 | 746 | | 15 150/ | |
| Polling VBM | 746 746 | 113 | 15.15% 20.91% | |
| Total | 746 | 156 269 | 36.06% | |
| 0000136 | 740 | 207 | 30.0076 | |
| Polling | 1089 | 135 | 12.40% | |
| VBM | 1089 | 232 | 21.30% | |
| Total | 1089 | 367 | 33.70% | |
| 0000137 | | | | |
| Polling | 742 | 96 | 12.94% | |
| VBM | 742 165 2 | | 22.24% | |
| Total 0000138 | 742 | 261 | 35.18% | |
| Polling | 821 | 1/12 | 17.42% | |
| VBM | | | 23.75% | |
| Total | 821 | 338 | 41.17% | |
| 0000139 | | | | |
| Polling | 644 | 101 | 15.68% | |
| VBM | 644 | 135 | 20.96% | |
| Total | 644 | 236 | 36.65% | |
| 0000140 | 050 | 100 | 11/0/07 | |
| Polling | 958 | 106 | 11.06% | |
| VBM | 958 | 189 | 19.73% | |

Statement of Votes Cast Presidential Primary Election

Date:07/01/16 Time:11:19:50 Page:9 of 62

SOVC For B20 0 State Center Community College, All Counters, Measure C

| | TURN OUT | | | |
|--------------------|--------------------------|--------------------------|--|--|
| | | | | |
| | | | | |
| | Reg. Voters Cards Cast | 1% | | |
| | Trops votors | Turnout | | |
| | | | | |
| | | 205 20 500 | | |
| Total 0000141 | 958 | 295 30.79% | | |
| Polling | 1005 | 137 13.63% | | |
| VBM | 1005 | 196 19.50% | | |
| Total | 1005 | 333 33.13% | | |
| 0000142 | | | | |
| Polling | 858 | 155 18.07% | | |
| VBM Total | 858 858 | 178 20.75% 333 38.81% | | |
| 0000143 | 636 | 333 36,6176 | | |
| Polling | 842 | 112 13.30% | | |
| VBM | 842 | 178 21.14% | | |
| Total | 842 | 290 34.44% | | |
| 0000144 Polling | 616 | 98 15.91% | | |
| VBM | 616 | 114 18.51% | | |
| Total | 616 | 212 34.42% | | |
| 0000145 | 00000 | manus Nativillano | | |
| Polling | 522 | 86 16.48% | | |
| VBM | 522 | 84 16.09% | | |
| Total 0000146 | 522 | 170 32,57% | | |
| Polling | 558 | 98 17.56% | | |
| VBM | 558 | 155 27.78% | | |
| Total | 558 | 253 45.34% | | |
| 0000147 | | 105 10 500/ | | |
| Polling VBM | 920 920 | 125 13.59% 171 18.59% | | |
| Total | 920 | 296 32.17% | | |
| 0000148 | 720 | 270 3211770 | | |
| Polling | 1253 | 133 10.61% | | |
| VBM | 1253 | 233 18.60% | | |
| Total 0000149 | 1253 | 366 29.21% | | |
| Polling | 532 | 63 11.84% | | |
| VBM | 532 | 52 9.77% | | |
| Total | 532 | 115 21.62% | | |
| 0000150 | | 12000 | | |
| Polling | 1098 | 193 17.58% | | |
| VBM Total | 1098 1098 | 198 18.03% 391 35.61% | | |
| 0000151 | 1076 | 371 33.0170 | | |
| Polling | 802 | 112 13.97% | | |
| VBM | 802 | 149 18.58% | | |
| Total | 802 | 261 32.54% | | |
| 0000152 Polling | 1088 | 165 15.17% | | |
| VBM | 1088 | 206 18.93% | | |
| Total | 1088 | 371 34.10% | | |
| 0000153 | | | | |
| Polling | 926 | 148 15.98% | | |
| VBM Total | 926 926 | 205 22.14% 353 38.12% | | |
| 0000154 | 720 | 333 30,1270 | | |
| Polling | 845 | 156 18.46% | | |
| VBM | 845 | 145 17.16% | | |
| Total | 845 | 301 35.62% | | |
| 0000155 Polling | 277 | 34 12.27% | | |
| VBM | 277 | 32 11.55% | | |
| Total | 277 | 66 23.83% | | |
| 0000156 | | | | |
| Polling | 525 | 54 10.29% | | |
| | | | | |

Statement of Votes Cast Presidential Primary Election B20 0 State Center Community College, All Counters, Measure C Date:07/01/16 Time:11:19:50 Page:10 of 62

SOVC For

| | | TURN OUT | | |
|-----------------------|--|--------------------|------------|------------------|
| | | | | |
| | | Ē. | 1 | |
| | Reg. Voters | Cards Cast | | % Turnout |
| | | | | Turriout |
| VBM | | 525 | (2) | 12.760/ |
| Total | | 525 525 | 121 | 12.76% 23.05% |
| 0000157 | | | | 48000 |
| Polling VBM | | 791 791 | 82 157 | 10.37% |
| Total | | 791 | 239 | 19.85% 30.21% |
| 0000158 | | | | III COL |
| Polling VBM | The second secon | 963 9 63 | 88 178 | 9.14% 18.48% |
| Total | | 963 | 266 | 27.62% |
| 0000159 | | 214 | 100 | 1.5 (666) |
| Polling VBM | | 814 814 | 126 147 | 15.48% 18.06% |
| Total | | 814 | 273 | 33,54% |
| 0000160 | | (42 | | 11 6601 |
| Polling VBM | | 543 543 | 75 110 | 11.66% 17.11% |
| Total | | 543 | 185 | 28.77% |
| 0000161 | | 20.4 | | 10.000/ |
| Polling VBM | | 324 324 | 45 66 | 13.89% 20.37% |
| Total | | 324 | 111 | 34.26% |
| 0000162 | | 205 | 2.5 | 44.0499 |
| Polling VBM | 2.00 | 327 327 | 36 41 | 11,01% 12,54% |
| Total | | 327 | 77 | 23.55% |
| 0000163 | | 17 | 1.61 | 10.7104 |
| Polling VBM | 10.0 | 317 3 17 | 161 176 | 19.71% 21.54% |
| Total | | 317 | 337 | 41.25% |
| 0000164 | | .52 | 156 | 10.000/ |
| Polling VBM | | 353 353 | 156 137 | 18.29% 16.06% |
| Total | | 353 | 293 | 34.35% |
| 0000165 | 10 | 112 | 107 | 10.1004 |
| Polling VBM | 1779 |)12)12 | 187 168 | 18.48% 16.60% |
| Total | |)12 | 355 | 35.08% |
| 0000166 | | 500 | 1.40 | 0.1 7004 |
| Polling VBM | | 582 582 | 148 110 | 21.70% 16.13% |
| Total | | 582 | 258 | 37.83% |
| 0000167 | | .05 | 110 | 16.0604 |
| Polling VBM | | 595 5 95 | 113 | 16.26% 16.26% |
| Total | | 595 | 226 | 32.52% |
| 0000168 | | 101 | 110 | 10.51 |
| Polling VBM | | 381 381 — — | 112 | 12.71% 12.49% |
| Total | | 881 | 222 | 25.20% |
| 0000169 | | 11.6 | | 1 (2 (2) |
| Polling VBM | | 716 716 | 117 | 16.34% 18.58% |
| Total | | 16 | 250 | 34.92% |
| 0000170 | _ | W2 | | 16 146 |
| Polling VBM | | 762 7 62 | 123 191 | 16,14% 25.07% |
| Total | | 62 | 314 | 41.21% |
| 0000171 | | | | |
| Polling VBM | | 179 1 79 | 172 247 | 17.57% 25.23% |
| Total | | 179 | 419 | 42.80% |
| 0000172 | 1 | | | 202303 |

Presidential Primary Election
SOVC For B20 0 State Center Community College, All Counters, Measure C

TURN OUT

Date:07/01/16
Time:11:19:50
Page:11 of 62

TURN OUT

| | | TURN OUT | | |
|------------------|-------------|-------------------|------------|------------------|
| | | | | |
| | Reg. Voters | Cards Cast | 1 | % |
| | | | | Turnout |
| Polling | | 810 | 158 | 10.519/ |
| VBM | | 810 | 194 | 19.51% 23.95% |
| Total | | 810 | 352 | 43.46% |
| 0000173 | | | | |
| Polling VBM | | 776 776 | 154 164 | 19.85% 21.13% |
| Total | | 776 | 318 | 40.98% |
| 0000174 | | | | 1905484 |
| Polling | | 334 | 227 | 17.02% |
| VBM Total | | 334 334 | 421 648 | 31.56% 48.58% |
| 0000175 | 1.5 | 234 | 040 | 40.3070 |
| Polling | | 006 | 172 | 17.10% |
| VBM | | 006 | 349 | 34.69% |
| Total 0000176 | 10 | 006 | 521 | 51.79% |
| Polling | 1; | 329 | 218 | 16.40% |
| VBM | | 329 | 397 | 29.87% |
| Total | 1: | 329 | 615 | 46.28% |
| 0000177 | 1 | 405 | 211 | 15.000/ |
| Polling VBM | | 405 405 | 211 422 | 15.02% 30.04% |
| Total | | 405 | 633 | 45.05% |
| 0000178 | | | | |
| Polling | | 894 | 123 | 13.76% |
| VBM Total | | 894 894 | 186 309 | 20.81% 34.56% |
| 0000179 | · ' | 0.74 | 309 | 34.3070 |
| Polling | | 909 | 144 | 15.84% |
| VBM | | 909 | 269 | 29.59% |
| Total 0000180 | 9 | 909 | 413 | 45.43% |
| Polling | 10 | 027 | 178 | 17.33% |
| VBM | | 027 | 241 | 23.47% |
| Total | 10 | 027 | 419 | 40.80% |
| 0000181 | | 775 | 9.5 | 10.97% |
| Polling VBM | 9.2 | 775 775 | 85 154 | 19.87% |
| Total | | 775 | 239 | 30.84% |
| 0000182 | | | | |
| Polling | | 005 | 160 | 15.92% |
| VBM Total | | 005 | 166 326 | 16.52% 32.44% |
| 0000183 | 1 | 303 | 320 | 32,4470 |
| Polling | | 125 | 215 | 15.09% |
| VBM | | 125 | 481 | 33.75% |
| Total 0000184 | 12 | 425 | 696 | 48.84% |
| Polling | - | 385 | 136 | 15.37% |
| VBM | | 385 | 226 | 25.54% |
| Total | 3 | 385 | 362 | 40.90% |
| 0000185 | | | 0.40 | 1 4 0 000 |
| Polling VBM | | 514 514 | 240 499 | 14.87% 30.92% |
| Total | | 514 | 739 | 45.79% |
| 0000186 | | arzenth | ******** | 00.000 |
| Polling | | 376 | 151 | 17.24% |
| VBM Total | | 376 | 210 361 | 23.97% |
| 0000187 | 1 | 376 | 301 | 41.21% |
| Polling | 10 | 031 | 178 | 17.26% |
| VBM | 1(|)31 | 258 | 25.02% |
| Total | 10 |)31 | 436 | 42.29% |

| | | | State | ement of Votes Cast | Date:07/01/1 |
|-----------------------|-------------|-------------------|--------------------------|---|------------------------------|
| | | | Preside | ntial Primary Election | Time:11:19:: Page:12 of 6 |
| | SOVC For | B20 0 Sta | te Center | Community College, All Counters, Measur | re C |
| | | TURN OUT | | | |
| | | | | | |
| | Reg. Voters | Cards Cast | 1% | | |
| | Keg. Votets | Caids Cast | Turnout | | |
| | - | | | | |
| 0000188 | | | | | |
| Polling VBM | | 1106 1106 | 191 17.279 328 29.669 | | |
| Total | | 1106 | 519 46.939 | | |
| 0000189 Polling | | 962 | 208 21.629 | | |
| VBM | | 962 | 285 29.639 | | |
| Total 0000190 | | 962 | 493 51.25% | 6 | |
| Polling | | 1273 | 226 17.75% | | |
| VBM Total | | 1273 1273 | 400 31.429 626 49.189 | | |
| 0000191 | | | | | |
| Polling VBM | | 777 777 | 144 18.53% 191 24.58% | | |
| Total | | 777 | 335 43,119 | | |
| 0000192 Polling | ľ | 1035 | 187 18.07% | 4 | |
| VBM | | 1035 | 243 23.48% | 0 | |
| Total 0000193 | | 1035 | 430 41.55% | | |
| Polling | | 630 | 65 10,32% | | |
| VBM Total | | 630 | 91 14.449 156 24.769 | | |
| 0000194 | | | | | |
| Polling VBM | | 727 727 | 103 14.17% 164 22.56% | | |
| Total | | 727 | 267 36.739 | | |
| 0000195 Polling | | 617 | 101 16,379 | G | |
| VBM | | 617 | 146 23.669 | 6 | |
| Total 0000196 | | 617 | 247 40.03% | | |
| Polling | | 1117 | 180 16.119 | | |
| VBM Total | | 1117 | 312 27.939 492 44.059 | | |
| 0000197 | | | | | |
| Polling VBM | | 1197 1197 | 186 15.549 340 28.409 | | |
| Total | | 1197 | 526 43,94% | | |
| 0000198 Polling | | 628 | 124 19.75% | 6 | |
| VBM Total | | 628 628 | 158 25.169 282 44.909 | | |
| 0000199 | | | | | |
| Polling VBM | | 967 967 | 180 18.61% 304 31.44% | | |
| Total | | 967 | 484 50.05% | | |
| 0000200 Polling | | 794 | 159 20,03% | | |
| VBM | | 794 | 219 27.58% | | |
| Total 0000201 | | 794 | 378 47,619 | | |
| Polling | | 1366 | 238 17.42% | 5 | |
| VBM Total | | 1366 | 402 29.43% 640 46.85% | | |
| 0000202 | | | | | |
| Polling VBM | | 1341 1341 | 252 18.79% 438 32.66% | | |
| Total | | 1341 | 690 51.45% | | |
| 0000203 Polling | | 860 | 161 18.72% | | |
| VBM | | 860 | 275 31.98% | | |

Statement of Votes Cast Presidential Primary Election

Date:07/01/16

| | 1 | TURN OUT | | Ī |
|--------------------|-----------------|------------|-------------------|------------------|
| | | | | |
| | D W. | lo i o i | - 1 | . |
| | Reg. Voters | Cards Cast | | % Turnout |
| | 1 | | | Tamour |
| Total | 86 | 1 | 436 | 50.70% |
| 0000204 | 80 | V | 430 | 30.70% |
| Polling | 125 | | 232 | 18.55% |
| VBM Total | 125 | | 378 610 | 30.22% 48.76% |
| 0000205 | 123 | • | 010 | 40.7070 |
| Polling | 106 | | 188 | 17.72% |
| VBM Total | 106 | | 273 461 | 25.73% 43.45% |
| 0000206 | 25.8 | | | 5-1-500-11-1-5 |
| Polling VBM | 94 94 | | 144 327 | 15.32% 34.79% |
| Total | 94 | | 471 | 50.11% |
| 0000207 | | | | |
| Polling VBM | 83 83 | | 143 260 | 17.15% 31.18% |
| Total | 83 | | 403 | 48,32% |
| 0000208 | | 0 | 10.4 | 16.1004 |
| Polling VBM | 82 82 | | 134 256 | 16.18% 30.92% |
| Total | 82 | | 390 | 47.10% |
| 0000209 | 000 | n | 1.50 | 15 6007 |
| Polling VBM | 96 ⁻ | | 152 253 | 15.69% 26.11% |
| Total | 96 | | 405 | 41.80% |
| 0000210 | 54 | 0 | 72 | 12 2207 |
| Polling VBM | 54 | | 73 1 32 | 13.32% 24.09% |
| Total | 54 | | 205 | 37.41% |
| 0000211 Polling | 154 | 1 | 207 | 13.43% |
| VBM | 154 | | 488 | 31.67% |
| Total | 154 | 1 | 695 | 45.10% |
| 0000212 Polling | 1276 |) | 206 | 16.22% |
| VBM | 127 | 0 | 392 | 30.87% |
| Total 0000213 | 127 |) | 598 | 47.09% |
| Polling | 660 |) | 119 | 18.03% |
| VBM | 66 | 0 | 180 | 27.27% |
| Total 0000214 | 660 |) | 299 | 45.30% |
| Polling | 1214 | 1 | 233 | 19.19% |
| VBM | 1214 | | 374 | 30.81% |
| Total 0000215 | 1214 | 1 | 607 | 50.00% |
| Polling | 89 | 7 | 185 | 20.62% |
| VBM | 89 | | 215 | 23.97% |
| Total 0000216 | 89 | / | 400 | 44.59% |
| Polling | 60: | 5 | 91 | 15.04% |
| VBM | 60: | | 204 | 33.72% |
| Total 0000217 | 60: |) | 295 | 48.76% |
| Polling | 903 | | 143 | 15.84% |
| VBM Total | 903 | | 424 | 31.12% |
| 0000218 | 903 | , | 424 | 46.95% |
| Polling | 824 | | 200 | 24.27% |
| VBM Total | 824 | | 244 444 | 29.61% 53.88% |
| 0000219 | 624 | т | 774 | 33.0070 |
| Polling | 1050 |) | 142 | 13.52% |

| | | | | | ment of Votes Cast | Date:07/01/16 Time:11:19:51 |
|--------------------|-------------|-------------------|------------|------------------|---|--------------------------------|
| | | | | | ntial Primary Election | Page:14 of 62 |
| | SOVC For | | te C | enter | Community College, All Counters, Measur | e C |
| | | TURN OUT | | | | |
| | | | | | | |
| | Reg. Voters | Cards Cast | | % | | |
| | | | | Furnout | | |
| VBM | | 1050 | 345 | 32.86% | | |
| Total | | 1050 | 487 | 46.38% | | |
| 0000220 Polling | | 827 | 108 | 13.06% | | |
| VBM Total | | 827 827 | 254 362 | 30.71% 43.77% | | |
| 0000221 | | | | | | |
| Polling VBM | | 755 755 | 108 249 | 14,30% 32,98% | | |
| Total 0000222 | | 755 | 357 | 47.28% | | |
| Polling | | 1592 | 217 | 13.63% | | |
| Total | | 1592 1592 | 558 775 | 35.05% 48.68% | | |
| 0000223 | | | | o consequence | | |
| Polling VBM | | 1372 1372 | 256 456 | 18.66% 33.24% | | |
| Total 0000224 | | 1372 | 712 | 51.90% | | |
| Polling | | 895 | 212 | 23.69% | | |
| VBM Total | | 895 895 | 293 505 | 32.74% 56.42% | | |
| 0000225 Polling | | 1210 | 273 | 22.56% | | |
| VBM | | 1210 | 435 | 35.95% | | |
| Total 0000226 | | 1210 | 708 | 58.51% | | |
| Polling | | 1578 | 268 | 16.98% | | |
| VBM Total | | 1578 1578 | 623 891 | 39.48% 56.46% | | |
| 0000227 Polling | | 906 | 168 | 18.54% | | |
| VBM | | 906 | 250 | 27.59% | | |
| Total 0000228 | | 906 | 418 | 46.14% | | *1 |
| Polling VBM | | 889 889 | 138 273 | 15.52% 30.71% | | |
| Total | | 889 | 411 | 46.23% | | |
| 0000229 Polling | | 892 | 119 | 13.34% | | |
| - VBM Total | | 892 892 | 282 401 | 31.61% 44.96% | | |
| 0000230 | | | | | | |
| Polling VBM | | 866 866 | 147 247 | 16.97% 28.52% | | |
| Total 0000231 | | 866 | 394 | 45.50% | | |
| Polling | | 866 | 158 | 18.24% | | |
| VBM Total | | 866 866 | 435 | 31.99% 50.23% | | |
| 0000232 | | | | | | |
| Polling VBM | | 1523 1523 | 293 462 | 19.24% 30.33% | | |
| Total 0000233 | | 1523 | 755 | 49.57% | | |
| Polling | | 701 | 121 | 17.26% | | |
| Total | | 701 701 | 339 | 31.10% 48.36% | | |
| 0000234 | | | | | | |
| Polling VBM | | 914 914 | 182 269 | 19.91% 29.43% | | |
| Total 0000235 | | 914 | 451 | 49.34% | | |

Statement of Votes Cast
Presidential Primary Election
SOVC For
B20 0 State Center Community College, All Counters, Measure C

TURN OUT

Date:07/01/16
Time:11:19:51
Page:15 of 62

| | | TURN OUT | | | |
|--------------------|-------------|------------|------------|------------------|--|
| | | | | | |
| | Reg. Voters | Cards Cast | | % Turnout | |
| | | | | | |
| Polling VBM | | 965 965 | 193 373 | 20.00% 38.65% | |
| Total | | 965 | 566 | 58.65% | |
| 0000236 | | | | (CANADON) | |
| Polling | | 330 | 244 | 18.35% | |
| Total | | 330 330 | 486 730 | 36.54% 54.89% | |
| 0000237 | | 220 | 150 | 24.0270 | |
| Polling | | 183 | 225 | 19.02% | |
| VBM Total | | 183 | 422 | 35.67% | |
| 0000238 | I.S | 183 | 647 | 54.69% | |
| Polling | | 229 | 186 | 15.13% | |
| VBM | | 229 | 331 | 26.93% | |
| Total 0000239 | 12 | 229 | 517 | 42,07% | |
| Polling | | 999 | 246 | 24.62% | |
| VBM | 1 1 | 999 | 339 | 33.93% | |
| Total | 9 | 999 | 585 | 58.56% | |
| 0000240 Polling | | 354 | 177 | 20,73% | |
| VBM | | 354 354 | 344 | 40.28% | |
| Total | | 354 | 521 | 61.01% | |
| 0000241 | | | | | |
| Polling VBM | | 273 273 | 225 440 | 17.67% 34.56% | |
| Total | | 273 | 665 | 52.24% | |
| 0000242 | | | | | |
| Polling | | 765 | 174 | 22.75% | |
| VBM Total | | 765 765 | 282 456 | 36.86% 59.61% | |
| 0000243 | 1 | 703 | 430 | 37.0170 | |
| Polling | |)28 | 190 | 18.48% | |
| VBM | |)28 | 288 | 28.02% | |
| Total 0000244 | 10 | 028 | 478 | 46.50% | |
| Polling | 9 | 994 | 208 | 20.93% | |
| VBM | | 994 | 306 | 30.78% | |
| Total 0000245 | 9 | 994 | 514 | 51,71% | |
| Polling | 14 | 103 | 256 | 18.25% | |
| VBM | | 103 | 495 | 35.28% | |
| Total | 14 | 103 | 751 | 53.53% | |
| 0000246 Polling | | 976 | 160 | 16.39% | |
| VBM | | 976 | 246 | 25.20% | |
| Total | | 976 | 406 | 41.60% | |
| 0000247 | | | 4.50 | | |
| Polling VBM | | 176 176 | 150 253 | 19.33% | |
| Total | | 776 776 | 403 | 32.60% 51.93% | |
| 0000248 | | | | | |
| Polling | | 307 | 190 | 14,54% | |
| VBM Total | | 307 307 | 376 566 | 28.77% 43.31% | |
| 0000249 | 013 | .07 | 200 | 43.3170 | |
| Polling | 13 | 355 | 270 | 19.93% | |
| VBM | | 355 | 473 | 34.91% | |
| Total 0000250 | 13 | 355 | 743 | 54.83% | |
| Polling | | 939 | 178 | 18.96% | |
| VBM | 9 | 939 | 203 | 21.62% | |
| Total | 9 | 939 | 381 | 40.58% | |

Date:07/01/16

| | TURN OUT | | | |
|--------------------|-------------|--------------------|------------|------------------|
| | | | | |
| | | | | |
| | Reg. Voters | Cards Cast | | % |
| | | | | Turnout |
| | | | | |
| 0000251 | | | | |
| Polling | | 672 | 104 | 15.48% |
| VBM Total | | 5 72 572 | 281 | 26.34% 41.82% |
| 0000252 | ` | 772 | 201 | 41.0270 |
| Polling | | 950 | 211 | 22,21% |
| VBM | | 950 | 220 | 23.16% |
| Total 0000253 | 9 | 950 | 431 | 45.37% |
| Polling | 14 | 114 | 271 | 19.17% |
| VBM | | 114 | 528 | 37.34% |
| Total | 14 | 114 | 799 | 56.51% |
| 0000254 | | CE 1 | 101 | 15 5107 |
| Polling VBM | | 551 5 51 | 101 96 | 15,51% 14.75% |
| Total | | 551 | 197 | 30.26% |
| 0000255 | 24 | | 053.0% | No extende |
| Polling | | 369 | 183 | 21.06% |
| VBM | | 369 | 292 | 33.60% |
| Total 0000256 | 1 | 369 | 475 | 54.66% |
| Polling | | 958 | 191 | 19.94% |
| VBM | | 958 | 247 | 25.78% |
| Total | 9 | 958 | 438 | 45.72% |
| 0000257 | | 225 | 100 | 22.510/ |
| Polling VBM | | 335 335 | 188 284 | 22.51% 34.01% |
| Total | | 335 | 472 | 56.53% |
| 0000258 | 1 | | | 20,7 |
| Polling | |)69 | 206 | 19.27% |
| VBM Total | |)69)69 | 358 564 | 33.49% |
| 0000259 | 10 | 109 | 304 | 52,76% |
| Polling | 7 | 759 | 167 | 22.00% |
| VBM | | 759 | 238 | 31.36% |
| Total | 7 | 759 | 405 | 53.36% |
| 0000260 Polling | 10 |)78 | 212 | 19.67% |
| VBM | 0.40% | 078 | 357 | 33.12% |
| Total | | 78 | 569 | 52.78% |
| 0000261 | | | | |
| Polling | I . | 308 | 17 | 5.52% |
| VBM Total | | 308 | 24 41 | 7.79% 13.31% |
| 0000262 | 1 | ,00 | 71 | 13,3170 |
| Polling | 9 | 952 | 179 | 18.80% |
| VBM | | 952 | 158 | 16.60% |
| Total | 9 | 952 | 337 | 35.40% |
| 0000263 Polling | | 550 | 65 | 10.00% |
| VBM | I . | 550 | 65 | 10.00% |
| Total | | 550 | 130 | 20.00% |
| 0000264 | | | | |
| Polling | | 225 | 215 | 17.55% |
| VBM Total | | 225 | 318 533 | 25.96% 43.51% |
| 0000265 | 12 | nmoye)) | 000 | 13 3 170 |
| Polling | 9 | 989 | 175 | 17.69% |
| VBM | | 089 | 269 | 27.20% |
| Total | 9 | 989 | 444 | 44.89% |
| 0000266 Polling | | 555 | 101 | 18.20% |
| VBM | | 555 555 | 226 | 40.72% |
| , ~~ | | | -20 | 0 |

Date:07/01/16

| | | TURN OUT | | |
|--------------------|-------------|--------------------|------------|------------------|
| | | | | |
| | Reg. Voters | Cards Cast | | % Turnout |
| The second | | | 227 | 50.0204 |
| Total 0000267 | 3 | 555 | 327 | 58.92% |
| Polling | | 592 | 42 | 7.09% |
| VBM | | 592 | 53 | 8.95% |
| Total 0000268 | 3 | 592 | 95 | 16,05% |
| Polling | (| 580 | 127 | 18,68% |
| VBM | | 580 | 157 | 23.09% |
| Total 0000269 | 1 | 580 | 284 | 41.76% |
| Polling | 9 | 910 | 146 | 16.04% |
| VBM | | 910 | 213 | 23.41% |
| Total | 9 | 910 | 359 | 39,45% |
| 0000270 Polling | | 993 | 159 | 16.01% |
| VBM | | 993 | 179 | 18.03% |
| Total | | 993 | 338 | 34,04% |
| 0000271 | | 395 | 171 | 10.110/ |
| Polling VBM | | 895 895 | 174 | 19.11% 19.44% |
| Total | | 895 | 345 | 38.55% |
| 0000272 | | | 1.60 | |
| Polling VBM | 11 II II 25 | 944 944 | 163 179 | 17.27% 18.96% |
| Total | | 944 | 342 | 36.23% |
| 0000273 | | | | 0.0000000 |
| Polling | 122 | 379 | 126 | 14.33% |
| VBM Total | | 379 379 | 337 | 24.00% 38.34% |
| 0000274 | | ,,,, | 331 | 30,5470 |
| Polling | | 762 | 98 | 12.86% |
| VBM | | 762 | 115 213 | 15.09% |
| Total 0000275 | ' | 762 | 213 | 27.95% |
| Polling | 7 | 765 | 116 | 15.16% |
| VBM | | 765 | 96 | 12.55% |
| Total 0000276 | 7 | 765 | 212 | 27.71% |
| Polling | 5 | 564 | 80 | 14.18% |
| VBM | | 64 | 95 | 16.84% |
| Total | 5 | 564 | 175 | 31.03% |
| 0000277 Polling | 13 | 369 | 259 | 18.92% |
| VBM | | 369 | 471 | 34.40% |
| Total | | 369 | 730 | 53.32% |
| 0000278 | | 116 | 174 | 10.0007 |
| Polling VBM | | 916 916 | 174 173 | 19.00% 18.89% |
| Total | | 016 | 347 | 37.88% |
| 0000279 | | | | 2.55 |
| Polling VBM | | 969 9 69 | 138 | 14.24% |
| Total | | 969 | 228 | 9.29% 23.53% |
| 0000280 | | | | |
| Polling | | .88 | 203 | 17.09% |
| VBM Total | | 88 | 280 483 | 23.57% 40.66% |
| 0000281 | " | .00 | -03 | 70.0070 |
| Polling | | 87 | 225 | 18.96% |
| VBM | | 87 | 515 | 43.39% |
| Total 0000282 | 1 11 | 87 | 740 | 62.34% |
| 0000202 | 1 | 593 | 281 | 17.64% |

Date:07/01/16

| | TURN OUT | | | |
|-----------------------|-------------|----------------|-------------------|---------------------------|
| | Reg. Voters | Cards Cast | | % |
| | | | | Turnout |
| VBM | | 593 | 760 | 47.71% |
| Total | | 593 | 1041 | 65.35% |
| 0000283 Polling | | 955 | 145 | 15.18% |
| VBM | | 955 | 271 | 28.38% |
| Total | | 955 | 416 | 43.56% |
| 0000284 Polling | 1. | 467 | 235 | 16.02% |
| VBM | | 467 | 447 | 30.47% |
| Total | 14 | 467 | 682 | 46,49% |
| 0000285 Polling | 10 | 092 | 229 | 20.97% |
| VBM | | 092 | 364 | 33.33% |
| Total | 10 | 092 | 593 | 54.30% |
| 0000286 Polling | 10 | 059 | 213 | 20.11% |
| VBM | | 059 | 213 | 20.11% |
| Total | 10 | 059 | 426 | 40.23% |
| 0000287 Polling | 1. | 202 | 232 | 19.30% |
| VBM | | 202 | 498 | 41.43% |
| Total | 12 | 202 | 730 | 60.73% |
| 0000288 Polling | | 996 | 202 | 20.28% |
| VBM | | 996 | 285 | 28.61% |
| Total | | 996 | 487 | 48.90% |
| 0000289 | | 024 | 200 | 21 / 10/ |
| Polling VBM | | 934 934 — — | 200 212 | 21.41% 22.70% |
| Total | | 934 | 412 | 44.11% |
| 0000290 | 1 | 102 | 224 | 20.220 |
| Polling VBM | | 102 102 | 224 367 | 20.33% |
| Total | | 102 | 591 | 53.63% |
| 0000291 | | 000 | 100 | 20.500 |
| Polling VBM | | 888 888 | 182 380 | 20.50% 42.79% |
| Total | | 888 | 562 | 63.29% |
| 0000292 | | 000 | 1.46 | 1.000 |
| Polling VBM | | 820 820 | 146 328 | 17.80% |
| Total | | 820 | 474 | 57.80% |
| 0000293 | | 505 | 0.00 | 10.040 |
| Polling VBM | | 507 507 | 287 575 | 19.04% 38.16% |
| Total | | 507 | 862 | 57.20% |
| 0000294 | | | | |
| Polling VBM | | 805 805 | 175 285 | 21.74% 35.40% |
| Total | | 805 | 460 | 57.14% |
| 0000295 | | | | |
| Polling VBM | | 046 | 201 | 19.22% |
| Total | | 046 046 | 288 489 | 27.53% 46.75% |
| 0000296 | | | | |
| Polling | | 764 764 | 148 | 19.37% |
| VBM Total | | 764 764 | 272 420 | 35.60% 54.97% |
| 0000297 | | | .20 | V |
| Polling | | 600 | 237 | 14.81% |
| VBM Total | | 600 600 | 721 958 | 45.06% 59. 88 % |
| 0000298 | 10 | 000 | 230 | 39.0070 |

Date:07/01/16

| | | TURN OUT | | |
|------------------|-------------|------------|------------|------------------|
| | Reg. Voters | Cards Cast | | % Turnout |
| Polling | 1 | 113 | 206 | 18.51% |
| VBM | | 113 | 279 | 25.07% |
| Total | | 113 | 485 | 43.58% |
| 0000299 | | | | |
| Polling | | 273 | 256 | 20.11% |
| VBM | | 273 | 404 | 31.74% |
| Total 0000300 | 1. | 273 | 660 | 51.85% |
| Polling | | 568 | 116 | 20.429 |
| VBM | | 568 | 242 | 42.619 |
| Total | | 568 | 358 | 63.03% |
| 0000301 | | | | |
| Polling | | 446 | 125 | 28,03% |
| VBM | | 446 | 144 | 32.29% |
| Total | | 446 | 269 | 60.31% |
| 0000302 | | 270 | 25.1 | |
| Polling | | 070 | 224 | 20.93% |
| VBM | | 070 | 416 | 38,889 59,819 |
| Total 0000303 | 11 | 070 | 640 | 39.81% |
| Polling | | 939 | 217 | 23.119 |
| VBM | | 939 | 328 | 34.93% |
| Total | | 939 | 545 | 58.04% |
| 0000304 | | | | |
| Polling | | 554 | 107 | 19,31% |
| VBM | | 554 | 208 | 37.55% |
| Total | | 554 | 315 | 56.86% |
| 0000305 | | | | |
| Polling | | 003 | 220 | 21.93% |
| VBM | | 003 | 340 | 33.90% |
| Total 0000306 | 1,000 | 003 | 560 | 55.83% |
| Polling | , l | 769 | 173 | 22.50% |
| VBM | | 769 | 282 | 36.67% |
| Total | | 769 | 455 | 59.17% |
| 0000307 | | | | |
| Polling | | 307 | 80 | 26.06% |
| VBM | | 307 | 85 | 27.69% |
| Total | | 307 | 165 | 53.75% |
| 0000308 | | 0.51 | 1770 | 10 100 |
| Polling VBM | | 951 | 173 | 18.19% 30.60% |
| Total | | 951 951 | 291 464 | 48.79% |
| 0000309 | | ,,,, | 404 | 40.777 |
| Polling | 13 | 308 | 249 | 19.04% |
| VBM | | 308 | 503 | 38.46% |
| Total | | 308 | 752 | 57.49% |
| 0000310 | | | | |
| Polling | | 799 | 187 | 23.40% |
| VBM | | 799 | 253 | 31.66% |
| Total | | 799 | 440 | 55.07% |
| 0000311 | | 741 | 07 | 12 000 |
| Polling VBM | | 741 741 | 97 138 | 13.09% 18.62% |
| Total | | 741 | 235 | 31.71% |
| 0000312 | | ROBANI | 400 | A 10.5 (1.5) |
| Polling | | 795 | 150 | 18.87% |
| VBM | | 795 | 261 | 32.83% |
| Total | , | 795 | 411 | 51.70% |
| 0000313 | | | | 6090000 |
| Polling | | 899 | 148 | 16.469 |
| VBM | | 899 | 291 | 32.37% |
| Total | | 899 | 439 | 48.83% |

Statement of Votes Cast Presidential Primary Election

Date:07/01/16 Time:11:19:51 Page:20 of 62

SOVC For B20 0 State Center Community College, All Counters, Measure C

| | Î | TURN OUT | | |
|--------------------|-------------|------------|------------|------------------|
| | | | | |
| | | | | |
| | Reg. Voters | Cards Cast | | % |
| | | | - 1 | Turnout |
| | | | | |
| 0000314 | | | | |
| Polling | 137 | | 312 | 22.71% |
| VBM Total | 137 | | 508 820 | 36.97% 59.68% |
| 0000315 | | 7-4 | 820 | 39.0070 |
| Polling | 83 | | 196 | 23.56% |
| VBM Total | 83 | 32 32 | 226 422 | 27.16% |
| 0000316 | 0.3 | 02 | 422 | 50.72% |
| Polling | 49 | 97 | 50 | 10.06% |
| VBM | | 07 | 78 | 15.69% |
| Total 0000317 | 49 | 7 | 128 | 25.75% |
| Polling | 105 | 56 | 173 | 16.38% |
| VBM | 105 | 56 | 315 | 29.83% |
| Total | 105 | 56 | 488 | 46.21% |
| 0000318 Polling | 98 | 22 | 177 | 18.02% |
| VBM | 98 | | 226 | 23.01% |
| Total | 98 | 32 | 403 | 41.04% |
| 0000319 | 97 | 70 | 152 | 15 6 40/ |
| Polling VBM | 97 | | 153 226 | 15.64% 23.11% |
| Total | 97 | | 379 | 38.75% |
| 0000320 | | | | |
| Polling VBM | 86 | | 166 158 | 19.12% 18.20% |
| Total | 86 | | 324 | 37.33% |
| 0000321 | | | | |
| Polling | 115 | | 177 | 15.28% |
| VBM Total | 115 | 58 | 234 | 20.21% 35.49% |
| 0000322 | | ,0 | 111 | 33,4770 |
| Polling | 129 | | 257 | 19.89% |
| VBM Total | 129 | | 347 604 | 26.86% 46.75% |
| 0000323 | 123 | 72 | 004 | 40,7370 |
| Polling | 123 | | 185 | 15.02% |
| VBM | 123 | | 282 | 22.89% |
| Total 0000324 | 123 | 32 | 467 | 37.91% |
| Polling | 107 | 74 | 156 | 14.53% |
| VBM | 107 | | 240 | 22.35% |
| Total | 107 | 74 | 396 | 36.87% |
| 0000325 Polling | 94 | 17 | 203 | 21.44% |
| VBM | 94 | | 186 | 19.64% |
| Total | 94 | 17 | 389 | 41.08% |
| 0000326 Polling | 93 | 20 | 145 | 15.59% |
| VBM | 93 | | 198 | 21.29% |
| Total | 93 | | 343 | 36.88% |
| 0000327 | | | | 4.5.500 |
| Polling VBM | 86 | | 151 223 | 17.52% 25.87% |
| Total | 86 | | 374 | 43.39% |
| 0000328 | | | | |
| Polling | 65 | | 87 | 13.36% |
| Total | 65 | | 234 | 22.58% 35.94% |
| 0000329 | | evens. | Art T | JJIJIII |
| Polling | 103 | | 143 | 13.86% |
| VBM | 103 | 32 | 222 | 21.51% |

Statement of Votes Cast Presidential Primary Election B20 0 State Center Community College, All Counters, Measure C Date:07/01/16 Time:11:19:51 Page:21 of 62

| | TURN OUT | | | |
|--------------------|-------------------------|--------------------------|--|--|
| | | | | |
| | | | | |
| | Reg Voters Cards Cast | 1% | | |
| | | Turnout | | |
| | | | | |
| Total | 1032 | 365 35.37% | | |
| 0000330 | 1032 | 303 33.3776 | | |
| Polling | 890 | 91 10.22% | | |
| VBM | 890 | 162 18.20% | | |
| Total 0000331 | 890 | 253 28.43% | | |
| Polling | 763 | 94 12.32% | | |
| VBM | 763 | 117 15.33% | | |
| Total | 763 | 211 27.65% | | |
| 0000332 Polling | 395 | 70 17.72% | | |
| VBM | 395 | 117 29.62% | | |
| Total | 395 | 187 47.34% | | |
| 0000333 | 1070 | 104 17 000 | | |
| Polling VBM | 1079 1079 | 194 17.98% 244 22.61% | | |
| Total | 1079 | 438 40.59% | | |
| 0000334 | 1.56 1/60 | | | |
| Polling | 733 | 149 20.33% | | |
| VBM Total | 733 733 | 204 27.83% 353 48.16% | | |
| 0000335 | /33 | 333 46 1076 | | |
| Polling | 694 | 101 14,55% | | |
| VBM | 694 | 147 21.18% | | |
| Total 0000336 | 694 | 248 35.73% | | |
| Polling | 691 | 144 20.84% | | |
| VBM | 691 | 169 24.46% | | |
| Total | 691 | 313 45.30% | | |
| 0000337 | 653 | 122 18.68% | | |
| Polling VBM | 653 | 141 21.59% | | |
| Total | 653 | 263 40.28% | | |
| 0000338 | | | | |
| Polling VBM | 493 493 | 35 7.10% 56 11.36% | | |
| Total | 493 | 91 18.46% | | |
| 0000339 | 0.4 5.4% | 102.107.5 | | |
| Polling | 614 | 88 14.33% | | |
| VBM Total | 614 | 104 16.94% 192 31.27% | | |
| 0000340 | 014 | 192 31.27% | | |
| Polling | 879 | 184 20,93% | | |
| VBM | 879 | 187 21.27% | | |
| Total 0000341 | 879 | 371 42.21% | | |
| Polling | 1063 | 142 13.36% | | |
| VBM | 1063 | 199 18.72% | | |
| Total | 1063 | 341 32.08% | | |
| 0000342 | 1218 | 217 17 929/ | | |
| Polling VBM | 1218 | 217 17.82% 258 21.18% | | |
| Total | 1218 | 475 39.00% | | |
| 0000343 | | | | |
| Polling | 902 | 138 15.30% | | |
| VBM Total | 902 902 | 178 19.73% 316 35.03% | | |
| 0000344 | | 310 33.0370 | | |
| Polling | 856 | 88 10.28% | | |
| VBM Total | 856 856 | 137 16.00% 225 26.29% | | |
| 0000345 | 830 | 223 20.29% | | |
| Polling | 993 | 101 10.17% | | |
| , i | | 0.50 | | |

Presidential Primary Election

SOVC For B20 0 State Center Community College, All Counters, Measure C

TURN OUT

Date:07/01/16
Time:11:19:51
Page:22 of 62
Page:22 of 62

| | | TURN OUT | | |
|--------------------|-------------|--------------------|-------------|------------------|
| | | | | |
| | Reg. Voters | Cards Cast | | % Turnout |
| | | | | |
| VBM | | 993 | 148 | 14.90% |
| Total | 9 | 993 | 249 | 25.08% |
| 0000346 Polling | , | 364 | 115 | 13.31% |
| VBM | | 364 | 140 | 16.20% |
| Total | | 364 | 255 | 29.51% |
| 0000347 | | | | 9330 |
| Polling | | 794 | 127 | 15.99% |
| VBM Total | | 794 794 | 298 | 21.54% 37.53% |
| 0000348 | - 1 | 774 | 270 | 37.337 |
| Polling | 11 | 176 | 157 | 13.35% |
| VBM | | 76 | 224 | 19.05% |
| Total | 10 | 176 | 381 | 32.40% |
| 0000349 | | 20 | | 10:0:1 |
| Polling | | 529 | 69 | 13.04% |
| VBM Total | | 5 29 529 | 180 249 | 34.03% 47.07% |
| 0000350 | | 141 | ∠ 47 | 77.077 |
| Polling | | 378 | 44 | 11.64% |
| VBM | | 378 | 57 | 15.08% |
| Total | 3 | 378 | 101 | 26.72% |
| 0000351 | | 106 | 0.0 | 5 0 (0) |
| Polling VBM | | 206 | 96 | 7.96% |
| Total | | 206 206 | 196 292 | 16.25% 24.21% |
| 0000352 | 12 | .00 | 2)2 | 27,217 |
| Polling | 7 | 745 | 72 | 9,66% |
| VBM | | 745 | 99 | 13.29% |
| Total | | 745 | 171 | 22.95% |
| 0000353 | 10 | 166 | 109 | 10.220/ |
| Polling VBM | |)56)56 | 149 | 10.32% 14.11% |
| Total | | 056 | 258 | 24.43% |
| 0000354 | - 22 | 25 | -55.5 | (CINED) |
| Polling | | 21 | 105 | 9.37% |
| VBM | | 21 | 170 | 15.17% |
| Total | 11 | 21 | 275 | 24.53% |
| 0000355 Polling | | 14 | 89 | 12.46% |
| VBM | | '14 '14 | 127 | 17.79% |
| Total | | 114 | 216 | 30,25% |
| 0000356 | | | | |
| Polling | | 35 | 92 | 8.89% |
| VBM | | 35 | 207 | 20.00% |
| Total | 10 | 35 | 299 | 28.89% |
| 0000357 Polling | | 182 | 84 | 10.74% |
| VBM | | 782 782 | 152 | 19,44% |
| Total | | 782 | 236 | 30.18% |
| 0000358 | | | | |
| Polling | | 963 | 105 | 10,90% |
| VBM | | 963 | 221 | 22.95% |
| Total 0000359 | 9 | 963 | 326 | 33.85% |
| Polling | | 355 | 105 | 12.28% |
| VBM | | 55 | 133 | 15.56% |
| Total | | 55 | 238 | 27.84% |
| 0000360 | | | | |
| Polling | | 789 | 78 | 9.89% |
| VBM | | 789 | 107 | 13.56% |
| Total | 7 | 789 | 185 | 23.45% |

Presidential Primary Election

SOVC For B20 0 State Center Community College, All Counters, Measure C

TURN OUT

Date:07/01/16
Time:11:19:51
Page:23 of 62

TURN OUT

| | | TURN OUT | | |
|--------------------|-------------|------------------|-------------------|------------------|
| | | | | - 1 |
| | | | | |
| | Reg. Voters | Cards Cast | | % |
| | | | | Turnout |
| | | | | |
| Polling | 1 | 306 | 55 | 6.82% |
| VBM | | 306 | 148 | 18.36% |
| Total | 8 | 306 | 203 | 25.19% |
| 0000362 Polling | | 367 | 22 | 5.99% |
| VBM | 9 | 367 | 31 | 8.45% |
| Total | 3 | 367 | 53 | 14.44% |
| 0000363 Polling | | 0.5.4 | 0.0 | 11.8862 |
| VBM | 70 | 354 354 | 98 157 | 11.48% 18.38% |
| Total | | 354 | 255 | 29.86% |
| 0000364 | | | | Section Control |
| Polling | | 391 | 240 | 26.94% |
| VBM Total | | 391 391 | 279 519 | 31.31% 58.25% |
| 0000365 | | ,,,, | 317 | 30.4370 |
| Polling | 8 | 318 | 215 | 26.28% |
| VBM | | 318 | 225 | 27.51% |
| Total 0000366 | | 318 | 440 | 53.79% |
| Polling | | 336 | 220 | 26.32% |
| VBM | | 336 | 279 | 33.37% |
| Total | 8 | 336 | 499 | 59.69% |
| 0000367 | 10 | VC0 | 240 | 21.0404 |
| Polling VBM | |)68)68 | 340 343 | 31.84% 32.12% |
| Total | | 068 | 683 | 63.95% |
| 0000368 | | | | |
| Polling | | 957 | 149 | 15.57% |
| VBM Total | | 957 957 | 161 310 | 16.82% 32.39% |
| 0000369 | 1 ′ | .57 | 310 | 32.3770 |
| Polling | 10 | 002 | 135 | 13.47% |
| VBM | | 002 | 161 | 16.07% |
| Total 0000370 | 10 | 002 | 296 | 29.54% |
| Polling | 8 | 369 | 86 | 9.90% |
| VBM | | 69 | 190 | 21.86% |
| Total | 8 | 369 | 276 | 31.76% |
| 0000371 | | .00 | 72 | 10.5504 |
| Polling VBM | | 92 9 2 | 73 106 | 10.55% 15.32% |
| Total | | 92 | 179 | 25.87% |
| 0000372 | | | | |
| Polling | | 33 | 65 | 15.01% |
| VBM Total | | 33 | 96 161 | 22.17% 37.18% |
| 0000373 | | -33 | 101 | 37.1070 |
| Polling | 7 | '82 | 131 | 16.75% |
| VBM | | 82 | 180 | 23.02% |
| Total | 7 | '82 | 311 | 39.77% |
| 0000374 Polling | 10 | 20 | 125 | 12.25% |
| VBM | | 20 | 168 | 16.47% |
| Total | | 20 | 293 | 28.73% |
| 0000375 | | 52 | 0.0 | 11 (144 |
| Polling VBM | | 53 53 | 99 1 98 | 11.61% 23.21% |
| Total | | 53 | 297 | 34.82% |
| 0000376 | | • | | 55555 |
| Polling | | 46 | 144 | 17.02% |
| VBM Total | | 46 | 207 | 24.47% |
| Total | 8 | 46 | 351 | 41.49% |

Date:07/01/16

Presidential Primary Election

B20 0 State Center Community College, All Counters, Measure C

TURN OUT

Time:11:19:51
Page:24 of 62 SOVC For

| | | TURN OUT | | |
|--------------------|-------------|--------------------|------------|------------------|
| | | | | |
| | Reg. Voters | Cards Cast | 'n | % |
| | Reg. Votets | Carus Cast | | Turnout |
| | | | | |
| 0000377 | | | | 4 7 4 4 4 4 |
| Polling VBM | | 586 586 | 118 172 | 17,20% 25,07% |
| Total | | 586 | 290 | 42.27% |
| 0000378 | | 151 | 7.4 | 0.7004 |
| Polling VBM | | 351 351 | 74 221 | 8.70% 25.97% |
| Total | | 351 | 295 | 34.67% |
| 0000379 | | 205 | 7.0 | 0.5004 |
| Polling VBM | | 385 385 | 76 190 | 8,59% 21.47% |
| Total | | 385 | 266 | 30.06% |
| 0000380 | | | 100 | 10.0104 |
| Polling VBM | 1 | 344 344 | 109 164 | 12.91% 19.43% |
| Total | | 344 | 273 | 32,35% |
| 0000381 | | | | |
| Polling VBM | | 526 526 | 88 64 | 16,73% 12,17% |
| Total | | 526 | 152 | 28.90% |
| 0000382 | | | | C-0.00 |
| Polling | | 784 | 136 | 17.35% |
| VBM Total | | 784 784 | 309 | 22.07% 39.41% |
| 0000383 | 1 ' | | 207 | 32.3420 |
| Polling | | 397 | 123 | 13.71% |
| VBM Total | | 1 97 197 | 184 307 | 20.51% 34.23% |
| 0000384 | | 597 | 307 | 34.2370 |
| Polling | | 356 | 126 | 14,72% |
| VBM Total | | 356 356 | 160 286 | 18.69% 33,41% |
| 0000385 | ď | 550 | 200 | 33,4170 |
| Polling | | 371 | 147 | 16.88% |
| VBM | | 371 | 162 | 18.60% |
| Total 0000386 | | 371 | 309 | 35.48% |
| Polling | 9 | 37 | 149 | 15.90% |
| VBM | | 937 | 150 | 16.01% |
| Total 0000387 | 5 | 937 | 299 | 31.91% |
| Polling | 6 | 538 | 106 | 16.61% |
| VBM | 6 | 38 | 122 | 19.12% |
| Total | 6 | 538 | 228 | 35.74% |
| 0000388 Polling | 8 | 31 | 96 | 11.55% |
| VBM | | 31 | 176 | 21.18% |
| Total | 8 | 331 | 272 | 32,73% |
| 0000389 Polling | 12 | :51 | 156 | 12.47% |
| VBM | | 251 | 221 | 17.67% |
| Total | | :51 | 377 | 30.14% |
| 0000390 | 12 | 67 | 240 | 18.22% |
| Polling VBM | | 67 67 | 249 277 | 20.26% |
| Total | | 67 | 526 | 38.48% |
| 0000391 | | 140 | 110 | 10.700 |
| Polling VBM | | 342 342 | 116 173 | 13.78% 20.55% |
| Total | | 342 | 289 | 34.32% |
| 0000392 | | | | (mc) |
| Polling | | 187 | 159 | 16.11% |
| VBM | 1 | 987 | 177 | 17.93% |

Presidential Primary Election B20 0 State Center Community College, All Counters, Measure C TURN OUT Date:07/01/16 Time:11:19:51 Page:25 of 62 Page:25 of 62

| | TURN OUT | | |
|--------------------|--------------------------|------------|------------------|
| | | | |
| | | | |
| | Reg. Voters Cards Cast | 1 | % |
| | | | Turnout |
| | | | |
| Total | 987 | 336 | 34.04% |
| 0000393 | | | 0.00 =0 |
| Polling | 852 | 96 | 11.27% |
| VBM Total | 852 852 | 150 246 | 17.61% 28.87% |
| 0000394 | | | - 0.33.773 |
| Polling | 585 | 62 | 10.60% |
| VBM Total | 585 585 | 153 | 15.56% 26.15% |
| 0000395 | 383 | 133 | 20.1370 |
| Polling | 829 | 127 | 15.32% |
| VBM | 829 | 184 | 22.20% |
| Total 0000396 | 829 | 311 | 37.52% |
| Polling | 954 | 96 | 10.06% |
| VBM | 954 | 179 | 18.76% |
| Total | 954 | 275 | 28.83% |
| 0000397 Polling | 998 | 118 | 11,82% |
| VBM | 998 | 109 | 10.92% |
| Total | 998 | 227 | 22.75% |
| 0000398 | 010 | 1.00 | 15 (20) |
| Polling VBM | 919 919 | 162 161 | 17.63% 17.52% |
| Total | 919 | 323 | 35.15% |
| 0000399 | | | |
| Polling | 860 | 129 | 15.00% |
| VBM Total | 860 860 | 217 346 | 25.23% 40.23% |
| 0000400 | | 340 | 40,2370 |
| Polling | 903 | 105 | 11,63% |
| VBM Total | 903 | 199 304 | 22.04% |
| 0000401 | 903 | 304 | 33.67% |
| Polling | 838 | 160 | 19.09% |
| VBM | 838 | 236 | 28.16% |
| Total | 838 | 396 | 47,26% |
| 0000402 Polling | 1116 | 123 | 11.02% |
| VBM | 1116 | 255 | 22.85% |
| Total | 1116 | 378 | 33.87% |
| 0000403 Polling | 090 | 140 | 14 2007 |
| VBM | 980 980 | 140 148 | 14,29% 15,10% |
| Total | 980 | 288 | 29.39% |
| 0000404 | | | A7552 D G 697 S |
| Polling | 1334 | 206 | 15.44% |
| VBM Total | 1334 1334 | 256 462 | 19,19% 34.63% |
| 0000405 | 1331 | 102 | 31.0370 |
| Polling | 828 | 143 | 17,27% |
| VBM Total | 828 828 | 211 | 25,48% |
| 0000406 | 828 | 354 | 42.75% |
| Polling | 948 | 215 | 22.68% |
| VBM | 948 | 233 | 24.58% |
| Total | 948 | 448 | 47.26% |
| 0000407 Polling | 750 | 116 | 15.47% |
| VBM | 750 | 167 | 22.27% |
| Total | 750 | 283 | 37.73% |
| 0000408 | 1022 | 247 | 24 170/ |
| Polling | 1022 | 247 | 24.17% |

Date:07/01/16

| | | TURN OUT | | |
|------------------|--|------------|------------|------------------|
| | | | | |
| | Reg. Voters | Cards Cast | Ì | % |
| | Reg. Voters | Cards Cast | | Turnout |
| | 1 | | | |
| VBM | | 022 | 302 | 29.55% |
| Total 0000409 | 10 | 022 | 549 | 53.72% |
| Polling | | 936 | 168 | 17.95% |
| VBM | | 936 | 224 | 23.93% |
| Total 0000410 | | 936 | 392 | 41.88% |
| Polling | 10 | 062 | 64 | 6.03% |
| VBM | | 062 | 157 | 14.78% |
| Total 0000411 | 10 | 062 | 221 | 20.81% |
| Polling | | 236 | 147 | 11.89% |
| VBM | | 236 | 214 | 17.31% |
| Total 0000412 | Į. | 236 | 361 | 29.21% |
| Polling | The state of the s | 899 | 70 | 7.79% |
| VBM Total | | 899 899 | 174 | 11.57% 19.35% |
| 0000413 | 1 | 099 | 1 /4 | 19.3370 |
| Polling | | 969 | 64 | 6,60% |
| VBM Total | | 969 969 | 147 211 | 15.17% 21.78% |
| 0000414 | | 909 | 211 | 21,7870 |
| Polling | | 077 | 152 | 14,11% |
| VBM Total | | 077 077 | 221 373 | 20.52% 34.63% |
| 0000415 | T I | 377 | 313 | 34,0370 |
| Polling | | 260 | 119 | 9,44% |
| VBM Total | | 260 260 | 216 335 | 17.14% 26.59% |
| 0000416 | 14 | 200 | 223 | 20.3970 |
| Polling | | 635 | 61 | 9.61% |
| VBM Total | | 635 635 | 123 184 | 19.37% 28.98% |
| 0000417 | · · | 333 | 107 | 20,7070 |
| Polling | | 794 | 54 | 6.80% |
| VBM Total | | 794 794 | 111 | 13.98% |
| 0000418 | | 774 | 103 | 20,7070 |
| Polling | | 713 | 50 | 7.01% |
| VBM Total | | 713 713 | 78 128 | 10.94% 17.95% |
| 0000419 | | /15 | 120 | 17.9370 |
| Polling | I . | 540 | 70 | 10.94% |
| VBM Total | | 540 540 | 70 140 | 10.94% |
| 0000420 | | 340 | 1110 | 21.0070 |
| Polling | | 990 | 94 | 9.49% |
| VBM Total | | 990 990 | 225 | 13.23% 22.73% |
| 0000421 | | 770 | 223 | 22,7370 |
| Polling | | 209 | 168 | 13,90% |
| VBM Total | | 209 209 | 402 | 19.35% 33.25% |
| 0000422 | 1 | | 702 | JJ:4J/0 |
| Polling | | 075 | 157 | 14.60% |
| VBM Total | | 075 | 249 406 | 23.16% 37.77% |
| 0000423 | | er er ed i | - MANAGE | |
| Polling | | 885 | 121 | 13.67% |
| VBM Total | | 385 385 | 260 | 15.71% 29.38% |
| 0000424 | , | | 200 | 27.3070 |

Date:07/01/16

Presidential Primary Election

SOVC For B20 0 State Center Community College, All Counters, Measure C

TURN OUT

Date: 07/10/16
Time: 11:19:51
Page: 27 of 62

| Reg. Voters Cards Cast Warmout |
|---|
| Polling |
| Polling |
| Polling VBM 767 87 11.34% VBM VBM 767 207 26.99% Total Total 767 294 38.33% 0000425 Polling 707 110 15.56% 15.6% 15 |
| VBM 767 207 26.99% Total 767 294 38.33% 0000425 707 110 15.56% Polling 707 195 27.58% Total 707 305 43.14% 0000426 90 196 17.98% VBM 1090 246 22.57% Total 1090 442 40.55% 0000427 90 442 40.55% VBM 1331 109 8.19% VBM 1331 232 17.43% Total 1331 341 25.62% 0000428 936 102 10.90% VBM 936 144 15.38% Total 936 246 26.28% 0000429 936 144 15.38% Polling 1338 117 8.74% VBM 1338 241 18.01% |
| VBM 767 207 26.99% Total 767 294 38.33% 0000425 707 110 15.56% Polling 707 195 27.58% Total 707 305 43.14% 0000426 90 196 17.98% VBM 1090 246 22.57% Total 1090 442 40.55% 0000427 90 442 40.55% VBM 1331 109 8.19% VBM 1331 232 17.43% Total 1331 341 25.62% 0000428 936 102 10.90% VBM 936 144 15.38% Total 936 246 26.28% 0000429 936 144 15.38% Polling 1338 117 8.74% VBM 1338 241 18.01% |
| VBM 767 207 26.99% Total 767 294 38.33% 0000425 707 110 15.56% Polling 707 195 27.58% Total 707 305 43.14% 0000426 90 196 17.98% VBM 1090 246 22.57% Total 1090 442 40.55% 0000427 90 442 40.55% VBM 1331 109 8.19% VBM 1331 232 17.43% Total 1331 341 25.62% 0000428 936 102 10.90% VBM 936 144 15.38% Total 936 246 26.28% 0000429 936 144 15.38% Polling 1338 117 8.74% VBM 1338 241 18.01% |
| 0000425 Polling 707 110 15.56% VBM 707 195 27.58% Total 707 305 43.14% 0000426 Polling 1090 196 17.98% VBM 1090 246 22.57% Total 1090 442 40.55% 0000427 Polling 1331 109 8.19% VBM 1331 232 17.43% Total 1331 341 25.62% 0000428 Polling 936 102 10.90% VBM 936 144 15.38% Total 936 246 26.28% 0000429 Polling 1338 117 8.74% VBM 1338 241 18.01% |
| Polling VBM 707 110 15.56% VBM 707 195 27.58% Total 707 305 43.14% 0000426 0000426 000 196 17.98% VBM 1090 246 22.57% Total 1090 442 40.55% 0000427 0000427 0000428 0000428 0000428 0000428 Polling 936 102 10.90% 10.9 |
| VBM 707 195 27.58% Total 707 305 43.14% 0000426 1090 196 17.98% Polling 1090 246 22.57% Total 1090 442 40.55% 0000427 1331 109 8.19% VBM 1331 232 17.43% Total 1331 341 25.62% 0000428 936 102 10.90% VBM 936 144 15.38% Total 936 246 26.28% 0000429 96 1338 117 8.74% VBM 1338 117 8.74% VBM 1338 241 18.01% |
| Total 0000426 707 305 43.14% Polling VBM 1090 196 17.98% VBM 1090 246 22.57% Total 0000427 1090 442 40.55% Polling VBM 1331 109 8.19% VBM 1331 232 17.43% Total 0000428 10000428 102 10.90% VBM 936 144 15.38% Total 0000429 936 246 26.28% Polling VBM 1338 117 8.74% VBM 1338 241 18.01% |
| Polling VBM 1090 196 17.98% VBM 1090 246 22.57% Total 1090 442 40.55% 0000427 0000427 0000428 0000428 0000428 0000428 0000428 0000428 0000428 0000428 0000429 |
| VBM 1090 246 22.57% Total 1090 442 40.55% 0000427 0000427 0000428 0000428 0000428 0000428 0000428 0000428 0000428 0000428 0000428 0000429 00000429 0000429 0000429 0000429 0000429 00000429 00004 |
| Total 1090 442 40.55% 0000427 1331 109 8.19% VBM 1331 232 17.43% Total 1331 341 25.62% 0000428 Polling 936 102 10.90% VBM 936 144 15.38% Total 936 246 26.28% 0000429 9000429 1338 117 8.74% VBM 1338 241 18.01% |
| 0000427 Polling 1331 109 8.19% VBM 1331 232 17.43% Total 1331 341 25.62% 0000428 Polling 936 102 10.90% VBM 936 144 15.38% Total 936 246 26.28% 0000429 Polling 1338 117 8.74% VBM 1338 241 18.01% |
| VBM 1331 232 17,43% Total 1331 341 25,62% 0000428 0000428 102 10,90% Polling 936 144 15,38% Total 936 246 26,28% 0000429 0000429 0000429 0000429 0000429 0000429 Polling 1338 117 8,74% 0000429 |
| Total 1331 341 25,62% 0000428 936 102 10,90% VBM 936 144 15,38% Total 936 246 26,28% 0000429 900 1338 117 8,74% VBM 1338 241 18,01% |
| 0000428 Polling 936 102 10.90% VBM 936 144 15,38% Total 936 246 26,28% 0000429 Polling 1338 117 8,74% VBM 1338 241 18.01% |
| Polling 936 102 10.90% VBM 936 144 15.38% Total 936 246 26.28% 0000429 900 1338 117 8.74% VBM 1338 241 18.01% |
| VBM 936 144 15,38% Total 936 246 26,28% 0000429 9000 1338 117 8,74% VBM 1338 241 18.01% |
| 0000429 Polling 1338 117 8,74% VBM 1338 241 18.01% |
| Polling 1338 117 8,74% VBM 1338 241 18.01% |
| VBM 1338 241 18.01% |
| |
| |
| 0000430 |
| Polling 1024 80 7.81% |
| VBM 1024 128 12.50% Total 1024 208 20.31% |
| Total 1024 208 20.31% 0000431 |
| Polling 497 45 9.05% |
| VBM 497 61 12.27% |
| Total 497 106 21.33% |
| 0000432 Polling 912 114 12.50% |
| VBM 912 129 14.14% |
| Total 912 243 26.64% |
| 0000433 |
| Polling 836 94 11.24% VBM 836 136 16.27% |
| Total 836 230 27.51% |
| 0000434 |
| Polling 1126 170 15,10% |
| VBM 1126 373 33.13% Total 1126 543 48.22% |
| Total 1126 543 48.22% 0000435 |
| Polling 1126 141 12.52% |
| VBM 1126 174 15.45% |
| Total 1126 315 27.98% |
| 0000436 Polling 1125 73 6,49% |
| VBM 1125 164 14.58% |
| Total 1125 237 21,07% |
| 0000437 |
| Polling 726 65 8.95% |
| VBM 726 116 15.98% Total 726 181 24.93% |
| 0000438 |
| Polling 892 102 11,43% |
| VBM 892 179 20.07% |
| Total 892 281 31.50% 0000439 |
| Polling 1250 134 10.72% |
| VBM 1250 214 17.12% |
| Total 1250 348 27.84% |

Date:07/01/16

| | Ī | TURN OUT | | |
|--------------------|-------------|------------|------------|------------------|
| | | | | |
| | Reg. Voters | Cards Cast | ĺ | % Turnout |
| 0000440 | | | | |
| Polling | 9 | 945 | 79 | 8.36% |
| VBM Total | | 945 | 143 | 15.13% |
| 0000441 | , | 945 | 222 | 23.49% |
| Polling | | 934 | 103 | 11.03% |
| VBM Total | | 934 | 163 266 | 17.45% 28.48% |
| 0000442 | 1 | 19601 | | |
| Polling | | 252 | 136 | 10.86% |
| VBM Total | | 252 252 | 215 351 | 17.17% 28.04% |
| 0000443 | | | | |
| Polling VBM | | 576 576 | 32 91 | 5.56% |
| Total | | 576 | 123 | 21,35% |
| 0000444 | | 100 | | |
| Polling VBM | | 129 129 | 27 36 | 20.93% 27.91% |
| Total | | 29 | 63 | 48.84% |
| 0000445 | | 20.6 | 1.60 | 10 4207 |
| Polling VBM | | 906 906 | 167 271 | 18.43% 29.91% |
| Total | | 906 | 438 | 48.34% |
| 0000446 | | .00 | 1/2 | 22 (00/ |
| Polling VBM | | 588 588 | 163 212 | 23.69% 30.81% |
| Total | | 688 | | 54.51% |
| 0001013 Polling | | 3 | 3 | 100.00% |
| VBM | | 3 | 0 | 0.00% |
| Total | | 3 | 3 | 100.00% |
| 0001014 Polling | | 201 | 51 | 25.37% |
| VBM | | 101 | 0 | 0.00% |
| Total | 2 | 201 | 51 | 25.37% |
| 0001015 Polling | | 0 | 0 | - |
| VBM | | Ö | 0 | |
| Total | | 0 | 0 | - |
| 0001016 Polling | | 1 | 0 | 0.00% |
| VBM | | 1 | 0 | 0.00% |
| Total 0001017 | | 1 | 0 | 0.00% |
| Polling | | 0 | 0 | |
| VBM | | 0 | 0 | - |
| Total 0001018 | | 0 | 0 | |
| Polling | | 11 | 7 | 63.64% |
| VBM | | 11 | 0 | 0.00% |
| Total 0001019 | | 11 | 7 | 63.64% |
| Polling | | 0 | 0 | := |
| VBM | | 0 | 0 | - |
| Total 0001020 | | 0 | 0 | • |
| Polling | | 1 | 0 | 0.00% |
| VBM | | 1 | 0 | 0.00% |
| Total 0001021 | | 1 | 0 | 0.00% |
| Polling | | 5 | 2 | 40.00% |
| VBM | | 5 | | 0.00% |

Date:07/01/16

| | | TURN OUT | | |
|-----------------------|-------------|------------|-----|------------------|
| | D . V. | 10.10. | 7 | 0.4 |
| | Reg. Voters | Cards Cast | | % Turnout |
| Total | | 5 | 2 | 40.00% |
| 0001022 | | i ž | | 16 6004 |
| Polling VBM | | 6 | 1 | 16.67% 0.00% |
| Total | | 6 | 1 | 16.67% |
| 0001023 | | 22 | 7 | 20.4204 |
| Polling VBM | | 23 23 | 7 | 30,43% 0.00% |
| Total | | 23 | 7 | 30.43% |
| 0001024 | | | | |
| Polling VBM | | 0 | 0 | |
| Total | - | 0 | 0 | |
| 0001025 | | | | |
| Polling | | 61 | 27 | 44,26% |
| VBM Total | | 61 | 27 | 0,00% 44,26% |
| 0001026 | | 01 | 21 | 44,2070 |
| Polling | | 135 | 73 | 54.07% |
| VBM | | 135 | 0 | 0.00% |
| Total 0001027 | | 135 | 73 | 54,07% |
| Polling | | 197 | 108 | 54.82% |
| VBM | | 197 | -0 | 0.00% |
| Total | | 197 | 108 | 54.82% |
| 0001028 Polling | | 4 | 2 | 50.00% |
| VBM | | 4 | 0 | 0.00% |
| Total | | 4 | 2 | 50.00% |
| 0001029 | | TO | - | 26 040/ |
| Polling VBM | | 19 19 | 7 | 36.84% 0.00% |
| Total | | 19 | 7 | 36.84% |
| 0001030 | | | ^ | |
| Polling VBM | | 0 | 0 | 1 |
| Total | - | 0 | 0 | |
| 0001031 | | | | |
| Polling | | 227 | 94 | 41.41% |
| VBM Total | | 227 227 | 94 | 0.00% 41,41% |
| 0001032 | | 221 | 74 | 41,4170 |
| Polling | 1 | 97 | 32 | 32.99% |
| VBM | | 97 | 0 | 0.00% |
| Total 0001033 | | 97 | 32 | 32.99% |
| Polling | | 9 | 4 | 44.44% |
| VBM | | 9 | 0 | 0.00% |
| Total 0001034 | | 9 | 4 | 44.44% |
| Polling | | 128 | 63 | 49.22% |
| VBM | | 128 | 0 | 0.00% |
| Total | | 128 | 63 | 49.22% |
| 0001035 Polling | | 121 | 43 | 32.82% |
| VBM | | 131 131 | - 0 | 0.00% |
| Total | | 131 | 43 | 32.82% |
| 0001036 | | 2 | ^ | 100 000 |
| Polling VBM | | 2 2 | 0 | 100.00% 0.00% |
| Total | | 2 | 2 | 100.00% |
| 0001037 | | | | |
| Polling | J | 0 | 0 | -1 |

Statement of Votes Cast
Presidential Primary Election

SOVC For B20 0 State Center Community College, All Counters, Measure C

Date:07/01/16
Time:11:19:52
Page:30 of 62

| | | TURN OUT | | |
|--------------------|-------------|------------|-----|---------------------|
| | | | | |
| | Reg. Voters | Cards Cast | | % Turnout |
| VBM | | 0 | | |
| Total | | 0 | 0 | |
| 0001038 | | 4 | 2 | 75 000 |
| Polling VBM | | 4 4 | 3 | 75.00% |
| Total | | 4 | 3 | 75.00% |
| 0001039 Polling | | 56 | 43 | 76.79% |
| VBM | | 56 | 0 | 0.00% |
| Total | | 56 | 43 | 76.79% |
| 0001040 | | 169 | 57 | 33.73% |
| Polling VBM | | 169 | 57 | 0.00% |
| Total | | 169 | 57 | 33.73% |
| 0001041 | | Ĭ | ĭ | 100.00% |
| Polling VBM | | i | 0 | 0.00% |
| Total | | i | ĭ | 100.00% |
| 0001042 | | | | 90 000 |
| Polling VBM | | 5 5 | 4 | 80.00% |
| Total | | 5 | 4 | 80.00% |
| 0001043 | | | 30 | 00.000 |
| Polling VBM | | 5 | 4 | 80.00% |
| Total | | 5 | 4 | 80.00% |
| 0001044 | | | | |
| Polling VBM | | 0 | 0 | |
| Total | | 0 | 0 | |
| 0001045 | | | _ | |
| Polling VBM | | 3 3 | 2 | 66.67% 0.00% |
| Total | | 3 | 2 | 66.67% |
| 0001046 | | | | |
| Polling | | 5 | 0 | 0.00% |
| VBM Total | | 5 | 0 | 0.00% |
| 0001047 | | | 50 | . reconstitution of |
| Polling | | 0 | 0 | |
| VBM Total | - | 0 | 0 | |
| 0001048 | | 9 | V | |
| Polling | | 0 | 0 | |
| VBM Total | _ | 0 | 0 | |
| 0001049 | | | U | |
| Polling | | 92 | 32 | 34.78% |
| VBM Total | | 92 92 | 32 | 0.00% 34.78% |
| 0001050 | | 74 | 34 | JT. 107 |
| Polling | | 19 | 8 | 42.11% |
| VBM | _ | 19 | 0 | 0.00% |
| Total 0001051 | | 17 | 8 | 42.11% |
| Polling | | 226 | 139 | 61.50% |
| VBM | | 226 | 0 | 0.00% |
| Total 0001052 | | 226 | 139 | 61.50% |
| Polling | | 50 | 28 | 56.00% |
| VBM | | 50 | 0 | 0.00% |
| Total 0001053 | | 50 | 28 | 56.00% |

Date:07/01/16

Presidential Primary Election

SOVC For B20 0 State Center Community College, All Counters, Measure C

| | 0 10101 | D20 0 Dt | are c | CIITOI |
|--------------------|-------------|------------|-----------------|------------------|
| | | TURN OUT | | |
| | Reg. Voters | Cards Cast | : " | % Turnout |
| Polling | | 10 | 9 | 90.00% |
| VBM | | 10 | ó | 0.00% |
| Total | | 10 | 9 | 90,00% |
| 0001054 | | 0 | 0 | |
| Polling VBM | | 0 | 0 | |
| Total | | 0 | 0 | - |
| 0001055 | | | | |
| Polling | | 85 | 66 | 77.65% |
| VBM Total | | 85 85 | 66 | 0.00% 77.65% |
| 0001056 | | 03 | 00 | 11,057 |
| Polling | | 172 | 106 | 61.63% |
| VBM | | 172 | 0 | 0.00% |
| Total 0001057 | | 172 | 106 | 61.63% |
| Polling | | 230 | 139 | 60.43% |
| VBM | | 230 | 0 | |
| Total | | 230 | 139 | 60.43% |
| 0001058 | | | | |
| Polling VBM | | 0 | 0 | 3 |
| Total | | 0 | 0 | |
| 0001059 | | • | Ü | |
| Polling | | 5 | 3 | 60.00% |
| VBM | | 5 | 0 | 0.00% |
| Total 0001060 | | 3 | 3 | 60.00% |
| Polling | | 1 | 0 | 0 00% |
| VBM | | 1 | 0 | 0.00% |
| Total | | 1 | 0 | 0.00% |
| 0001061 Polling | | 7 | 0 | 0.00% |
| VBM | | 7 | 0 | 0.00% |
| Total | | 7 | 0 | 0.00% |
| 0001062 | | | | |
| Polling | | 200 | 51 | 25.50% |
| VBM Total | | 200 | 51 | 25.50% |
| 0001063 | | 200 | 31 | 23.30% |
| Polling | l l | 121 | 22 | 18.18% |
| VBM | | 121 | 0 | 0.00% |
| Total | | 121 | 22 | 18.18% |
| 0001064 Polling | | 56 | 30 | 53.57% |
| VBM | | 56 | .0 | 0.00% |
| Total | | 56 | 30 | 53.57% |
| Total | | | | |
| Polling | 1/12 | 0787 | 64639 | 16.13% |
| VBM | | 0787 | 99317 163956 | 24.78% 40.91% |

| | | | Ct. t | CNI | | | | D-407/01/1 |
|---|--------------|-------------------|-------------|-------------|--------------------------|-----------------|-------------------|------------------------------|
| | | D | | of Votes Ca | | | | Date:07/01/1 Time:11:19:5 |
| | uae ba | | | Primary Ele | | | | Page:32 of 6 |
| SO | VC For B2 | 20 0 State C | | munity Coll | ege, | All Counte | rs, M | easure C |
| | 1 | | MEASU | JRE C | #1 | | | |
| | ľ | | | | | | | |
| | Reg. Voters | Times Counted | Total Votes | BONDS - YES | | BONDS - NO | | |
| | | | | | | | | |
| * · · · · · · · · · · · · · · · · · · · | | | | | | | | |
| Jurisdiction Wide 0000014 | | | | | | | | |
| Polling | 767 | | 118 | | 54.24% | | 45.76% | |
| VBM Total | 767 767 | | 239 357 | | 46.03% 48.74% | | 53.97% | |
| 0000015 | | | | | | | | |
| Polling VBM | 1574 1574 | 199 456 | 188 432 | | 56.38% 48.15% | | 43.62% 51.85% | |
| Total | 1574 | | 620 | | - Control winds a brings | | 49.35% | |
| 0000016 Polling | 1221 | 207 | 196 | 117 | 59.69% | 79 | 40.31% | |
| VBM | 1221 | 344 | 327 | 170 | 51.99% | 157 | 48.01% | |
| Total 0000017 | 1221 | 551 | 523 | 287 | 54.88% | 236 | 45.12% | |
| Polling | 1532 | | 226 | | 69.47% | | 30.53% | |
| VBM Total | 1532 1532 | | 338 564 | | 62,72% 65,43% | | 37.28% 34.57% | |
| 0000018 | | | | | | | | |
| Polling VBM | 1230 1230 | | 149 213 | | 77.85% 67.14% | | 22.15% 32.86% | |
| Total | 1230 | | 362 | | 71.55% | 103 | 28.45% | |
| 0000019 Polling | 1210 | 156 | 146 | 110 | 81.51% | 27 | 18.49% | |
| VBM | 1210 | 224 | 207 | 167 | 80.68% | 40 | 19.32% | |
| Total 0000020 | 1210 | 380 | 353 | 286 | 81.02% | 67 | 18.98% | |
| Polling | 1206 | | 140 | | 84.29% | | 15.71% | |
| VBM Total | 1206 1206 | 199 347 | 192 332 | | 75.00% 78.92% | 48 | 25.00% | |
| 0000021 | | | | | | | | |
| Polling VBM | 1442 1442 | 196 391 | 179 373 | | 63.69% 60.59% | | 36.31% 39.41% | |
| Total | 1442 | 587 | 552 | | 61.59% | 212 | 38.41% | |
| 0000022 Polling | 822 | 74 | 68 | 45 | 66.18% | 23 | 33.82% | (|
| VBM | 822 | 178 | 164 | 90 | 54.88% | 74 | 45.12% | |
| Total 0000023 | 822 | 252 | 232 | 135 | 58.19% | 97 | 41.81% | |
| Polling | 903 | 114 | 105 | | 57.14% | | 42.86% | |
| VBM Total | 903 | 239 353 | 227 332 | | 48.02% 50.90% | | 51.98% 49.10% | |
| 0000024 | | | | | | | - College College | |
| Polling VBM | 1059 | 186 190 | 172 185 | | 61.05% 52.43% | 67 88 | 38.95% 47.57% | |
| Total | 1059 | 376 | 357 | 202 | 56.58% | 155 | 43.42% | |
| 0000025 Polling | 1282 | 149 | 144 | 77 | 53,47% | 67 | 46.53% | |
| VBM | 1282 | 370 | 353 | 197 | 55.81% | 156 | 44.19% | |
| Total 0000026 | 1282 | 519 | 497 | 274 | 55.13% | 223 | 44.87% | £ |
| Polling | 661 | 81 | 79 | | 65.82% | | 34.18% | 1 |
| VBM Total | 661 | 208 289 | 196 275 | 124 176 | 63.27% 64.00% | 72 99 | | |
| 0000027 | | | | | | | ATTACAS OF AN | 1 |
| Polling VBM | 1045 1045 | 134 298 | 130 290 | | 55,38% 56.90% | 58 125 | 44.62% 43.10% | |
| Total | 1045 | 432 | 420 | | 56.43% | 183 | 43.10% | |
| 0000028 Polling | 900 | 160 | 155 | 02 | 60.00% | 62 | 40.00% | |
| VBM | 900 | 214 | 199 | 99 | 49.75% | 100 | 50.25% | |
| Total 0000029 | 900 | 374 | 354 | 192 | 54.24% | 162 | 45.76% | |
| Polling | 418 | 76 | 75 | 41 | 54.67% | 34 | 45.33% | |

| | | | | G | CII | | | | | 2040.07/01/1 |
|-----------------------|-----------|-------------------|-------------------|-------------|-------------|---------------------------|------------|---|----------|-------------------------------|
| l | | | n. | | of Votes Ca | | | | | Date:07/01/10 ime:11:19:52 |
| | GOVG E- | D2 | | | Primary Ele | | A 11 . C | 3.4 | F | Page:33 of 62 |
| | SOVC For | r B2 | o o State C | | munity Coll | ege, | All Counte | rs, M | easure (| <u> </u> |
| | | | | MEASU | JRE C | | | | | |
| | | | | | | | | | | |
| | Reg. Vote | ers | Times Counted | Total Votes | BONDS - YES | | BONDS - NO | | | |
| | | | | | | | | | | |
| VBM | | 418 | 100 | 97 | | | | | | |
| Total 0000030 | | 418 | 176 | 172 | 93 | 54.07% | 79 | 45.93% | | |
| Polling VBM | | 381 381 | 53 90 | 51 90 | | 60.78% 53.33% | 20 42 | 39.22% 46.67% | | |
| Total | | 381 | 143 | 141 | 79 | 56.03% | 62 | 43.97% | | |
| 0000031 Polling | | 331 | 66 | 61 | | | 30 | 49.18% | | |
| VBM Total | | 331 | | | | 48.84% | 44 74 | 51.16% | | |
| 0000032 Polling | | 1367 | 259 | 248 | | 67.34% | | | | |
| VBM | | 1367 | 357 | 345 | 211 | 61.16% | 134 | 32.66% 38.84% | | |
| Total 0000033 | | 1367 | 616 | 593 | 378 | 63.74% | 215 | 36.26% | | |
| Polling | | 824 | 154 | 150 | | 56.00% | | 44.00% | | |
| VBM Total | | 824 824 | 148 302 | 145 295 | | 60.00% 57.9 7 % | 58 124 | 40.00% | | |
| 0000034 Polling | | 776 | 153 | 150 | 85 | 56,67% | 65 | 43.33% | | |
| VBM | | 776 | 184 | 178 | 106 | 59.55% | 72 | 40.45% | | |
| Total 0000035 | | 776 | 337 | 328 | 191 | 58.23% | 137 | 41.77% | | |
| Polling VBM | | 718 718 | 121 201 | 119 196 | | 62.18% 57.14% | 45 84 | 37.82% 42.86% | | |
| Total | | 718 | 322 | 315 | 186 | 59.05% | 129 | 40.95% | | |
| 0000036 Polling | | 956 | 183 | 176 | 104 | 59.09% | 72 | 40.91% | | |
| VBM Total | | 956 956 | 284 467 | 269 445 | | 50.93% 54.16% | | 49.07% 45.84% | | |
| 0000037 | | | | | | | | 0.00 | | |
| Polling VBM | | 1287 1287 | 273 455 | 265 439 | 133 225 | 50.19% 51.25% | | 49.81% 48.75% | | |
| Total 0000038 | | 1287 | 728 | 704 | 358 | 50,85% | | 49.15% | | |
| Polling | 1 | 908 | 132 | 125 | | 81,60% | | 18.40% | | |
| VBM Total | | 908 908 | 139 271 | 131 256 | | 76.34% 78.91% | 31 54 | 23.66% | | |
| 0000039 Polling | | | | | | 81,33% | | 540000000000000000000000000000000000000 | | |
| VBM | | 685 685 | 86 106 | 75 101 | 80 | 79.21% | 21 | 18.67% 20.79% | | |
| Total 0000040 | | 685 | 192 | 176 | 141 | 80.11% | 35 | 19.89% | | |
| Polling | 1 | 693 | 139 | 127 | | 79.53% | | 20.47% | | |
| VBM Total | | 693 693 | 100 239 | 96 223 | | 67.71% 74.44% | 57 | 32.29% 25.56% | | |
| 0000041 Polling | | 706 | 146 | 138 | 104 | 75.36% | | 24.64% | | |
| VBM | | 706 | 198 | 191 | 93 | 48.69% | 98 | 51.31% | | |
| Total 0000042 | | 706 | 344 | 329 | 197 | 59.88% | 132 | 40.12% | | |
| Polling VBM | | 1011 1011 | 183 224 | 164 220 | | 66.46% 57.73% | 55 | 33.54% 42.27% | | |
| Total | | 1011 | 407 | 384 | | 61.46% | | 38.54% | | |
| 0000043 Polling | | 702 | 91 | . 82 | 70 | 85,37% | 12 | 14.63% | | |
| VBM Total | | 702 702 | 125 216 | 119 201 | | 73.11% | 32 | 26.89% | | |
| 0000044 | | | | | | | | 21.89% | | |
| Polling VBM | | 1297 1297 | 178 374 | 168 350 | | 67.86% 68.86% | | 32.14% 31.14% | | |
| Total 0000045 | | 1297 | 552 | 518 | | 68.53% | | 31.47% | | |

Date:07/01/16

Presidential Primary Election B20 0 State Center Community College, All Counters, Measure C Time:11:19:52 Page:34 of 62

| | | | MEASI | URE C | | | Î |
|--------------------|-------------|---------------|-------------|-------------|-------------------------|-----------|------------------|
| | Reg, Voters | Times Counted | Total Votes | BONDS - YES | ВО | NDS - NO | |
| Polling | 927 | | | | 69,44% | | 30.56% |
| VBM | 927 | | | | 66.67% | 56 | 33.33% |
| Total 0000046 | 927 | 334 | 4 312 | . 212 | 67.95% | 100 | 32.05% |
| Polling | 751 | 113 | 8 114 | . 80 | 70.18% | 34 | 29.82% |
| VBM | 751 | | | | 71.25% | | 28.75% |
| Total | 751 | 284 | 4 274 | 194 | 70.80% | 80 | 29.20% |
| 0000047 | 01/ | | 7 0/ | | 76 7407 | 20 | 22.2504 |
| Polling VBM | 816 | | | | 76,74% 76.23% | | 23.26% 23.77% |
| Total | 816 | | | | 76.44% | 49 | 23.56% |
| 0000048 | | | | | | 75 | 25.0070 |
| Polling | 620 | | | | 85,96% | | 14.04% |
| VBM | 620 | | | | 85.45% | | 14.55% |
| Total 0000049 | 620 | 232 | 2 224 | 192 | 85.71% | 32 | 14.29% |
| Polling | 1070 | 209 | 9 200 | 153 | 76.50% | 47 | 23.50% |
| VBM | 1070 | | | | | | 32.99% |
| Total | 1070 | | | | 71.79% | 112 | 28,21% |
| 0000050 | | | | | | | |
| Polling | 1004 | | | | 70,30% | 49 | 29.70% |
| VBM Total | 1004 | | | | 73.38% 72.20% | 70 119 | 26.62% 27.80% |
| 0000051 | 1004 | 43. | 7 420 | 307 | 12,2070 | 117 | 27,0070 |
| Polling | 776 | 5 76 | 5 72 | 64 | 88.89% | 8 | 11.11% |
| VBM | 776 | | | | | 25 | 16.45% |
| Total 0000052 | 776 | 23 | 7 224 | 191 | 85.27% | 33 | 14.73% |
| Polling | 1036 | 5 11' | 7 106 | 94 | 88.68% | 12 | 11.32% |
| VBM | 1036 | | | | | 35 | 19.44% |
| Total | 1036 | | | | 83.57% | 47 | 16.43% |
| 0000053 | | | | | | | |
| Polling | 1089 | | | | 82.41% | | 17.59% |
| VBM Total | 1089 | | | | 76.02% 78.49% | 60 | 23.98% |
| 0000054 | 1005 | 291 | 2 219 | 219 | 70.4970 | 00 | 21.3170 |
| Polling | 1026 | 12 | 7 119 | 99 | 83.19% | 20 | 16.81% |
| VBM | 1026 | | | | 83.65% | 26 | 16.35% |
| Total | 1026 | 292 | 2 278 | 232 | 83.45% | 46 | 16.55% |
| 0000055 Polling | 1243 | 174 | 161 | 104 | 64.60% | 57 | 35.40% |
| VBM | 1243 | | | | 64.53% | 116 | 35.47% |
| Total | 1243 | | | | 64.55% | 173 | 35.45% |
| 0000056 | | | | | | | 10000000 |
| Polling | 321 | | | | 69.44% | 11 | |
| VBM Total | 321 321 | | | | 59.22% | 42 | 40.78% |
| 0000057 | 321 | 142 | 2 139 | 86 | 61.87% | 53 | 38.13% |
| Polling | 928 | 158 | 3 151 | 131 | 86.75% | 20 | 13.25% |
| VBM | 928 | | | | 75.15% | | 24.85% |
| Total | 928 | 332 | 2 320 | 258 | 80.63% | 62 | 19.38% |
| 0000058 | | | | 20 | 60.000/ | | 2.5.000 |
| Polling VBM | 389 | | | | 63,93% 66,38% | 39 | 36.07% |
| Total | 389 | | | | 65.54% | 61 | 33.62% 34.46% |
| 0000059 | | 102 | _ 1// | 110 | 33.3 170 | 01 | 51.70/0 |
| Polling | 810 | | | 87 | 76.99% | | 23.01% |
| VBM | 810 | | | | 60.96% | 57 | 39.04% |
| Total | 810 | 27: | 5 259 | 176 | 67.95% | 83 | 32.05% |
| 0000060 Polling | 869 | 145 | 5 137 | 87 | 63.50% | 50 | 36.50% |
| VBM | 869 | | | | 62.54% | 106 | 37.46% |
| Total | 869 | | | | 62.86% | 156 | 37.14% |
| | , | 132 | .20 | _31 | | 200 | |

| | | | | | ~ | 277 | | | | D . 05/01/16 |
|-----------------------|-----|-------------|--------------|---------------|-------------|-------------|---------------------------|------------|------------------|--------------------------------|
| | | | | | | of Votes Ca | | | | Date:07/01/16 Time:11:19:52 |
| | | | | P | residential | Primary Ele | ction | | | Page:35 of 62 |
| | SOV | /C For | B_2 | 20 0 State C | Center Con | munity Coll | ege, | All Counte | rs, M | leasure C |
| 11 | | | | | MEAS | URE C | | | | 1 |
| | | | | | | | | | | |
| | | Reg. Voters | ii) | Times Counted | Total Votes | BONDS - YES | | BONDS - NO | | |
| | | Keg. Voicis | | Times Counted | Total votes | BONDS - 1ES | | BONDS - NO | | |
| | | | | | | | | | | |
| 0000061 | | | | | | | | | | |
| Polling VBM | | | 738 | 184 | | | 51.14% | | 48.86% | |
| Total | | | 738 738 | 218 402 | | | 58.60% 55.24% | | 41.40% | |
| 0000062 Polling | | | 1084 | 188 | 18 | 5 122 | 65.050/ | 62 | 24.050/ | |
| VBM | | | 1084 | 293 | | | 65.95% 61. 79 % | | 34.05% 38.21% | |
| Total 0000063 | | | 1084 | 481 | 46 | 5 295 | 63.44% | 170 | 36.56% | |
| Polling | | | 1006 | 176 | | 9 115 | 68.05% | 54 | 31.95% | |
| VBM Total | | | 1006 | 145 321 | | | | | 26.24% | |
| 0000064 | | | 1000 | 321 | 31 | 0 219 | 70,0370 | 91 | 29.3370 | |
| Polling VBM | | | 677 677 | 83 173 | | | 67.53% 70.48% | | 32.47% 29.52% | |
| Total | | | 677 | 256 | | | | | 30.45% | |
| 0000065 Polling | | | 949 | 173 | 16 | 0 127 | 79.38% | 22 | 20.63% | |
| VBM | | | 949 | 153 | | | | | 17.81% | |
| Total 0000066 | | | 949 | 326 | 30 | 6 247 | 80.72% | 59 | 19.28% | |
| Polling | | | 1030 | 166 | 16 | 2 118 | 72.84% | 44 | 27.16% | |
| VBM Total | | | 1030 | 120 286 | | | | | 18.64% | |
| 0000067 | | | 1030 | | | | | | 23.3170 | |
| Polling VBM | | | 699 699 | 173 126 | | | 66.27% | | 33.73% | |
| Total | | | 699 | 299 | | | | | 34.43% | |
| 0000068 Polling | | | 1058 | 210 | 20 | 2 120 | 63.55% | 74 | 36.45% | |
| VBM | | | 1058 | 259 | | | 60.16% | 102 | 39.84% | |
| Total 0000069 | | | 1058 | 469 | 45 | 9 283 | 61.66% | 176 | 38.34% | , |
| Polling | | | 644 | 99 | 9 | 4 72 | 76.60% | 22 | 23.40% | |
| VBM Total | | | 644 | 117 216 | | | 68.27% | | 38.60% 31.73% | |
| 0000070 | | | | | | | | | | |
| Polling VBM | | | 681 681 | 63 191 | 6 18 | | 58.33% 51.63% | | 41.67% 48.37% | |
| Total | | | 681 | 254 | | | | | | |
| 0000071 Polling | | | 524 | 91 | 8 | 7 52 | 60.92% | 24 | 39.08% | |
| VBM | | | 524 | 147 | 14 | 1 70 | 49.65% | | 50.35% | |
| Total 0000072 | | | 524 | 238 | 22 | 8 123 | 53.95% | 105 | 46.05% | |
| Polling | | | 655 | 139 | 13 | 1 77 | 58.78% | 54 | 41.22% | |
| VBM Total | | | 655 655 | 201 340 | | | 51.28% | | 48.72% | |
| 0000073 | | | 055 | 340 | 32 | 6 177 | 54.29% | 149 | 45.71% | ĺ |
| Polling VBM | | | 1297 1297 | 129 258 | | | 84.30% 81.89% | 19 | 15.70% 18.11% | |
| Total | _ | | 1297 | 387 | | | | | 17.31% | |
| 0000074 | | | | 1.40 | 10 | 7 100 | | | | |
| Polling VBM | | | 1298 1298 | 142 219 | 20 | 9 191 | | 18 | 16.54% 8.61% | |
| Total 0000075 | | | 1298 | 361 | 33 | 5 297 | | | 11.61% | |
| Polling | | | 1113 | 138 | 12 | 7 83 | 65.35% | 44 | 34.65% | |
| VBM Total | | | 1113 | 372 510 | 35 | 5 187 | 52.68% | 168 | 47.32% | |
| 0000076 | | | | 510 | 48 | 2 2 / 0 | 56.02% | 212 | 43.98% | |
| Polling | | | 570 | 67 | | | 87.30% | 8 | 12.70% | |
| VBM | | U. | 570 | 137 | 12 | 5 72 | 57.14% | 54 | 42.86% | 1 |

Presidential Primary Election B20 0 State Center Community College, All Counters, Measure C MEASURE C Date:07/01/16 Time:11:19:52 Page:36 of 62

| | | | MEASU | JRE C | | 2) | 1 |
|--------------------|-------------------|---------------|-------------|-------------|------------------|------------|--|
| | | | | | | | |
| | | | | kr. | | 41 | |
| | Reg. Voters | Times Counted | Total Votes | BONDS - YES | | BONDS - NO | |
| | | | | | | | |
| | | | | | | | |
| Total | 570 | 204 | 189 | 127 | 67.20% | 62 | 32.80% |
| 0000077 Polling | 365 | 51 | 45 | 23 | 51-11% | 22 | 48.89% |
| VBM | 365 | | | | 50.39% | | A STATE OF THE STA |
| Total | 365 | 184 | | | 50,57% | | 49.43% |
| 0000078 Polling | 1017 | 162 | 154 | 57 | 37,01% | 07 | 62.99% |
| VBM | 1017 | | | | 48.18% | | 51.82% |
| Total | 1017 | | | | 45,29% | | 54.71% |
| 0000079 | 505 | | 0.0 | 40 | .= =00.4 | | |
| Polling VBM | 595 595 | | | | 47.78% 44.56% | | 52.22% 55.44% |
| Total | 595 | | | | 45.58% | | 54.42% |
| 0000080 | | | | | | | 1 |
| Polling VBM | 1104 1104 | | | | 46.26% 44.38% | | 53.74% |
| Total | 1104 | | | | 45.10% | | 55.62% 54.90% |
| 0000081 | 110. | 012 | 5,2 | 207 | 10,1070 | 323 | 31,3070 |
| Polling | 901 | | | | 38.89% | | 61.11% |
| VBM Total | 901 | | 292 436 | | 44.86% | | 55.14% 57.11% |
| 0000082 | 701 | 431 | 450 | 167 | 42.07/0 | 249 | 37.1170 |
| Polling | 754 | | | | 48.31% | | 51.69% |
| VBM | 754 | | | | 48.99% | | 51.01% |
| Total 0000083 | 754 | 377 | 365 | 178 | 48.77% | 187 | 51.23% |
| Polling | 885 | 125 | 120 | _50 | 41.67% | 70 | 58.33% |
| VBM | 885 | | | | 48.05% | | 51.95% |
| Total 0000084 | 885 | 443 | 428 | 198 | 46.26% | 230 | 53.74% |
| Polling | 795 | | 150 | 64 | 42.67% | 86 | 57.33% |
| VBM | 795 | | | 135 | 46.39% | 156 | 53.61% |
| Total 0000085 | 795 | 452 | 441 | 199 | 45.12% | 242 | 54.88% |
| Polling | 1013 | 181 | 175 | 69 | 39.43% | 106 | 60.57% |
| VBM | 1013 | | | | 43.15% | | 56.85% |
| Total | 1013 | 537 | 518 | 217 | 41.89% | 301 | 58.11% |
| 0000086 Polling | 1312 | 243 | 236 | 111 | 47.03% | 125 | 52.97% |
| VBM | 1312 | | | 195 | 43.53% | | |
| Total | 1312 | 713 | 684 | 306 | 44.74% | | 55.26% |
| 0000088 Polling | 576 | 6.1 | 59 | 20 | 47 469/ | 2.1 | 50 5407 |
| VBM | 576 | | | | 47.46% 65.12% | 31 75 | 52.54% 34.88% |
| Total | 576 | | | | 61.31% | | 38.69% |
| 0000089 | | 100 | | 150 | 0.4.5504 | | |
| Polling VBM | 1455 1455 | | 177 253 | | 84.75% 75.89% | | 15.25% 24.11% |
| Total | 1455 | | 430 | | 79.53% | | 20.47% |
| 0000090 | | | | | | | 3,600 |
| Polling | 1119 | | | | 79.37% | | 20,63% 31.69% |
| VBM Total | 1119 | | | | 68.31% 72.09% | | 27.91% |
| 0000091 | | 370 | 303 | 200 | 12.0770 | 105 | 27.5180 |
| Polling | 723 | | 129 | 100 | 77.52% | | 22.48% |
| VBM Total | 723 723 | | 152 281 | 101 201 | 66.45% 71.53% | | 33.55% 28.47% |
| 0000092 | 123 | 298 | 281 | 201 | /1.33% | 80 | 20.4770 |
| Polling | 968 | | 110 | 77 | 70.00% | 33 | 30.00% |
| VBM | 968 | | | | 64.86% | 65 | |
| Total 0000093 | 968 | 304 | 295 | 197 | 66.78% | 98 | 33.22% |
| Polling | 1224 | 178 | 173 | 103 | 59.54% | 70 | 40.46% |
| - | 07 | | | | | | 50 |

| | | | | | Statement | of Votes Ca | ast | | | Date:07/01/ |
|-----------------------|-----|-------------|--------------|---------------|-------------|-------------|--------------------------|------------|------------------|---------------------------|
| | | | | P | residential | Primary Ele | ction | | | Time:11:19: Page:37 of |
| | SOV | C For | B | | | munity Coll | | All Counte | rs M | |
| | 1 | 0 1 01 | | | | URE C | 0,0,1 | in counte | 10, 111 | Casare C |
| | | | | | 11,251,40 | 0.00 | | | | |
| | | | | X II | | 12 | | v: | | |
| | | Reg. Voters | | Times Counted | Total Votes | BONDS - YES | | BONDS - NO | | |
| | | | | | | | | | | |
| | | | 1001 | 241 | | | | | 20.000 | |
| VBM Total | | | 1224 | 341 519 | | | 63.33% 62.03% | 121 191 | 36.67% 37.97% | |
| 0000094 | | | 1227 | 31) | 30. | 512 | 02.0370 | 171 | 37.9770 | |
| Polling | | | 800 | | | | 68.47% | | 31.53% | |
| VBM Total | | | 800 800 | 304 | | | 68.85% 68.71% | | 31.15% 31.29% | |
| 0000095 | | | 000 | 304 | 230 | * 202 | 00.7170 | 92 | 31.2370 | |
| Polling | | | 1350 | 216 | | | 67.80% | | 32.20% | |
| VBM Total | | | 1350 | | | | 66. 86% 67.21% | | 33.14% | , |
| 0000096 | | | 1330 | 3// | 33. | 2 3/1 | 07.21% | 181 | 32,19% | |
| Polling | | | 1323 | 190 | | | 78,57% | | 21.43% | |
| VBM | | | 1323 | 274 | | | | | 26.59% | |
| Total 0000097 | | | 1323 | 464 | 44 | 339 | 75,50% | 110 | 24.50% | |
| Polling | - 1 | | 1228 | 167 | 150 | 5 141 | 90.38% | 15 | 9.62% | |
| VBM | | | 1228 | 207 | | | 78.50% | | 21.50% | |
| Total 0000098 | | | 1228 | 374 | 350 | 298 | 83.71% | 58 | 16.29% | |
| Polling | | | 482 | 62 | 60 | 37 | 61.67% | 23 | 38.33% | |
| VBM | | | 482 | 136 | | 5 83 | 61.48% | 52 | 38.52% | |
| Total 0000099 | | | 482 | 198 | 19: | 120 | 61.54% | 75 | 38.46% | |
| Polling | | | 1243 | 185 | 17 | 77 | 43.50% | 100 | 56.50% | |
| VBM | | | 1243 | 417 | | | 48.52% | | 51.48% | |
| Total | | | 1243 | 602 | 583 | 274 | 47.00% | 309 | 53.00% | |
| 0000100 Polling | | | 251 | 29 | 2 |) 17 | 58.62% | 12 | 41.38% | |
| VBM | | | 251 | 100 | 9: | 56 | 58.95% | 39 | 41.05% | |
| Total | | | 251 | 129 | 124 | 73 | 58.87% | 51 | | |
| 0000101 Polling | | | 822 | 140 | 12: | 63 | 50,40% | 62 | 49.60% | |
| VBM | | | 822 | 216 | | | 61.43% | | 38.57% | |
| Total | | | 822 | 356 | | | 57.31% | | 42.69% | |
| 0000102 | | | 1261 | 222 | 210 | 120 | 50 450/ | 0.1 | 41.550/ | |
| Polling VBM | | | 1261 | 438 | | | 58.45% 57.11% | | 41.55% 42.89% | |
| Total | | | 1261 | 660 | | | 57.57% | | 42.43% | |
| 0000103 | | | (2) | 1.52 | 1.4. | | 51 000/ | 40 | 20 550 | |
| Polling VBM | | | 636 636 | 153 179 | | | 71.23% 65.27% | | 28.77% 34.73% | |
| Total | | | 636 | | | | 68.05% | | | |
| 0000104 | | | 1101 | | | | | | | |
| Polling VBM | | | 1129 1129 | 226 332 | | | 57.62% 50.31% | | 42.38% 49.69% | |
| Total | | | 1129 | 558 | | | 53.18% | 250 | 46.82% | |
| 0000105 | | | | | | | | | | |
| Polling VBM | | | 1390 1390 | 212 460 | | | 52.22% | | 47.78% | |
| Total | | | 1390 | 672 | | | 57.75% 56.02% | 285 | 42.25% 43.98% | |
| 0000106 | | | | | | | | | | |
| Polling | | | 1154 | 205 | | | 47.69% | | 52.31% | |
| VBM Total | | | 1154 1154 | 350 555 | | | 49.85% 49.07% | | 50.15% 50.93% | |
| 0000107 | | | 1134 | 555 | 330 | , 203 | ¬J₌∪1/0 | 2/3 | 20.2370 | |
| Polling | | | 1174 | 166 | | | 51.92% | | 48.08% | |
| VBM Total | | | 1174 | 429 | | | 57.88% | 171 | 42.12% | |
| 0000108 | | | 1174 | 595 | 562 | 316 | 56.23% | 246 | 43.77% | |
| Polling | | | 1475 | 238 | | | 53.78% | | 46.22% | |
| VBM | | | 1475 | 528 | | | 55.13% | 232 | 44.87% | |
| Total 0000109 | | | 1475 | 766 | 742 | 406 | 54.72% | 336 | 45.28% | |

Date:07/01/16

Presidential Primary Election

SOVC For B20 0 State Center Community College, All Counters, Measure C

| | | | MEAS | URE C | | | |
|--------------------|-------------|---------------|-------------|-------------|------------------|------------|------------------|
| | | | | | | | |
| | Reg. Voters | Times Counted | Total Votes | BONDS - YES | | BONDS - NO | |
| The HIME CO | 022 | 140 | 124 | | 15 500 | | 50.0104 |
| Polling VBM | 833 833 | | | | 47.79% 51.54% | | 52,21% 48,46% |
| Total | 833 | | | | 50.35% | | 49.65% |
| 0000110 | 155 | 535 | | | | | |
| Polling | 1342 | | A 400000 | | 40.00% | | |
| VBM Total | 1342 | | | | 48.34% | | 51.66% |
| 0000111 | 1342 | 133 | /11 | 327 | 43.99% | 384 | 54.01% |
| Polling | 663 | 111 | 107 | 59 | 55.14% | 6 48 | 44.86% |
| VBM | 663 | | | | 47.19% | | 52.81% |
| Total | 663 | 349 | 338 | 168 | 49,70% | 170 | 50.30% |
| 0000112 Polling | 967 | 200 | 189 | 90 | 47.62% | <u>99</u> | 52.38% |
| VBM | 967 | | | | 46.29% | | 53.71% |
| Total | 967 | | | | 46.82% | | 53.18% |
| 0000113 | | | | | | | |
| Polling | 769 769 | | | | 57.81% | | 42.19% |
| VBM Total | 769 | | | | 57.02% 57.30% | | 42.98% 42.70% |
| 0000114 | 107 | 304 | . 505 | 200 | 31.3070 | 135 | 42.7070 |
| Polling | 1097 | 169 | 154 | 98 | 63.64% | 56 | 36.36% |
| VBM | 1097 | | | | 63.37% | | |
| Total 0000115 | 1097 | 379 | 356 | 226 | 63.48% | 130 | 36.52% |
| Polling | 425 | 81 | 78 | 45 | 57.69% | 33 | 42.31% |
| VBM | 425 | | | | 57.73% | | 42.27% |
| Total | 425 | | | | 57.71% | | 42.29% |
| 0000116 | | | | 241-27 | | | F2 0207073 |
| Polling VBM | 807 807 | | | 9 0.0000 | 58.67% | | 41.33% |
| Total | 807 | | | | 60.87% 59.94% | | 39.13% 40.06% |
| 0000117 | 13992 | 500 | 235,6 | 211 | 57,7170 | , 115 | 10,007, |
| Polling | 995 | | | | 77.46% | | 22.54% |
| VBM Total | 995 995 | | | | 59.79% | | 40.21% |
| 0000118 | 993 | 373 | 362 | 247 | 68.23% | 115 | 31,77% |
| Polling | 671 | 114 | 109 | 78 | 71.56% | 31 | 28.44% |
| VBM | 671 | 135 | | | 74.22% | | 25.78% |
| Total | 671 | 249 | 237 | 173 | 73.00% | 64 | 27.00% |
| 0000119 | 000 | 172 | 1/1 | 112 | (0.570/ | 40 | 20 4204 |
| Polling VBM | 898 898 | | | 1000 | 69.57% 59.19% | | 30.43% 40.81% |
| Total | 898 | | | | 63.54% | | 36.46% |
| 0000120 | | | | | | | |
| Polling | 1497 | | | | | | 33.62% |
| VBM | 1497 | | | | 68.73% | | |
| Total 0000121 | 1497 | 569 | 536 | 363 | 67.72% | 173 | 32.28% |
| Polling | 1119 | 161 | 153 | 107 | 69.93% | 46 | 30.07% |
| VBM | 1119 | 240 | | | 68.26% | | 31.74% |
| Total | 1119 | 401 | 383 | 264 | 68.93% | 119 | 31.07% |
| 0000122 | 010 | 126 | 120 | 102 | 5 0.000/ | 27 | 20.770/ |
| Polling VBM | 918 918 | | | | 79.23% 70.97% | | 20.77% 29.03% |
| Total | 918 | | | | 74.37% | | 25.63% |
| 0000123 | | | | | | | |
| Polling | 939 | | | | 74.56% | | 25.44% |
| Total | 939 | | 171 340 | | 63.16% | | |
| 0000124 | 939 | 33 / | 340 | 234 | 68.82% | 106 | 31.18% |
| Polling | 866 | 140 | 133 | 105 | 78.95% | 28 | 21.05% |
| VBM | 866 | 1.77 | 167 | 122 | 73.05% | 45 | 26.95% |
| Total | 866 | 317 | 300 | 227 | 75.67% | 73 | 24.33% |

| | | | | Statament | of Votos Co | n at | | | Date:07/01/16 |
|--------------------|------------|-------------------|---------------|-------------|-------------|------------------|------------|------------------|---------------|
| | | | D. | | of Votes Ca | | | | Time:11:19:53 |
| 1 | CONCE | DA | | | Primary Ele | | | 3.4 | Page:39 of 62 |
| | SOVC For | B 2 | 0 0 State C | | munity Coll | ege, | All Counte | rs, M | easure C |
| | ľ | | | MEAS | URE C | | | | |
| | | | | | | | | | |
| | Reg. Voter | s [| Times Counted | Total Votes | BONDS - YES | | BONDS - NO | | |
| | | 1 | | | | | | | |
| 0000125 | | | | | | | | | |
| Polling | | 569 | 115 | | | 83.19% | | 16.81% | |
| VBM Total | | 569 569 | 127 242 | | | 71.31% | | 28.69% | |
| 0000126 | | | | | | | | | 1 |
| Polling VBM | | 994 994 | 132 139 | | | 82.68% 76.47% | | 17.32% 23.53% | |
| Total | | 994 | 271 | 263 | | 79.47% | 54 | | |
| 0000127 Polling | | 645 | 110 | 100 | 5 71 | 66.98% | . 35 | 33.02% | |
| VBM | | 645 | 141 | 14 | 107 | 75.89% | 34 | 24.11% | |
| Total 0000128 | | 645 | 251 | 247 | 178 | 72,06% | 69 | 27.94% | |
| Polling | | 422 | 78 | | | 74.29% | | 25.71% | |
| VBM Total | | 422 422 | 57 135 | | | 85.45% 79.20% | | 14.55% 20.80% | |
| 0000129 | | | | | | | | | [|
| Polling VBM | | 889 889 | 172 171 | 165 167 | | 78.79% 70.66% | | 21.21% 29.34% | |
| Total | | 889 | 343 | | | 74.70% | | 25.30% | |
| 0000130 Polling | | 671 | 101 | 96 | 73 | 76.04% | 23 | 23.96% | |
| VBM | | 671 | 134 | | | 80.77% | 25 | 19.23% | |
| Total 0000131 | | 671 | 235 | 226 | 178 | 78.76% | 48 | 21.24% | |
| Polling | | 884 | 159 | | | 73.38% | | 26.62% | |
| VBM Total | | 884 884 | 233 392 | | | 72.27% 72.73% | | 27.73% 27.27% | |
| 0000132 Polling | | 521 | 72 | 67 | 53 | 79.10% | 1.4 | 20.90% | |
| VBM | | 521 | 83 | 82 | 60 | 73.17% | 22 | 26.83% | |
| Total 0000133 | | 521 | 155 | 149 | 113 | 75.84% | 36 | 24.16% | |
| Polling | | 721 | 130 | | | 72.87% | | 27.13% | |
| VBM Total | | 721 721 | 180 310 | | | 75.58% 74.42% | | 24.42% | |
| 0000134 | | | | | | | | | |
| Polling VBM | | 809 809 | 177 206 | | | 53.80% 59.90% | | 46.20% 40.10% | |
| Total | | 809 | 383 | | | 57.10% | | 42.90% | |
| 0000135 Polling | | 746 | 113 | 109 | 86 | 78.90% | 23 | 21.10% | |
| VBM | | 746 | 156 | 148 | 101 | 68.24% | 47 | 31.76% | ļ |
| Total 0000136 | | 746 | 269 | 257 | 187 | 72.76% | 70 | 27.24% | |
| Polling | | 1089 | 135 | | | 75.00% | | 25.00% | |
| VBM Total | | 1089 | 232 367 | | | 69.50% | | 33.80% | 3 |
| 0000137 | | 740 | 0.6 | 0.0 | | | | | |
| Polling VBM | | 742 742 | 96 165 | | | 76.09% 65.64% | | 23.91% 34.36% | |
| Total | | 742 | 261 | 255 | | 69.41% | | 30.59% | |
| 0000138 Polling | | 821 | 143 | 138 | 98 | 71.01% | | 28.99% | |
| VBM Total | | 821 821 | 195 338 | | | 75.27% 73.46% | 46 86 | 24.73% 26.54% | |
| 0000139 | | | | 324 | | | | | |
| Polling VBM | | 644 644 | 101 135 | 99 | | 73.74% 75.57% | | 26.26% 24.43% | |
| Total | | 644 | 236 | | | 74.78% | | | |
| 0000140 Polling | | 958 | 106 | 104 | L QA | 80.77% | 20 | 19.23% | |
| VBM | I. | 958 | 189 | | | 72.16% | | 27.84% | |

| | - | | _ | | | | | | | | |
|--------------------|----|-------------|----------------------|------------------|-------------|----------|-------------|------------------|------------|------------------|--------------------------------|
| l | | | | | | | of Votes Ca | | | | Date:07/01/16 Time:11:19:53 |
| | | | | \mathbf{P}_{1} | residential | Pr | rimary Elec | ction | | | Page:40 of 62 |
| | SO | VC For | B2 | 0 0 State C | Center Con | nm | unity Coll | ege. | All Counte | rs, M | |
| | | | | | MEA | | | | | | 1 |
| | | | | | | | | | | | |
| | | Ď Ÿ. | 16 | T: 0 | lm . 137 | l p | ONDA MEG | | Inouna wa | | |
| | 0 | Reg. Voters | | Times Counted | Total Votes | B | SONDS - YES | | BONDS - NO | | |
| | | | | | | | | | | | |
| Total | | | 958 | 295 | 2.8 | 80 | 211 | 75.36% | 69 | 24.64% | |
| 0000141 | | | | | | | | | | | |
| Polling VBM | | | 1005 | 137 196 | | 33 90 | | 69,92% 72.63% | | 30.08% 27.37% | |
| Total | | | 1005 | 333 | | 23 | | 71.52% | | 28.48% | |
| 0000142 Polling | | | 858 | 155 | 14 | 42 | 97 | 68.31% | 45 | 31.69% | |
| VBM | | | 858 | 178 | 17 | 74 | 121 | 69.54% | 53 | 30.46% | |
| Total 0000143 | | | 858 | 333 | 31 | 16 | 218 | 68.99% | 98 | 31.01% | |
| Polling | | | 842 | 112 | | 08 | | 63.89% | | 36.11% | |
| VBM Total | | | 842 | 178 290 | | 71 79 | 134 203 | 78.36% | 37 76 | 21.64% | |
| 0000144 | | | | | | | | | | | |
| Polling VBM | | | 616 616 | 98 114 | | 94 10 | 72 86 | 76.60% 78.18% | | 23.40% 21.82% | |
| Total | | | 616 | 212 | | 04 | 158 | 77,45% | | 22.55% | |
| 0000145 Polling | | | 522 | 86 | - | 75 | 64 | 85.33% | 11 | 14.67% | |
| VBM | | | 522 | 84 | | 77 | 69 | 89.61% | 8 | 10.39% | |
| Total 0000146 | | | 522 | 170 | 15 | 52 | 133 | 87,50% | 19 | 12.50% | |
| Polling | | | 558 | 98 | | 93 | | 75,27% | | 24,73% | |
| Total | | | 558 558 | 155 253 | | 46 39 | 109 179 | 74.66% | | 25.34% 25.10% | |
| 0000147 | | | | | | | | | | | |
| Polling VBM | | | 920 920 | 125 171 | | 19 69 | | 80,67% 78,70% | | 19.33% 21.30% | |
| Total | | | 920 | 296 | | 88 | 229 | 79.51% | | 20.49% | |
| 0000148 Polling | | 1 | 1253 | 133 | 12 | 23 | 98 | 79,67% | 25 | 20.33% | |
| VBM | | 1 | 1253 | 233 | 22 | 22 | 173 | 77.93% | 49 | 22.07% | |
| Total 0000149 | | 1 | 1253 | 366 | 34 | 45 | 271 | 78,55% | 74 | 21.45% | |
| Polling | | | 532 | 63 | | 59 | 51 | 86,44% | | 13.56% | |
| VBM Total | | | 532 532 | 52 115 | 1 | 51 10 | 95 | 86.27% | 15 | 13.73% 13.64% | |
| 0000150 | | | | | | | | | | | |
| Polling VBM | | | 1098 1 098 | 193 198 | | 81 87 | | 68.51% 72.73% | | 31.49% 27.27% | |
| Total | | | 1098 | 391 | | 68 | 260 | 70.65% | 108 | 29.35% | |
| 0000151 Polling | | | 802 | 112 | 10 | 05 | 80 | 76,19% | 25 | 23.81% | |
| VBM | | | 802 | 149 | 14 | 44 | 107 | 74.31% | 37 | 25.69% | |
| Total 0000152 | | | 802 | 261 | 24 | 49 | 187 | 75.10% | 62 | 24.90% | |
| Polling | | | 1088 | 165 | | 54 | | 81.17% | | 18.83% | |
| VBM Total | | | 1088 | 206 371 | | 55 | | 78.61% | | 21.39% | |
| 0000153 | | <u> </u> | | | | | | | | | |
| Polling VBM | | | 926 926 | 148 205 | | 40 94 | | 72.86% 69.59% | | 27.14% 30.41% | |
| Total | | | 926 | 353 | | 34 | | 70,96% | | 29.04% | |
| 0000154 Polling | | | 845 | 156 | 14 | 46 | 102 | 69.86% | 44 | 30:14% | 6 |
| VBM | | | 845 | 145 | 13 | 38 | 103 | 74.64% | 35 | 25.36% | |
| Total 0000155 | | | 845 | 301 | 28 | 84 | 205 | 72.18% | 79 | 27.82% | |
| Polling | | | 277 | 34 | | 30 | 27 | 90.00% | 3 | 10.00% | |
| VBM Total | | | 277 277 | 32 66 | | 30 50 | | 76.67% 83.33% | 10 | 23.33% 16.67% | |
| 0000156 | | | | | | | | | | | |
| Polling | | I | 525 | 54 | - 4 | 53 | 50 | 94.34% | 3 | 5.66% | |

Date:07/01/16

Presidential Primary Election B20 0 State Center Community College, All Counters, Measure C SOVC For

| | | | MEAS | URE C | | | |
|--------------------|-------------------|---------------|-------------|-------------|------------------|------------|------------------|
| | | | | | | | |
| | Reg. Voters | Times Counted | Total Votes | BONDS - YES | | BONDS - NO | |
| VBM | 525 | 67 | 63 | 55 | 87.30% | 8 | 12 700/ |
| Total | 525 | | | | 90.52% | | 9.48% |
| 0000157 | | | | 1.00 | 30.0270 | 11 | 2.1070 |
| Polling | 791 | | | | | | 17.72% |
| VBM | 791 791 | | | | | | 27.74% |
| Total 0000158 | 791 | 239 | 234 | 177 | 75.64% | 57 | 24.36% |
| Polling | 963 | 88 | 81 | 59 | 72.84% | 22 | 27.16% |
| VBM | 963 | | 166 | 121 | 72.89% | 45 | 27.11% |
| Total | 963 | 266 | 247 | 180 | 72.87% | 67 | 27.13% |
| 0000159 Polling | 814 | 126 | 118 | 99 | 83.90% | 19 | 16.10% |
| VBM | 814 | | | | 70.63% | | 29.37% |
| Total | 814 | | | | 76.63% | | 23.37% |
| 0000160 | | | | | | | |
| Polling | 643 | | | | 77.94% | | 22.06% |
| VBM | 643 | | | | 75.47% | | 24.53% |
| Total 0000161 | 643 | 185 | 174 | . 133 | 76.44% | 41 | 23,56% |
| Polling | 324 | . 45 | 43 | 40 | 93.02% | 3 | 6.98% |
| VBM | 324 | | | | 72.88% | | |
| Total | 324 | 111 | 102 | . 83 | 81,37% | 19 | 18.63% |
| 0000162 | 207 | 20 | 2.5 | 2.2 | 0.4.000/ | 2 | 5.0164 |
| Polling VBM | 327 327 | | | | 94.29% 89.74% | | 5.71% 10.26% |
| Total | 327 | | | | 91.89% | | 8.11% |
| 0000163 | | | , . | 00 | 31.0370 | | 0.1170 |
| Polling | 817 | | | | 78.57% | | 21.43% |
| VBM | 817 | | | | 63.31% | | 36.69% |
| Total 0000164 | 817 | 337 | 323 | 228 | 70.59% | 95 | 29.41% |
| Polling | 853 | 156 | 154 | 114 | 74.03% | 40 | 25.97% |
| VBM | 853 | | | | 74.24% | | 25.76% |
| Total | 853 | 293 | 286 | 212 | 74.13% | 74 | 25.87% |
| 0000165 | 1010 | 10= | 100 | 400 | 60.0004 | | |
| Polling VBM | 1012 1012 | | | | 68.33% 68.99% | | 31.67% 31.01% |
| Total | 1012 | | | | 68.64% | | 31.36% |
| 0000166 | 1012 | 333 | 550 | 232 | 00.0-170 | 100 | 31.5070 |
| Polling | 682 | 148 | | | 73.76% | | 26.24% |
| VBM | 682 | | | | 66.99% | | |
| Total | 682 | 258 | 244 | 173 | 70.90% | 71 | 29.10% |
| 0000167 Polling | 695 | 113 | 108 | 83 | 76.85% | 25 | 23.15% |
| VBM | 695 | | | | 79.44% | 22 | 20.56% |
| Total | 695 | | | | 78.14% | | 21.86% |
| 0000168 | | | | | | | Transferre |
| Polling | 881 | | | | 75.24% | | 24.76% |
| VBM Total | 881 881 | 110 222 | | | 81.13% 78.20% | 20 | 18.87% |
| 0000169 | 881 | 222 | 211 | 103 | 78.20% | 46 | 21.80% |
| Polling | 716 | 117 | 110 | 86 | 78.18% | 24 | 21.82% |
| VBM | 716 | 133 | | | 70.99% | | 29.01% |
| Total | 716 | 250 | 241 | 179 | 74.27% | 62 | 25.73% |
| 0000170 | 7.00 | 100 | 114 | 7.4 | 64.0104 | 40 | 25 0000 |
| Polling VBM | 762 762 | | 114 185 | | 64.91% | | 35.09% |
| Total | 762 | | | | 71.35% 68.90% | | 28.65% 31.10% |
| 0000171 | 102 | 317 | 2)) | 200 | 50,7070 |)3 | 21.10/0 |
| Polling | 979 | | | | 64.02% | | 35.98% |
| VBM | 979 | | | 153 | 63.75% | 87 | 36.25% |
| Total | 979 | 419 | 404 | 258 | 63.86% | 146 | 36.14% |

Date:07/01/16

Presidential Primary Election SOVC For B20 0 State Center Community College, All Counters, Measure C

| | | | MEAS | URE C | | | |
|------------------|-------------|---------------|-------------|-------------|------------------|------------|----------------|
| | Reg. Voters | Times Counted | Total Votes | BONDS - YES | | BONDS - NO | |
| Polling | 810 |) 158 | 150 | 93 | 62.00% | 57 | 38.00 |
| VBM | 81(| | | 114 | 61.96% | 70 | 38.04 |
| Total 0000173 | 810 | 352 | 334 | 207 | 61.98% | 127 | 38.02 |
| Polling | 776 | 5 154 | 144 | 97 | 67,36% | 47 | 32.64 |
| VBM | 776 | | | | | | 43.14 |
| Total 0000174 | 776 | 318 | 297 | 7 184 | 61.95% | 113 | 38.05 |
| Polling | 1334 | 1 227 | 217 | 7 133 | 61,29% | 84 | 38.71 |
| VBM | 1334 | | 402 | 2 229 | | | 43.03 |
| Total 0000175 | 1334 | 648 | 619 | 362 | 58.48% | 257 | 41.52 |
| Polling | 1006 | 5 172 | 169 | 93 | 55,03% | 76 | 44.97 |
| VBM | 1000 | | | | 53.87% | | 46.13 |
| Total | 1006 | | | | 54.26% | 231 | 45.74 |
| 0000176 | 1225 | | | | | | |
| Polling | 1329 | | | | 66.99% | | 33.01 |
| VBM Total | 1329 | | | | 62.47% | | 37.53 35.92 |
| 0000177 | | | | | | | |
| Polling | 1405 | | | | 67.82% | | 32.18 |
| VBM Total | 1405 | | | | | | 38.37 |
| 0000178 | 140. | 033 | 000 |) 300 | 03,7070 | 220 | 30.30 |
| Polling | 894 | 123 | 115 | 76 | 66.09% | 39 | 33.91 |
| VBM | 894 | 186 | | | 68.33% | 57 | 31.67 |
| Total 0000179 | 894 | 309 | 295 | 199 | 67.46% | 96 | 32.54 |
| Polling | 909 | 144 | 138 | 101 | 73,19% | . 37 | 26.81 |
| VBM | 909 | | | | | | 33.07 |
| Total 0000180 | 909 | 413 | 389 | 269 | 69.15% | 120 | 30.85 |
| Polling | 1027 | 178 | 168 | 3 115 | 68.45% | 53 | 31.55 |
| VBM | 1027 | | | | 71.98% | | 28.02 |
| Total 0000181 | 1027 | 419 | 400 | 282 | 70.50% | 118 | 29.50 |
| Polling | 775 | 85 | 82 | 2 59 | 71.95% | 23 | 28.05 |
| VBM | 775 | | | | 71.43% | 40 | 28.57 |
| Total 0000182 | 775 | 239 | 222 | 159 | 71.62% | 63 | 28.38 |
| Polling | 1005 | 160 | 154 | 107 | 69,48% | 47 | 30.52 |
| VBM | 1005 | | | | 76.58% | | 23.42 |
| Tota! 0000183 | 1005 | 326 | 312 | 228 | 73.08% | | 26.92 |
| Polling | 1425 | 215 | 203 | 123 | 60,59% | 80 | 39.41 |
| VBM | 1425 | | | | 62.78% | | 37.22 |
| Total | 1425 | 696 | 657 | 408 | 62.10% | | 37.90 |
| 0000184 | | ند. | | | | | |
| Polling | 885 | | | | 60.90% | | 39.10 |
| VBM Total | 885 | | | | 51.36% 54.96% | | 48.64 |
| 0000185 | 863 | 302 | . 333 | 194 | 34.9070 | 139 | 43.04 |
| Polling | 1614 | | | | 52.84% | | 47.16 |
| VBM | 1614 | | | | 56.01% | | 43.99 |
| Total 0000186 | 1614 | 739 | 695 | 382 | 54.96% | 313 | 45.04 |
| Polling | 876 | | | | 68.97% | | 31.03 |
| VBM | 876 | | | | 63.18% | | 36.82 |
| Total 0000187 | 876 | 361 | 346 | 227 | 65,61% | 119 | 34.39 |
| Polling | 1031 | 178 | 173 | 85 | 49.13% | 88 | 50.87 |
| VBM | 1031 | 258 | 242 | 154 | 63.64% | 88 | 36.36 |
| Total | 1031 | 436 | 415 | 239 | 57.59% | 176 | 42,41 |

| F | | | Statament | of Votos Co | nat. | | | Date:07/01/16 |
|-----------------------|-------------------|---------------|-------------|-------------|------------------|------------|------------------|---------------|
| | | D. | | of Votes Ca | | | | Time:11:19:53 |
| | OVO E DO | | | Primary Ele | | A 11 (C) | 1.0 | Page:43 of 62 |
| 2 | SOVC For B2 | 20 0 State C | | munity Coll | ege, | All Counte | rs, M | easure C |
| | | | MEASU | JRE C | | | | |
| | | | | | | | | |
| | Reg. Voters | Times Counted | Total Votes | BONDS - YES | | BONDS - NO | | |
| | | | | | | | | |
| 0000188 | | | | | | | | |
| Polling VBM | 1106 1106 | | 177 321 | 102 193 | 57.63% 60.12% | | 42.37% 39.88% | |
| Total | 1106 | | 498 | | 59.24% | | 40.76% | |
| 0000189 Polling | 962 | 208 | 198 | 105 | 53.03% | 93 | 46.97% | |
| VBM Total | 962 962 | | 273 471 | | 65.57% | 94 | | |
| 0000190 | 2000 | | - | | | | TIE DATE TO | |
| Polling VBM | 1273 1273 | | 217 385 | | 61.75% 57.14% | | 38.25% 42.86% | |
| Total | 1273 | | 602 | | 58.80% | | 41.20% | |
| 0000191 Polling | 777 | 144 | 134 | 85 | 63.43% | 49 | 36.57% | |
| VBM Total | 777 | | 191 325 | 130 215 | 68.06% 66.15% | | 31.94% | |
| 0000192 | | | | | | | | |
| Polling VBM | 1035 1035 | | 179 233 | | 60.89% 57.51% | | 39.11% 42.49% | |
| Total 0000193 | 1035 | | 412 | | 58.98% | | 41.02% | |
| Polling | 630 | 65 | 61 | 46 | 75.41% | 15 | 24.59% | |
| VBM Total | 630 | | 87 148 | 70 116 | 80.46% 78.38% | | 19.54% 21.62% | |
| 0000194 | | | | | | | | |
| Polling VBM | 727 727 | | 98 157 | | 64.29% 73.89% | 35 | 35.71% 26.11% | |
| Total 0000195 | 727 | | 255 | | 70.20% | 76 | | |
| Polling | 617 | 101 | 101 | .77 | 76.24% | | 23.76% | |
| VBM Total | 617 | | 142 243 | | 60.56% 67.08% | | 39.44% | |
| 0000196 | | | 100.040 | . 15,555 | | | | |
| Polling VBM | 1117 1117 | | 173 299 | | 73.41% 69.90% | | 26.59% 30.10% | |
| Total 0000197 | 1117 | 492 | 472 | 336 | 71.19% | 136 | 28.81% | |
| Polling | 1197 | | 173 | | 69.94% | | 30.06% | |
| Total | 1197 1197 | | 322 495 | | 66.77% 67.88% | | 33.23% 32.12% | |
| 0000198 | | | | | | | | |
| Polling VBM | 628 628 | 158 | 113 147 | | 62.83% 60.54% | 58 | 37.17% 39.46% | |
| Total 0000199 | 628 | 282 | 260 | 160 | 61.54% | | 38.46% | |
| Polling | 967 | | 170 | | 53.53% | | 46.47% | |
| VBM Total | 967 967 | | 287 457 | 196 287 | 68.29% 62.80% | | 31.71% 37.20% | |
| 0000200 | | | | | | | | |
| Polling VBM | 794 794 | 219 | 153 213 | 144 | 65.36% 67.61% | 69 | | |
| Total 0000201 | 794 | | 366 | | 66.67% | | 33.33% | |
| Polling | 1366 | | 229 | | 61.14% | | 38.86% | |
| Total | 1366 | | 385 614 | | 60.26% 60.59% | | 39.74% 39.41% | |
| 0000202 | 2000 | | | | | | | |
| Polling VBM | 1341 1341 | 252 438 | 241 423 | 222 | 55.19% 52.48% | 201 | 44.81% 47.52% | |
| Total 0000203 | 1341 | 690 | 664 | 355 | 53.46% | 309 | 46.54% | |
| Polling | 860 | | 157 | | 61.78% | | 38.22% | |
| VBM | 860 | 275 | 263 | 170 | 64.64% | 93 | 35.36% | |

| | | | | <u> </u> | | | | | D-407/01 | /1.6 |
|--------------------|-----------|-------------------|--------------|-------------|-------------|------------------|------------|--------------------------|---------------------------------------|------|
| | | | ъ | | of Votes Ca | | | | Date:07/01 Time:11:19 | |
| | COLICE | Dag | | | Primary Ele | | 4.11.00 | | Page:44 of | |
| | SOVC For | · B20 | 0 State C | | munity Coll | ege, | All Counte | rs, M | easure C | |
| | | | | MEASI | JRE C | | | | | |
| | | | | | | | | | | |
| | Reg. Vote | ers T | imes Counted | Total Votes | BONDS - YES | | BONDS - NO | | | |
| | | | | | | | | | | |
| Total | | 860 | 436 | 420 | 267 | 63.57% | 153 | 36.43% | | |
| 0000204 | | | | | | | | | | |
| Polling VBM | | 1251 1251 | 232 378 | 225 368 | | 64.89% 59.78% | | 35.11% 40.22% | | |
| Total 0000205 | | 1251 | 610 | 593 | 366 | | | 38.28% | | |
| Polling | ľ | 1061 | 188 | 176 | 99 | 56.25% | 77 | 43.75% | | |
| VBM Total | | 1061 1061 | 273 461 | 267 443 | | 62.17% 59.82% | 101 178 | 37.83% 40.18% | | |
| 0000206 | | | | | | | | | ĺ | |
| Polling VBM | | 940 940 | 144 327 | 139 314 | | 61.87% 57.32% | | 38.13% 42.68% | į. | |
| Total | | 940 | 471 | 453 | | 58.72% | 187 | 41.28% | | |
| 0000207 Polling | | 834 | 143 | 136 | 71 | 52.21% | 65 | 47.79% | | |
| VBM | | 834 | 260 | 258 | 132 | 51.16% | 126 | 48.84% | | |
| Total 0000208 | | 834 | 403 | 394 | 203 | 51,52% | 191 | 48.48% | | |
| Polling | | 828 | 134 | 126 | | 61.90% | 48 | 38.10% | | |
| VBM Total | | 828 828 | 256 390 | 249 375 | | 57.03% 58.67% | 107 | 42.97% 41.33% | | |
| 0000209 | | 060 | 152 | 146 | | | | | | |
| Polling VBM | | 969 969 | 152 253 | 146 245 | | 59.59% 50.61% | | 40.41% 49.39% | | |
| Total 0000210 | | 969 | 405 | 391 | 211 | 53.96% | 180 | 46.04% | | |
| Polling | | 548 | 73 | 73 | 42 | 57.53% | 31 | 42.47% | | |
| VBM Total | | 548 548 | 132 205 | 125 198 | | 60.00% 59.09% | 50 81 | 40.00% 40.91% | | |
| 0000211 | | | | | | | | | | |
| Polling VBM | | 1541 1541 | 207 488 | 190 465 | | 61.58% | | 38.42% 37.63% | | |
| Total | | 1541 | 695 | 655 | | 62.14% | | 37.86% | | |
| 0000212 Polling | | 1270 | 206 | 190 | 129 | 67.89% | 61 | 32.11% | | |
| VBM | | 1270 | 392 | 378 | 257 | 67.99% | 121 | 32.01% | | |
| Total 0000213 | | 1270 | 598 | 568 | 386 | 67.96% | 182 | 32.04% | | |
| Polling | | 660 | 119 | 109 | | 62.39% | | 37.61% | | |
| VBM Total | | 660 660 | 180 299 | 169 278 | | 63.31% 62.95% | 103 | 36.69% 37.05% | | |
| 0000214 Polling | | 1214 | 233 | 220 | | 59.55% | | 40.45% | | |
| VBM | | 1214 | 253 374 | 348 | 210 | 60.34% | 138 | 39.66% | | |
| Total 0000215 | | 1214 | 607 | 568 | 341 | 60.04% | 227 | 39.96% | | |
| Polling | | 897 | 185 | 172 | | 65.70% | | 34.30% | | |
| VBM Total | | 897 897 | 215 400 | 209 381 | | 61.24% 63.25% | 81 140 | 38. 76% 36.75% | | |
| 0000216 | | | | | | | | | | |
| Polling VBM | | 605 605 | 91 204 | 81 191 | 51 127 | 62.96% 66.49% | | 37.04% 33.51% | | |
| Total | | 605 | 295 | 272 | | 65.44% | 94 | | | |
| 0000217 Polling | | 903 | 143 | 138 | 90 | 65.22% | 48 | 34.78% | | |
| VBM | | 903 | 281 | 270 | 161 | 59.63% | 109 | 40.37% | 1 1 1 1 1 1 1 1 1 1 1 1 1 1 1 1 1 1 1 | |
| Total 0000218 | | 903 | 424 | 408 | 251 | 61.52% | 157 | 38.48% | | |
| Polling | | 824 | 200 | 194 | | 57.73% | | 42.27% | | |
| VBM Total | | 824 824 | 244 444 | 232 426 | | | 104 186 | 44.83% 43.66% | | |
| 0000219 | | | | | | | | | | |
| Polling | J | 1050 | 142 | 137 | 85 | 62.04% | 52 | 37.96% | | |

| | | | | 277 | | | | | . 07/01/16 |
|-----------------------|-------------------|---------------|-------------------|-------------|------------------|------------|------------------|----------|-----------------------------|
| | | . | | of Votes Ca | | | | | ite:07/01/16 ne:11:19:53 |
| | NOVICE D | | | Primary Ele | | | | Pa | ge:45 of 62 |
| | SOVC For B | 20 0 State C | | munity Coll | ege, | All Counte | rs, M | easure C | |
| | | | MEASI | JRE C | | | | | |
| | | | | | | | | | |
| | Reg. Voters | Times Counted | Total Votes | BONDS - YES | | BONDS - NO | | | |
| | | | | | | | | | |
| VBM | 1050 | 345 | 339 | 214 | 63.13% | 125 | 36.87% | | |
| Total | 1050 | | | | 62.82% | | 37.18% | | |
| 0000220 Polling | 827 | 108 | . 105 | 75 | 71.43% | 30 | 28,57% | | |
| Total | 827 827 | | | 152 227 | 65.61% | | 36.93% 34.39% | | |
| 0000221 | | | | | | | | 1 | |
| Polling VBM | 755 755 | | | | 57.43% 59.34% | | 42.57% 40.66% | | |
| Total 0000222 | 755 | 357 | | | 58.77% | | 41.23% | | |
| Polling | 1592 | | | | 62,69% | | 37.31% | | |
| VBM Total | 1592 1592 | | | | 58.61% 59.75% | | 41.39% | | |
| 0000223 | | | | | | | | | |
| Polling VBM | 1372 1372 | | | | 56,85% 52.06% | | 43.15% 47.94% | | |
| Total 0000224 | 1372 | | 677 | | 53.77% | | 46,23% | | |
| Polling | 895 | 212 | 202 | 120 | 59,41% | 82 | 40.59% | | |
| VBM Total | 895 895 | | 284 486 | | 60.92% | | 39.08% | | |
| 0000225 | | | | | | | | | |
| Polling VBM | 1210 1210 | | 265 413 | | 54.34% 58.84% | | 45.66% 41.16% | | |
| Total 0000226 | 1210 | | 678 | | 57.08% | | 42.92% | | |
| Polling | 1578 | | 254 | 143 | 56.30% | | | | |
| VBM Total | 1578 1578 | | 600 854 | 328 471 | 54.67% 55.15% | | 45.33% 44.85% | | |
| 0000227 | | | | | | | | | |
| Polling VBM | 906 906 | | 155 238 | | 57.42% 65.97% | | 42.58% 34.03% | | |
| Total 0000228 | 906 | | 393 | | 62.60% | | 37.40% | | |
| Polling | 889 | | 128 | 80 | 62,50% | | 37.50% | | |
| VBM Total | 889 889 | | 264 392 | | 64.02% 63.52% | 95 | 35.98% 36.48% | | |
| 0000229 | | | | | | | 5-2547/2000 E | | |
| Polling VBM | 892 892 | | 113 271 | | 62.83% 59.04% | | 37.17% 40.96% | | |
| Total | 892 | | 384 | | 60.16% | | 39.84% | | |
| 0000230 Polling | 866 | 147 | 143 | | 58.04% | 60 | 41.96% | | |
| VBM Total | 866 866 | | 232 375 | | 61.21% | | 38.79% 40.00% | | |
| 0000231 | | | | | 60.00% | | 1168646-000 | | |
| Polling VBM | 866 866 | | 149 269 | | 64.43% 58.36% | | 35.57% 41.64% | | |
| Total | 866 | | 418 | | 60.53% | 165 | 39.47% | | |
| 0000232 Polling | 1523 | | 273 | | 63.37% | 100 | 36.63% | | |
| VBM Total | 1523 1523 | 462 | 439 712 | 278 | 63.33% | 161 | 36.67% 36.66% | | |
| 0000233 | | | | | | | | | |
| Polling VBM | 701 701 | 121 218 | 109 200 | | 60.55% 64.50% | | 39.45% 35.50% | | |
| Total | 701 | 339 | 309 | | 63.11% | | 36.89% | | |
| 0000234 Polling | 914 | 182 | 176 | 114 | 64.77% | 62 | 35.23% | | |
| VBM Total | 914 914 | 269 | 254 430 | 167 | 65.75% | 87 | 34.25% | | |
| 0000235 | 914 | 431 | 430 | 281 | 65.35% | 149 | 34.65% | | |

| | | | | of Votes Ca | | | | Date:07/ | |
|--------------------|--------------|----------------|---------------|-------------|------------------|-------------|------------------|----------|------|
| | | \mathbf{P}_1 | residential l | Primary Ele | ction | | | Page:46 | |
| SO | OVC For B2 | 20 0 State C | Center Com | munity Coll | ege | All Counte | rs Mea | sure C | 01 0 |
| | | o o state c | MEASI | | OLC, | Till Counte | 10, 11100 | Bure C | |
| | | | WILAS | JKE C | | | | | |
| | | | | | | | | | |
| | Reg. Voters | Times Counted | Total Votes | BONDS - YES | | BONDS - NO | | | |
| | | | | | | | | | |
| | | | | | | | | | |
| Polling | 965 | 193 | 179 | 122 | 68,16% | 57 | 31.84% | | |
| VBM | 965 | 373 | 353 | 234 | 66.29% | 119 | 33.71% | | |
| Total | 965 | 566 | 532 | 356 | 66,92% | 176 | 33.08% | | |
| 0000236 Polling | 1330 | 244 | 229 | 125 | 58.95% | 0.4 | 41.05% | | |
| VBM | 1330 | | | | 55.58% | | 44.42% | | |
| Total | 1330 | | | | | | | | |
| 0000237 | | | | 10000 | | | LIST GLENCY | | |
| Polling VBM | 1183 | | | | 64.81% | | 35.19% | | |
| Total | 1183 1183 | 422 647 | | | 61.23% | | 38.77% 37.52% | | |
| 0000238 | 1103 | 047 | 021 | 300 | 02.4070 | 233 | 37.3270 | | |
| Polling | 1229 | | | | 71.51% | | 28.49% | | |
| VBM | 1229 | | 307 | | 75.57% | | 24.43% | | |
| Total 0000239 | 1229 | 517 | 486 | 360 | 74.07% | 126 | 25.93% | | |
| Polling | 999 | 246 | 240 | 147 | 61,25% | 93 | 38.75% | | |
| VBM | 999 | 339 | 325 | | 60.00% | 130 | 40.00% | | |
| Total | 999 | 585 | 565 | 342 | 60,53% | 223 | 39.47% | | |
| 0000240 Polling | 854 | 177 | 160 | 00 | 50.020/ | 60 | 41.0707 | | |
| VBM | 854 | 344 | | | 58,93% 57.53% | | 41.07% 42.47% | | |
| Total | 854 | | 500 | | 58,00% | | | | |
| 0000241 | | | | | | | ~ | | |
| Polling VBM | 1273 1273 | 225 | | | 67.94% | | 32.06% | | |
| Total | 1273 | 440 665 | 420 629 | | 68.33% 68.20% | | 31.67% 31.80% | | |
| 0000242 | 12.5 | 003 | 02) | 12) | 00.2070 | 200 | 51,0070 | | |
| Polling | 765 | 174 | | | 59.12% | | 40.88% | | |
| VBM | 765 | 282 | 269 | | 66.91% | | 33.09% | | |
| Total 0000243 | 765 | 456 | 428 | 274 | 64.02% | 154 | 35.98% | | |
| Polling | 1028 | 190 | 181 | 118 | 65,19% | 63 | 34.81% | | |
| VBM | 1028 | 288 | | | 64.62% | | 35.38% | | |
| Total | 1028 | 478 | 458 | 297 | 64.85% | 161 | 35.15% | | |
| 0000244 Polling | 994 | 208 | 198 | 125 | 63.13% | 72 | 36.87% | | |
| VBM | 994 | 306 | | | 67.92% | | 32.08% | | |
| Total | 994 | 514 | | | 65.99% | | 34.01% | | |
| 0000245 | 1,300 | - 14.50 | | | | | 27.27.2.22.2 | | |
| Polling | 1403 1403 | 256 | | | 59.18% | | 40.82% | | |
| VBM Total | 1403 | 495 751 | 467 712 | | 60.67% | | 38.54% 39.33% | | |
| 0000246 | 1403 | 731 | /12 | 432 | 00,0770 | 200 | 37.3370 | | |
| Polling | 976 | 160 | | | 57.05% | 64 | 42.95% | | |
| VBM | 976 | 246 | | | 68.09% | | 31.91% | | |
| Total 0000247 | 976 | 406 | 384 | 245 | 63.80% | 139 | 36.20% | | |
| Polling | 776 | 150 | 146 | 96 | 65.75% | 50 | 34.25% | | |
| VBM | 776 | 253 | 241 | 134 | 55,60% | | 44.40% | | |
| Total | 776 | 403 | | | 59.43% | | | | |
| 0000248 | 1207 | 100 | 100 | 100 | CO 4404 | | 20.5604 | | |
| Polling VBM | 1307 1307 | 190 376 | 180 356 | | 69.44% 67.70% | | 30.56% 32.30% | | |
| Total | 1307 | 566 | 536 | | 68.28% | 170 | 31.72% | | |
| 0000249 | | | | 200 | | .,, | | | |
| Polling | 1355 | 270 | | | 66.41% | | 33.59% | | |
| VBM Total | 1355 | 473 743 | 450 | | 59.78% | | 40.22% | | |
| Total 0000250 | 1355 | 143 | 706 | 439 | 62.18% | 267 | 37.82% | | |
| Polling | 939 | 178 | 169 | 113 | 66.86% | 56 | 33.14% | | |
| VBM | 939 | 203 | 188 | 119 | 63.30% | 69 | 36.70% | | |
| Total | 939 | 381 | 357 | 232 | 64.99% | 125 | 35.01% | | |

| | | | | Statement | of Votes Ca | ast | | | Date:07/01/16 |
|-----------------------|--------|-------------------|-------------------|---------------|-------------|------------------|------------|------------------|--------------------------------|
| | | | \mathbf{P}_{1} | residential I | Primary Ele | ction | | | Time:11:19:54 Page:47 of 62 |
| | SOVC I | For B2 | | | munity Coll | | All Counte | rs, M | easure C |
| | | | | MEASU | | 2020 | | | |
| | | | | | | | | | |
| | Reg | Voters | Times Counted | Total Votes | BONDS - YES | | BONDS - NO | | |
| | | | | | | | | | |
| 9 | | | | | | | | | |
| 0000251 Polling | | 672 | 104 | 94 | 62 | 65.96% | 32 | 34.04% | |
| VBM | | 672 | 177 | 164 | 115 | 70.12% | 49 | 29.88% | |
| Total 0000252 | | 672 | 281 | 258 | 177 | 68.60% | 81 | 31.40% | |
| Polling VBM | | 950 950 | 211 220 | | | 71.00% 64.65% | | 29.00% 35.35% | |
| Total | | 950 | 431 | | | 67.71% | 134 | 32.29% | |
| 0000253 Polling | | 1414 | 271 | 258 | 188 | 72.87% | 70 | 27.13% | |
| VBM | | 1414 | 528 | 504 | 315 | 62.50% | 189 | 37.50% | |
| Total 0000254 | | 1414 | 799 | 762 | 503 | 66.01% | 259 | 33.99% | |
| Polling | | 651 | 101 | | | | | 19.79% | |
| VBM Total | | 651 651 | 96 197 | | | 70.65% 75.53% | | 29.35% 24.47% | |
| 0000255 Polling | | 869 | 183 | 166 | 129 | 77.11% | 38 | 22.89% | |
| VBM | | 869 | 292 | 268 | 154 | 57.46% | 114 | 42.54% | |
| Total 0000256 | | 869 | 475 | 434 | 282 | 64,98% | 152 | 35.02% | |
| Polling | | 958 | 191 | | | 69.32% | | 30.68% | |
| VBM Total | | 958 958 | 247 438 | | 169 | 70.12% 69.78% | 72 126 | 29.88% 30.22% | |
| 0000257 | | .835 | 100 | 174 | 112 | 64.94% | (1 | 35.06% | |
| Polling VBM | | 835 | 188 284 | 274 | 189 | 68.98% | 85 | 31.02% | |
| Total 0000258 | | 835 | 472 | 448 | 302 | 67.41% | 146 | 32.59% | |
| Polling | | 1069 | 206 | | | 59.18% | | 40.82% | |
| VBM Total | | 1069 1069 | 358 564 | | | 62.08% | 204 | 36.26% 37.92% | |
| 0000259 | | | | | | | | | |
| Polling VBM | | 759 759 | 167 238 | | | 66.67% 64.91% | | 33.33% 35.09% | |
| Total 0000260 | | 759 | 405 | 390 | 256 | 65.64% | | 34.36% | |
| Polling | | 1078 | 212 | 204 | 136 | 66.67% | 68 | 33.33% | |
| VBM Total | | 1078 1078 | <u>357</u> 569 | | | 67.93% 67.46% | | 32.07% 32.54% | |
| 0000261 | | 1076 | | | | 07.4070 | | | |
| Polling VBM | | 308 308 | 17 24 | | | 64.71% 63.16% | | 35.29% 36.84% | |
| Total | | 308 | 41 | 36 | | 63.89% | | 36.11% | |
| 0000262 Polling | | 952 | 179 | 174 | 135 | 77.59% | 39 | 22.41% | |
| VBM | | 952 | 158 | 144 | 108 | 75.00% | 36 | 25.00% | |
| Total 0000263 | | 952 | 337 | 318 | 243 | 76.42% | 75 | 23.58% | |
| Polling | | 650 | 65 | | | 85.00% | | 15.00% | |
| VBM Total | | 650 650 | 65 130 | | | 87.10% 86.07% | | 12.90% 13.93% | |
| 0000264 Polling | | 1225 | 215 | 209 | 159 | | | 23.92% | |
| VBM | | 1225 | 318 | 302 | 230 | 76.16% | 72 | 23.84% | |
| Total 0000265 | | 1225 | 533 | 511 | 389 | 76.13% | 122 | 23.87% | |
| Polling | | 989 | 175 | | | 79.27% | | 20.73% | |
| VBM Total | | 989 989 | 269 444 | | | 67.05% 71.80% | | 32.95% 28.20% | |
| 0000266 | | | | | | | | | |
| Polling VBM | | 555 555 | 101 226 | | | 75.27% 77.36% | | 24.73% 22.64% | |

Statement of Votes Cast Presidential Primary Election

Date:07/01/16 Time:11:19:54 Page:48 of 62

SOVC For B20 0 State Center Community College, All Counters, Measure C

| | Reg, Voters | Times Counted | Total Votes | BONDS - YES | | BONDS - NO | |
|--------------------|--------------|---------------|-------------------|---------------|-------------------------|------------|------------------|
| | - n | | | | | | |
| Total | 555 | 327 | 305 | 234 | 76.72% | 71 | 23.28% |
| 0000267 | 333 | | | 254 | 70.7270 | 11 | 23.207 |
| Polling | 592 | | | | 97.50% | | 2.50% |
| VBM Total | 592 592 | | | | 89.80% 93.26% | | 6.74% |
| 0000268 | 392 | 73 | 0,9 | 0.3 | 93.2070 | 0 | 0.74% |
| Polling | 680 | | | 86 | 72.27% | 33 | 27.73% |
| VBM | 680 | | | | 69.48% | | |
| Total 0000269 | 680 | 284 | 273 | 193 | 70.70% | 80 | 29.30% |
| Polling | 910 | 146 | 138 | 103 | 74.64% | 35 | 25.36% |
| VBM | 910 | | | 5 TA 1988 CO. | 73.56% | | 26.44% |
| Total | 910 | | | | 73.99% | | 26.01% |
| 0000270 | | | | | | | |
| Polling | 993 | | 156 | | 75.00% | | 25.00% |
| Total | 993 | | | | 70.29% | | 29.71% |
| 0000271 | 993 | 338 | 331 | 240 | 72.51% | 91 | 27,49% |
| Polling | 895 | 171 | 165 | 116 | 70,30% | 49 | 29.70% |
| VBM | 895 | | 166 | | 72.29% | | |
| Total | 895 | 345 | 331 | 236 | 71,30% | 95 | 28,70% |
| 0000272 | 0.44 | 1.60 | 1.5 | *** | 5 0 510 1 | | |
| Polling VBM | 944 944 | 163 179 | 156 | | 70.51% 74.86% | | 29.49% |
| Total | 944 | 342 | <u>175</u> 331 | 131 241 | 72.81% | | 25.14% 27.19% |
| 0000273 | 777 | 542 | 551 | 241 | 12,0170 | 70 | 27.1770 |
| Polling | 879 | 126 | 120 | 85 | 70.83% | 35 | 29.17% |
| VBM | 879 | 211 | 204 | | 70.10% | | 29.90% |
| Total | 879 | 337 | 324 | 228 | 70.37% | 96 | 29.63% |
| 0000274 Polling | 762 | 98 | 91 | 72 | 79.12% | 19 | 20.88% |
| VBM | 762 | 115 | 107 | 91 | 85.05% | | 14.95% |
| Total | 762 | 213 | 198 | 163 | 82.32% | | 17.68% |
| 0000275 | | | | | | | |
| Polling | 765 | 116 | 111 | 74 | 66.67% | | 33.33% |
| VBM | 765 | 96 | 91 | 65 | 71.43% | | 28.57% |
| Total 0000276 | 765 | 212 | 202 | 139 | 68.81% | 63 | 31.19% |
| Polling | 564 | 80 | 73 | 53 | 72.60% | 20 | 27.40% |
| VBM | 564 | 95 | 93 | | 82.80% | | 17.20% |
| Total | 564 | 175 | 166 | 130 | 78.31% | 36 | 21.69% |
| 0000277 | | | | | | | |
| Polling | 1369 | 259 | 244 | | 61.89% | | 38.11% |
| Total | 1369 | 730 | | 260 411 | 58.04% 59.39% | | 41.96% |
| 0000278 | 1509 | 730 | 092 | 411 | 37,3770 | 201 | 40.0170 |
| Polling | 916 | 174 | 164 | 125 | 76.22% | 39 | 23.78% |
| VBM | 916 | | 164 | | 67.68% | | 32.32% |
| Total | 916 | 347 | 328 | 236 | 71.95% | 92 | 28.05% |
| 0000279 | 0.00 | 120 | 120 | 107 | 00.500/ | 0.1 | 16 410/ |
| Polling VBM | 969 969 | 138 | 128 88 | 107 77 | 83,59% 87.50% | | 16.41% 12.50% |
| Total | 969 | 228 | 216 | 184 | 85.19% | | 14.81% |
| 0000280 | | 220 | 210 | 101 | 55.1770 | 32 | 1 10130 |
| Polling | 1188 | 203 | 191 | 141 | 73.82% | | |
| VBM | 1188 | 280 | 266 | 14944 | 71.43% | | 28.57% |
| Total | 1188 | 483 | 457 | 331 | 72.43% | 126 | 27.57% |
| 0000281 Polling | 1107 | 225 | 210 | 111 | 50 060/ | 00 | 47 1462 |
| VBM | 1187 1187 | 225 515 | 210 476 | | 52.86% 56.93% | | 47.14% 43.07% |
| Total | 1187 | 740 | 686 | | 55.69% | | 44.31% |
| 0000282 | 5.197 | | 300 | 502 | 20.0770 | 201 | |
| Polling | 1593 | 281 | 267 | | 62.17% | | 37.83% |

| | | | | | Statement | of Votes Ca | ast | | | Date:07/01/16 |
|--------------------|------|-----------|------------|------------------|-------------|-------------|------------------|------------|------------------|--------------------------------|
| l | | | | \mathbf{P}_{1} | residential | Primary Ele | ction | | | Time:11:19:54 Page:49 of 62 |
| | SOVC | For | B2 | | | munity Coll | | All Counte | rs. M | easure C |
| | | | | | MEAS | | | | | |
| | | | | | | | | | | |
| | n | 37.4 | - | m; 0 1 | Im . 137 . | DONDS VES | | Inound No | | |
| | Reg | g. Voters | | Times Counted | Total Votes | BONDS - YES | | BONDS - NO | | |
| | | | | | | | | | | |
| VBM | | 1 | 593 | 760 | 712 | 398 | 55.90% | 314 | 44.10% | |
| Total | | | 593 | 1041 | | | 57.61% | | 42.39% | |
| 0000283 Polling | | | 955 | 145 | 133 | 92 | 67.15% | . 45 | 32.85% | |
| VBM | | | 955 | 271 | | | 61.18% | | 38.82% | |
| Total | | | 955 | 416 | | | 63.27% | 144 | 36.73% | |
| 0000284 Polling | | 14 | 467 | 235 | 228 | 147 | 64.47% | 81 | 35,53% |) |
| VBM | | 14 | 467 | 447 | 428 | 252 | 58.88% | 176 | 41.12% | |
| Total 0000285 | | 14 | 467 | 682 | 656 | 399 | 60.82% | 257 | 39.18% | |
| Polling | | | 092 | 229 | 212 | . 117 | 55.19% | 95 | 44.81% | |
| VBM | | 10 | 092 | 364 | 344 | 190 | 55.23% | 154 | 44.77% | |
| Total 0000286 | | Į. | 092 | 593 | 556 | 307 | 55.22% | 249 | 44.78% | |
| Polling | | | 059 | 213 | | | 70.15% | | 29.85% | |
| VBM Total | | | 059 059 | 213 426 | | | 72.41% | | 27.59% 28.71% | |
| 0000287 | | 11 | 039 | 420 | 40- | 200 | /1,2970 | 110 | 20.7170 | |
| Polling | | | 202 | 232 | | | 58.41% | | 41.59% | |
| VBM Total | | | 202 202 | 498 730 | | | 55.30% 56.29% | | 44.70% | |
| 0000288 | | | | 750 | 30. | | 30.2370 | 307 | 13.7770 | |
| Polling VBM | | | 996 996 | 202 285 | | | 67.01% 63.70% | | 32.99% 36.30% | |
| Total | | | 996 | 487 | | | 65.09% | | 34.91% | |
| 0000289 | | | 004 | 200 | 101 | 124 | 71.000/ | 10000 | 20.000 | |
| Polling VBM | | | 934 934 | 200 212 | | | 71.20% 64.53% | | 28.80% 35.47% | |
| Total | | | 934 | 412 | | | 67.77% | 127 | 32.23% | |
| 0000290 Polling | | 1 | 102 | 224 | 210 | 122 | 58.10% | 99 | 41.90% | |
| VBM | | 1 | 102 | 367 | | | 60.58% | | 39.42% | |
| Total | | 1 | 102 | 591 | 555 | 331 | 59.64% | 224 | 40.36% | |
| 0000291 Polling | | ; | 888 | 182 | 174 | 102 | 58.62% | 72 | 41.38% | |
| VBM | | | 888 | 380 | 362 | 225 | 62.15% | 137 | 37.85% | |
| Total 0000292 | | 1 | 888 | 562 | 536 | 327 | 61.01% | 209 | 38.99% | |
| Polling | | : | 820 | 146 | 130 | 95 | 73.08% | 35 | 26.92% | |
| VBM | | | 820 | 328 | | | 70.10% | | 29.90% | |
| Total 0000293 | | | 820 | 474 | 441 | 313 | 70.98% | 128 | 29.02% | |
| Polling | | | 507 | 287 | | | | | 33.46% | |
| VBM Total | | | 507 507 | 575 862 | | | 62.30% | | 37.70% 36.30% | |
| 0000294 | | 1. | 307 | 802 | 021 | 323 | 03,7070 | 278 | 30.3070 | |
| Polling | | | 805 | 175 | | | 63.37% | | 36.63% | |
| VBM Total | | | 805 805 | 285 460 | | | 52.43% 56.72% | | 47.57% 43.28% | |
| 0000295 | | | | | | | | | | |
| Polling VBM | | | 046 046 | 201 288 | | | 72.49% 72.14% | | 27.51% 27.86% | |
| Total | | | 046 | 489 | | | 72.14% | | 27.72% | |
| 0000296 | | | | | | | | | | |
| Polling VBM | | | 764 764 | 148 272 | | | 71,85% 69.02% | | 28.15% 30.98% | |
| Total | | | 764 | 420 | | | 70.00% | | 30.00% | i. |
| 0000297 | | *. | <i>200</i> | 000 | 200 | 150 | 65 7001 | 70 | | |
| Polling VBM | | | 600 600 | 237 721 | | | 65.79% 65.19% | | 34.21% 34.81% | |
| Total 0000298 | | | 600 | 958 | | | 65.34% | | 34.66% | |

| | | | | Statement | of Votes Ca | ast | | | Date:07/01/16 |
|-----------------------|-------------|----------------------|---------------|---------------|-------------|------------------|------------|------------------|--------------------------------|
| 1 | | | P | residential 1 | Primary Ele | ction | | | Time:11:19:54 Page:50 of 62 |
| | SOVC For | \mathbf{B}_{2}^{2} | | | munity Coll | | All Counte | rs, Me | |
| | 1 | | | MEAS | | | | | |
| | | | | | | | | | |
| | Reg. Voters | | Times Counted | Total Votes | BONDS - YES | | BONDS - NO | | |
| | | | | | | | | | |
| Polling | | 1113 | 206 | 197 | 150 | 76 1407 | 47 | 22.0604 | |
| VBM | | 1113 | 279 | 270 | 198 | 76.14% 73.33% | 72 | | |
| Total 0000299 | | 1113 | 485 | 467 | 348 | 74.52% | 119 | 25.48% | |
| Polling VBM | | 1273 1273 | | | | 65.16% 69.77% | | 34.84% 30.23% | |
| Total | | 1273 | | | | 67.99% | | 32.01% | |
| 0000300 Polling | | 568 | 116 | 109 |) 55 | 50.46% | 54 | 49.54% | |
| VBM Total | | 568 | 242 | 231 | 133 | 57.58% | 98 | 42.42% | |
| 0000301 | | 568 | 358 | 340 | | 55.29% | | 44.71% | |
| Polling VBM | | 446 446 | | | | 59,83% 69,78% | | 40.17% 30.22% | |
| Total | | 446 | | | | 65,23% | | 34,77% | |
| 0000302 Polling | | 1070 | 224 | 211 | 140 | 66,35% | 71 | 33.65% | |
| VBMTotal | | 1070 1070 | 416 | 394 | 261 | 66,24% | 133 | 33.76% | |
| 0000303 | | | | | | 66.28% | 204 | 33.72% | |
| Polling VBM | | 939 939 | | | | 64.11% 57.32% | | 35.89% 42.68% | |
| Total | | 939 | | | | 60.04% | | 39.96% | |
| 0000304 Polling | | 554 | 107 | 97 | 52 | 53,61% | 45 | 46.39% | |
| VBM Total | | 554 554 | | | 121 | 61.42% 58.84% | 76 | 38.58% 41.16% | |
| 0000305 | | | | | 520001 | | | 310 134-576 | |
| Polling VBM | | 1003 | | | | 74.52% 66.47% | | 25.48% 33.53% | |
| Total | | 1003 | | | | 69.57% | | 30.43% | |
| 0000306 Polling | | 769 | 173 | | | 60,25% | 64 | 39.75% | |
| VBM Total | | 769 769 | | | | 70.63% 66.74% | | 29.37% 33.26% | |
| 0000307 | | | | | | | | | |
| Polling VBM | | 307 307 | | | | 69.74% 71.95% | | 30.26% 28.05% | |
| Total 0000308 | | 307 | 165 | | | 70.89% | | 29.11% | |
| Polling | | 951 | | | | 70.18% | 51 | 29.82% | |
| VBM Total | - | 951 951 | | | | 72.06% 71.33% | | 27.94% 28.67% | |
| 0000309 | | | | | | | | | |
| Polling VBM | | 1308 1308 | | | | 67.92% 69.20% | | 32.08% 30.80% | |
| Total 0000310 | | 1308 | 752 | 714 | 491 | 68.77% | | 31.23% | |
| Polling | | 799 | | | | 73.37% | | 26.63% | |
| Total | | 799 799 | | | | 67.08% 69.66% | | 32.92% 30.34% | |
| 0000311 | | | | | | | | | |
| Polling VBM | | 741 741 | 138 | 126 | 90 | 86.81% 71.43% | 36 | | |
| Total 0000312 | | 741 | 235 | 217 | 169 | 77.88% | 48 | 22.12% | |
| Polling | | 795 | | | | 68,53% | | 31.47% | |
| VBM Total | _ | 795 795 | | 249 392 | | 71.89% 70.66% | | 28.11% 29.34% | |
| 0000313 | | | | | | | | | |
| Polling VBM | | 899 899 | 291 | 277 | 190 | 69.01% 68.59% | 87 | 30.99% 31.41% | |
| Total | | 899 | 439 | 419 | 288 | 68.74% | 131 | 31,26% | |

Statement of Votes Cast Presidential Primary Election B20 0 State Center Community College, All Counters, Measure C MEASURE C

Date:07/01/16

| | | | MEASI | JRE C | | | |
|--------------------|--------------|---------------|-------------|-------------|------------------|------------|------------------|
| | | | | | | | |
| | Reg. Voters | Times Counted | Total Votes | BONDS - YES | 10 | BONDS - NO | |
| | | | | | | | |
| 0000314 | 1 | | | | | | |
| Polling VBM | 1374 1374 | | | | | | 31.19% 32.71% |
| Total | 1374 | | | | 67.87% | 250 | 32.13% |
| 0000315 | | | | | | | 0.00 |
| Polling VBM | 832 832 | | | | 68.98% 64.22% | | 31.02% 35.78% |
| Total | 832 | | | | 66.42% | | 33.58% |
| 0000316 | | | | | | | 9/7832 |
| Polling VBM | 497 497 | | | | 71.43% 78.67% | | 28.57% 21.33% |
| Total | 497 | | | | 75.81% | | 24.19% |
| 0000317 | 500 | | | | | | An-ocsetts a |
| Polling | 1056 | | | | 69.64% | | 30.36% |
| VBM Total | 1056 1056 | | | | 66.67% 67.72% | 153 | 33.33% |
| 0000318 | (Applied | 1000 | 8 848 | 32. | | | 52.2070 |
| Polling | 982 | | | | 69,23% | | 30.77% |
| VBM Total | 982 982 | | | | 63.51% | | 36.49% 34.02% |
| 0000319 | 702 | 402 | 391 | 236 | 03,3670 | 1,55 | 34.0270 |
| Polling | 978 | | | | 65,97% | | 34.03% |
| Total | 978 978 | | | | 67.28% 66.76% | | 32.72% 33.24% |
| 0000320 | 9/8 | 319 | 301 | 241 | 00.70% | 120 | 33.24% |
| Polling | 868 | | 155 | 113 | 72,90% | 42 | 27.10% |
| VBM | 868 | | | | 53.69% | | 46.31% |
| Total 0000321 | 868 | 324 | 304 | 193 | 63,49% | 111 | 36.51% |
| Polling | 1158 | 177 | 168 | 127 | 75.60% | 41 | 24.40% |
| VBM | 1158 | | | | 63.04% | | 36.96% |
| Total 0000322 | 1158 | 411 | 398 | 272 | 68.34% | 126 | 31.66% |
| Polling | 1292 | 257 | 244 | 164 | 67,21% | 80 | 32.79% |
| VBM | 1292 | 347 | 332 | 235 | 70.78% | 97 | 29.22% |
| Total | 1292 | 604 | 576 | 399 | 69.27% | 177 | 30.73% |
| 0000323 Polling | 1232 | 185 | 172 | 127 | 73.84% | 45 | 26.16% |
| VBM | 1232 | | | | 63.94% | 97 | 36.06% |
| Total | 1232 | 467 | 441 | 299 | 67.80% | 142 | 32.20% |
| 0000324 Polling | 1074 | 156 | 147 | 113 | 76.87% | 24 | 23.13% |
| VBM | 1074 | | | | 75.86% | | 24.14% |
| Total | 1074 | 396 | 379 | 289 | 76.25% | 90 | 23.75% |
| 0000325 Polling | 947 | 203 | 192 | 160 | 83,33% | 32 | 16.67% |
| VBM | 947 | | | | 73.71% | | 26.29% |
| Total | 947 | | | | 78.75% | | 21.25% |
| 0000326 | | 145 | 100 | 115 | 0 < 0001 | 10 | 10.0004 |
| Polling VBM | 930 930 | | | | 86.03% 78.31% | | 13.97% 21.69% |
| Total | 930 | | | | 81.54% | 60 | 18.46% |
| 0000327 | | | | | | | 200 |
| Polling VBM | 862 862 | | | | 76.19% 68.87% | 35 66 | 23.81% 31.13% |
| Total | 862 | | | | 71.87% | 101 | 28.13% |
| 0000328 | | | | | | | 100 - 00 |
| Polling | 651 651 | 87 | | | 70.73% 74.65% | 24 | 29.27% |
| VBM Total | 651 | 234 | | | 73.21% | 36 60 | 25.35% 26.79% |
| 0000329 | | 257 | 227 | 104 | 70 | 30 | 33339.0 |
| Polling | 1032 | | | | 77.86% | 29 | 22.14% |
| VBM | 1032 | 222 | 214 | 162 | 75.70% | 52 | 24.30% |

Date:07/01/16

Presidential Primary Election SOVC For B20 0 State Center Community College, All Counters, Measure C

| | | | MEAS | URE C | | | |
|--------------------|--------------|---------------|-------------|-------------|---|------------|----------------|
| | Reg. Voters | Times Counted | Total Votes | BONDS - YES | | BONDS - NO | |
| Total | 1032 | 365 | 34 | 5 264 | 76.52% | 81 | 23.489 |
| 0000330 | 900 | 0.1 | | 2.4 | | | 10.000 |
| Polling VBM | 890 890 | | | | 82.22% 71.79% | | 17.789 |
| Total | 890 | | | | | | 24.39 |
| 0000331 | | | | | ,,,,,,,,,,,,,,,,,,,,,,,,,,,,,,,,,,,,,,, | | |
| Polling | 763 | | | | 78.02% | | 21.98 |
| VBM Total | 763 763 | | | | | | 17.59 |
| 0000332 | /03 | 211 | 19 | 9 160 | 80.40% | 39 | 19.60 |
| Polling | 395 | 70 | 6 | 7 32 | 47.76% | 35 | 52.24 |
| VBM | 395 | 117 | 11 | | 50.44% | | 49.56 |
| Total | 395 | 187 | 18 | 0 89 | 49.44% | 91 | 50.56 |
| 0000333 | 1070 | | 4.0 | | C | | |
| Polling VBM | 1079 1079 | | | | 65.93% 62.17% | | 34.07 |
| Total | 1079 | | | | | | 37.83 36.17 |
| 0000334 | 10.75 | | | 203 | 03,0370 | 117 | 30.17 |
| Polling | 733 | | | | 63.45% | | 36.55 |
| VBM | 733 | | | | | | 38.38 |
| Total | 733 | 353 | 34 | 3 214 | 62.39% | 129 | 37.61 |
| 0000335 Polling | 694 | . 101 | 9 | 7 79 | 81.44% | 10 | 19 56 |
| VBM | 694 | | | | 72.73% | | 18.56 27.27 |
| Total | 694 | | | | 76.25% | | 23.75 |
| 0000336 | | | | 103 | , 0.20 , 0 | , | 20110 |
| Polling | 691 | | | 9 107 | 76.98% | | 23.02 |
| VBM | 691 | | | | | | |
| Total | 691 | 313 | 29 | 9 222 | 74.25% | 77 | 25.75 |
| 0000337 Polling | 653 | 122 | 11 | 9 79 | 66.39% | 40 | 33.61 |
| VBM | 653 | | | | | | 30.08 |
| Total | 653 | | | | 68.25% | | 31.75 |
| 0000338 | | | | | | | |
| Polling | 493 | | | | | | 13.33 |
| VBM | 493 | | | | | | 16.67 |
| Total 0000339 | 493 | 91 | 8 | 4 71 | 84.52% | 13 | 15.48 |
| Polling | 614 | . 88 | 8 | 69 | 80.23% | 17 | 19.77 |
| VBM | 614 | | | | 73.53% | | |
| Total | 614 | 192 | 18 | 8 144 | 76.60% | | 23.40 |
| 0000340 | | | | | | | |
| Polling | 879 | | | | 77.84% | | 22.16 |
| VBM Total | 879 879 | | 35 | | 75.00% 76.42% | | 25.00 |
| 0000341 | 8/9 | 3/1 | 33. | 2 269 | 70.4276 | 83 | 23.38 |
| Polling | 1063 | 142 | 13 | 7 95 | 69.34% | 42 | 30.66 |
| VBM | 1063 | | | | | | 27.27 |
| Total | 1063 | 341 | 32 | 4 231 | 71.30% | 93 | 28.70 |
| 0000342 | | | | | | | |
| Polling | 1218 | | | | 78.16% | | 21.84 |
| VBM Total | 1218 1218 | | | | 68.16% 72.73% | | 31.84 |
| 0000343 | 1210 | 4/3 | 43 | 1 328 | 12.1370 | 123 | 27.27 |
| Polling | 902 | 138 | 12 | 97 | 75.19% | 32 | 24.81 |
| VBM | 902 | 178 | 16 | 8 126 | 75.00% | 42 | 25.00 |
| Total | 902 | 316 | 29 | 7 223 | 75.08% | 74 | 24.92 |
| 0000344 | | | ~ | | 07.010 | | 10.00 |
| Polling VBM | 856 856 | | | | | | 12.79 |
| Total | 856 | | | | 80.45% 83.11% | | 19.55 16.89 |
| A SPACE | 030 | 223 | 21 | 182 | 03.1170 | 3/ | 10.07 |
| 0000345 | | | | | | | |

| | | | | Gt. t | CILL | | | | Date:07/0 |
|-----------------------|--------|-------------------|---------------|------------------|-------------|------------------|-----------------|------------------|-----------|
| | | | 70 | | of Votes Ca | | | | Time:11:1 |
| | | | | | Primary Ele | | | | Page:53 o |
| | SOVC F | or B2 | 20 0 State C | Center Com | munity Coll | ege, | All Counte | rs, Meas | ure C |
| | | | | MEAS | URE C | | | | |
| | | | | | | | | | |
| | D 1 | , | m | lm . tvr | Inouna ama | | lnoima 110 | | |
| | Reg. V | oters | Times Counted | Total Votes | BONDS - YES | | BONDS - NO | | |
| | | | | | | | | | |
| VBM | | 993 | 148 | 142 | 122 | 85.92% | 20 | 14.08% | |
| Total | | 993 | 249 | | | 85.47% | | 14.53% | |
| 0000346 Polling | | 864 | 115 | 100 | 0.6 | 70 700/ | 22 | 21 2000 | |
| VBM | | 864 | 115 140 | | | 78.70% 70.37% | 40 | 21.30% 29.63% | |
| Total | | 864 | 255 | | | 74.07% | 63 | 25.93% | |
| 0000347 Polling | | 794 | 127 | 123 | 84 | 68.29% | 39 | 31.71% | |
| VBM | | 794 | 171 | 165 | 119 | 72.12% | 46 | 27.88% | |
| Total 0000348 | | 794 | 298 | 288 | 203 | 70.49% | 85 | 29.51% | |
| Polling | | 1176 | 157 | | | 82.67% | | 17.33% | |
| VBM Total | | 1176 1176 | 224 381 | 216 366 | | 74.54% 77.87% | <u>55</u> 81 | 25.46% | |
| 0000349 | | | | | | | | | |
| Polling VBM | | 529 529 | 69 | | | 50.00% | | 50.00% | |
| Total | | 529 | 180 249 | | | 58.14% 55.83% | 106 | 41.86% | |
| 0000350 | | 470 | | | | 50.0001 | | | |
| Polling VBM | | 378 378 | 44 57 | | | 60.00% 73.58% | 16 14 | 40.00% 26.42% | |
| Total | | 378 | 101 | 93 | 63 | 67.74% | 30 | 32.26% | |
| 0000351 Polling | | 1206 | 96 | 80 | 60 | 75.00% | 20 | 25.00% | |
| VBM | | 1206 | 196 | | 162 | 87.57% | 23 | 12.43% | |
| Total 0000352 | | 1206 | 292 | 265 | 222 | 83.77% | 43 | 16.23% | |
| Polling | | 745 | 72 | 70 | 63 | 90.00% | 7 | 10.00% | |
| VBM Total | | 745 745 | 99 | | | 94.51% 92.55% | 5 | 5.49% | |
| 0000353 | | /43 | 1,71 | 161 | 149 | 92,55% | 12 | 7.45% | |
| Polling | | 1056 | 109 | | | 90.29% | 10 | 9.71% | |
| VBM Total | | 1056 1056 | 149 258 | | | 97.79% 94.56% | 3 13 | 2.21% 5.44% | |
| 0000354 | | | | | | | | | |
| Polling VBM | | 1121 1121 | 105 170 | | | 92.08% 89.44% | 8 | 7.92% 10.56% | |
| Total | | 1121 | 275 | | 237 | 90.46% | 25 | 9.54% | |
| 0000355 Polling | | 714 | 89 | 84 | 68 | 80.95% | 16 | 19.05% | |
| VBM | | 714 | 127 | 121 | 92 | 76.03% | | 23.97% | |
| Total | | 714 | 216 | 205 | 160 | 78.05% | | | |
| 0000356 Polling | | 1035 | 92 | 82 | 77 | 93.90% | 5 | 6.10% | |
| VBM | | 1035 | 207 | 194 | 169 | 87,11% | 25 | 12.89% | |
| Total 0000357 | | 1035 | 299 | 276 | 246 | 89,13% | 30 | 10.87% | |
| Polling | | 782 | 84 | | | 92,68% | 6 | 7.32% | |
| VBM Total | | 782 782 | 152 236 | 142 224 | | 90.85% 91.52% | 13 | 9.15% 8.48% | |
| 0000358 | | | | | | | 19 | | |
| Polling VBM | | 963 963 | 105 | 96 207 | 86 | 89.58% | 10 | 10.42% | |
| Total | | 963 | 221 326 | | | 86.96% 87.79% | 27 37 | 13.04% | |
| 0000359 | | | | | | | | | |
| Polling VBM | | 855 855 | 105 | | 88 109 | 87.13% 87.20% | 13 16 | 12.87% 12.80% | |
| Total | | 855 | 238 | | | | 29 | 12.83% | |
| 0000360 Polling | | 789 | 78 | 74 | £1 | 86.49% | 10 | 13.51% | |
| VBM | | 789 | 107 | 101 | 86 | 85.15% | | 14.85% | |
| Total 0000361 | | 789 | 185 | 175 | 150 | | | 14.29% | |

Date:07/01/16

Presidential Primary Election

SOVC For B20 0 State Center Community College, All Counters, Measure C

| | | | MEAS | URE C | | | |
|--------------------|-------------|---------------|-------------|-------------|------------------|------------|---|
| | | | | | | | |
| | Reg. Voters | Times Counted | Total Votes | BONDS - YES | | BONDS - NO | |
| | | | | | | | |
| Polling | 806 | | | | 94.44% | | 5.56% |
| VBM Total | 806 806 | | | | 90.21% | | 9.79% 8.63% |
| 0000362 | | 203 | 157 | 100 | 71,577 | , 17 | 0.0370 |
| Polling | 367 | | | | 90.48% | | 9.52% |
| VBM Total | 367 367 | | | | 96.67% | | 3.33% 5.88% |
| 0000363 | | | | | J 114271 | , , | -51-1/1.00 |
| Polling VBM | 854 854 | | | | 84.21% | | 15.79% |
| Total | 854 | | | | 72.85% | | 27.15% 22.76% |
| 0000364 | | | 210 | | 77.2.7 | | 22.000 |
| Polling | 891 891 | 240 279 | | | 84.65% | | 15.35% |
| VBM Total | 891 | 519 | | | 79.55% | | 20.45% |
| 0000365 | | 270,700 | | 507747 | | | 20.000.000.000.000.000.000.000.000.000. |
| Polling VBM | 818 818 | | | | 78.05% 72.81% | | 21.95% |
| Total | 818 | | | | 75,36% | | 27.19% |
| 0000366 | 15/1/04/0 | | | 510 | 15,507 | | 10000111/17 |
| Polling VBM | 836 | | | | 78.40% | | 21.60% |
| Total | 836 836 | | | | 75,00% 76,51% | | 25.00% 23.49% |
| 0000367 | | | | | | | |
| Polling | 1068 | | | | 83.28% | | 16.72% |
| VBM Total | 1068 | | | | 76.67% 79.97% | | 23.33% |
| 0000368 | 1000 | 003 | 037 | 327 | 12,217 | 132 | 20,0370 |
| Polling | 957 | | | | 77.08% | | 22-92% |
| VBM Total | 957 957 | | | | 81.58% 79.39% | | 18.42% 20.61% |
| 0000369 | 757 | 310 | 290 | 233 | 17,337 |) 01 | 20.0170 |
| Polling | 1002 | | | | 84.62% | | 15.38% |
| VBM Total | 1002 | | | | 75.16% 79.51% | | 24.84% 20.49% |
| 0000370 | 1002 | 290 | 203 | 223 | 79,3170 |) 30 | 20.4970 |
| Polling | 869 | | | | 80.72% | | 19.28% |
| VBM Total | 869 869 | | | | 77.78% 78.71% | | 22.22% 21.29% |
| 0000371 | 809 | 270 | 203 | 207 | /8./170 |) 30 | 21.2970 |
| Polling | 692 | | | | 83,33% | | 16.67% |
| VBM Total | 692 692 | | | | 83.84% | | 16.16% |
| 0000372 | 092 | 179 | 103 | 138 | 83.64% | 27 | 16.36% |
| Polling | 433 | | | | 81.97% | | 18.03% |
| VBM | 433 | | | | 77.42% | | 22.58% |
| Total 0000373 | 433 | 161 | 154 | 122 | 79.22% | 32 | 20.78% |
| Polling | 782 | | 127 | 93 | 73.23% | 34 | 26.77% |
| VBM | 782 | | | | 75.15% | | 24.85% |
| Total 0000374 | 782 | 311 | 296 | 220 | 74.32% | 76 | 25.68% |
| Polling | 1020 | 125 | 117 | 96 | 82,05% | 21 | 17.95% |
| VBM | 1020 | | | | | | |
| Total 0000375 | 1020 | 293 | 280 | 225 | 80.36% | 55 | 19.64% |
| Polling | 853 | 99 | 94 | 67 | 71.28% | 27 | 28-72% |
| VBM | 853 | 198 | 192 | 147 | 76.56% | 45 | 23.44% |
| Total | 853 | 297 | 286 | 214 | 74.83% | 72 | 25.17% |
| 0000376 Polling | 846 | 144 | 137 | 60 | 43.80% | 77 | 56.20% |
| VBM | 846 | | 194 | 101 | 52.06% | | 47.94% |
| Total | 846 | | | | 48.64% | | 51.36% |

| | | | | Statement | of Votes Ca | nst | | | | Date:07/01/1 |
|--------------------|--------------|--------------|--------------------|-------------|--------------|------------------|------------|------------------|--------|--------------|
| | | | | | | | | | , | Time:11:19:5 |
| | COLICE | Dan | | | Primary Elec | | . 11 | | | Page:55 of 6 |
| | SOVC For | B20 | 0 State C | | munity Coll | ege, | All Counte | rs, M | easure | C |
| | - | | | MEASI | JRE C | | | | | |
| | | | | | | | | | | |
| | Reg. Voters | lт | mes Counted | Total Votes | BONDS - YES | | BONDS - NO | | | |
| | IKCg. VOICIS | 1,, | ines counted | total votes | BONDS - TES | | BONDS - NO | | | |
| | | | | | | | | | | |
| 0000377 | | | | | | | | | | |
| Polling | | 686 | 118 | 110 | | 60.91% | | 39.09% | | |
| VBM | | 686 | 172 290 | 168 278 | | 52.98% | | 47.02% | | |
| Total 0000378 | | 686 | 290 | 270 | 156 | 56.12% | 122 | 43.88% | | |
| Polling | | 851 | 74 | 71 | 43 | 60,56% | | 39.44% | | |
| VBM Total | | 851 851 | 221 295 | 210 281 | 132 | 62.86% | | 37.14% | | |
| 0000379 | | 031 | 293 | 201 | 173 | 02.2676 | 100 | 31.1270 | | |
| Polling | | 885 | 76 | 71 | 51 | 71.83% | | 28.17% | | |
| VBM Total | | 885 885 | 190 266 | 181 252 | 132 | 72.93% 72.62% | | 27.07% | | |
| 0000380 | | 003 | 200 | 232 | 103 | 12,0270 | 03 | 21,3070 | | |
| Polling | | 844 | 109 | 105 | | 78.10% | | 21.90% | | |
| VBM Total | | 844 | 164 273 | 156 261 | 113 | 72.44% | 66 | 27.56% 25.29% | 10 | |
| 0000381 | | 34.53 | 2/3 | 201 | 155 | 77,7170 | 00 | 23.2770 | | |
| Polling | | 526 | 88 | 80 | | 72.50% | | 27.50% | | |
| VBM Total | | 526 526 | 64 152 | 59 139 | 53 111 | 89.83% 79.86% | | 10.17% 20.14% | | |
| 0000382 | | 520 | 102 | 133 | 111 | | | | | |
| Polling | | 784 | 136 | 129 | 89 | 68.99% | | 31.01% | | |
| VBM Total | | 784 784 | 173 309 | | 122 | 72.19% 70.81% | | 27.81% 29.19% | | |
| 0000383 | | | | | | | | | | |
| Polling VBM | | 897 897 | 123 184 | 121 175 | 99 125 | 81.82% 71.43% | | 18.18% | | |
| Total | | 897 | 307 | 296 | 224 | 75.68% | | 28.57% | | |
| 0000384 | l) | | | | | | | | | |
| Polling VBM | | 856 856 | 126 160 | 122 153 | 94 100 | 77.05% 65.36% | | 22.95% 34.64% | | |
| Total | | 856 | 286 | 275 | 194 | 70.55% | | 29.45% | | |
| 0000385 | | | | 4.00 | | | | 22222 | | |
| Polling VBM | | 871 871 | 147 162 | 139 157 | 103 122 | 74.10% 77.71% | | 25.90% 22.29% | (| |
| Total | | 871 | 309 | 296 | | 76.01% | | | | |
| 0000386 | | 0.25 | 1.10 | | 100 | | 2.5 | | | |
| Polling VBM | | 937 937 | 149 1 50 | 145 145 | 109 | 75.17% 71.03% | | 24.83% 28.97% | į. | |
| Total | | 937 | 299 | 290 | | 73.10% | | 26.90% | | |
| 0000387 | | 620 | 100 | 100 | <i></i> | 72 5201 | | | | |
| Polling VBM | | 638 638 | 106 122 | 102 | | 73.53% 68.70% | | 26.47% 31.30% | | |
| Total | | 638 | 228 | 217 | 154 | 70.97% | 63 | 29.03% | | |
| 0000388 | | 021 | 06 | 02 | -21 | 76.34% | 22 | 22.6604 | | |
| Polling VBM | | 831 831 | 96 176 | 93 165 | | 76.34% | | 23.66% 28.48% | | |
| Total | | 831 | 272 | 258 | 189 | 73.26% | | 26.74% | 8 | |
| 0000389 Polling | | 1251 | 156 | 149 | 101 | 01 2107 | 20 | 18.79% | | |
| VBM | | 1251 1251 | 221 | 213 | 163 | 81.21% 76.53% | 28 50 | 23.47% | | |
| Total | | 1251 | 377 | 362 | 284 | 78.45% | | 21,55% | | |
| 0000390 | | 1267 | 240 | 022 | 170 | 74.0504 | | 25 7504 | | |
| Polling VBM | | 1367 1367 | 249 277 | 233 266 | | 74.25% 72.18% | | 25.75% 27.82% | | |
| Total | | 1367 | 526 | 499 | 365 | 73.15% | 134 | 26.85% | Ĭ | |
| 0000391 | | 0.40 | 116 | 100 | .00 | 00 500 | 10 | 17 420 | | |
| Polling VBM | | 842 842 | 116 173 | 109 158 | 90 | 82.57% 70.89% | 19 46 | 17.43% 29.11% | | |
| Total | | 842 | 289 | 267 | 202 | 75.66% | 65 | 24.34% | į | |
| 0000392 | | 0.07 | 4.50 | 4.50 | | | | | | |
| Polling VBM | | 987 987 | 159 177 | 153 170 | | 71.24% 73.53% | | 28.76% 26.47% | | |

| | | | | | Q | _ | 011 | | | | D-to-07/01/10 |
|--------------------|------|---------------|------------|-------------------|-------------|-----------------|------------|------------------|------------|------------------|--------------------------------|
| 1 | | | | | | | f Votes Ca | | | | Date:07/01/16 Time:11:19:55 |
| | | | | | | | imary Elec | | | | Page:56 of 62 |
| | SOVO | C For | B2 | 0 0 State C | Center Con | nm | unity Coll | ege, | All Counte | rs, M | easure C |
| | 1 | | | | MEA | SURI | ЕC | | | | |
| | | | | | | | | | | | |
| | R | eg. Voters | 1 | Times Counted | Total Votes | [BO | ONDS - YES | | BONDS - NO | | |
| | | -Billy out is | | | 10141 1010 | | | | 201125 110 | | |
| | | | | | | | | | | | |
| Total | | | 987 | 336 | 32 | 23 | 234 | 72.45% | 89 | 27.55% | |
| 0000393 Polling | | | 852 | 96 | | 88 | 70 | 79.55% | 18 | 20.45% | į. |
| VBM | | | 852 | 150 | 12 | 45 | 97 | 66.90% | 48 | 33.10% | |
| Total 0000394 | | | 852 | 246 | 2. | 33 | 167 | 71.67% | 66 | 28.33% | |
| Polling | | | 585 | 62 | | 60 | | 71.67% | | 28.33% | |
| VBM Total | | | 585 585 | 91 153 | | 86 46 | 70 113 | 81.40% 77.40% | | 18.60% 22.60% | |
| 0000395 | | | | | | | | | | vieta novo m- | |
| Polling VBM | | | 829 829 | 127 184 | | 20 78 | 78 132 | 65.00% 74.16% | | 35.00% 25.84% | |
| Total | | | 829 | 311 | | 98 | 210 | 70.47% | | 29.53% | |
| 0000396 Polling | | | 954 | 96 | | 93 | 74 | 79.57% | 19 | 20.43% | |
| VBM | | | 954 | 179 | 13 | 74 | 133 | 76.44% | 41 | 23.56% | |
| Total 0000397 | | | 954 | 275 | 26 | 67 | 207 | 77.53% | 60 | 22.47% | |
| Polling | | | 998 | 118 | | 16 | | 77.59% | | 22.41% | ı. |
| VBM Total | | | 998 998 | 109 227 | | 08 24 | 96 186 | 88.89% 83.04% | | 11.11% 16.96% | |
| 0000398 | | | 010 | 1.60 | | | 116 | | | 41 | |
| Polling VBM | | | 919 919 | 162 161 | | 51 50 | 109 | 76.82% 72.67% | | 23.18% 27.33% | |
| Total | | | 919 | 323 | | 01 | 225 | 74.75% | | 25.25% | |
| 0000399 Polling | | | 860 | 129 | 12 | 26 | 95 | 75.40% | 31 | 24.60% | Y |
| VBM Total | | | 860 | 217 | | 10 | 162 | 77.14% | | 22.86% | |
| 0000400 | | | 860 | 346 | 32 | 36 | 257 | 76.49% | 79 | 23.51% | |
| Polling VBM | | | 903 903 | 105 199 | | 00 | 83 | 83.00% | | | |
| Total | | | 903 | 304 | | 91 91 | 150 233 | 78.53% 80.07% | | 21.47% 19.93% | |
| 0000401 Polling | | | 838 | 160 | 14 | 50 | 117 | 78.00% | 22 | 22.00% | |
| VBM | | | 838 | 160 236 | 23 | 50 30 | | 73.48% | 61 | 26.52% | A |
| Total 0000402 | | | 838 | 396 | 38 | 80 | 286 | 75.26% | 94 | 24.74% | |
| Polling | | 1 | 116 | 123 | 11 | 12 | 91 | 81.25% | 21 | 18.75% | |
| VBM Total | | | 116 116 | 255 378 | | 45 57 | 176 | 71.84% | 69 | | |
| 0000403 | | | | | | J 1 | | | | 43,4170 | ì |
| Polling VBM | | | 980 980 | 140 148 | | 33 40 | 100 111 | 75.19% 79.29% | | 24.81% 20.71% | |
| Total | | | 980 | 288 | | 73 | | 77.29% | | | |
| 0000404 Polling | | 1 | 334 | 206 | 10 | 96 | 166 | 84.69% | 20 | 15.31% | |
| VBM | | 1 | 334 | 256 | 25 | 50 | 186 | 74.40% | 64 | 25.60% | |
| Total 0000405 | | 1 | 334 | 462 | 44 | 46 | 352 | 78.92% | 94 | 21.08% | 1 |
| Polling | | | 828 | 143 | | 32 | | 78.79% | | 21.21% |) |
| VBM Total | | | 828 828 | 211 354 | | 05 37 | | 71.22% 74.18% | 59 87 | | Ţ |
| 0000406 | | | | | | | | | | | |
| Polling VBM | | | 948 948 | 215 233 | 20 | 03 19 | | 80.30% 76.71% | | 19.70% 23.29% | |
| Total | | | 948 | 448 | | 22 | | 78.44% | | 21.56% | |
| 0000407 Polling | | | 750 | 116 | 11 | 14 | 92 | 80.70% | າາ | 19.30% | |
| VBM | | | 750 | 167 | 16 | 64 | 134 | 81.71% | 30 | 18.29% | |
| Total 0000408 | | | 750 | 283 | 27 | 78 | 226 | 81.29% | 52 | 18.71% | |
| Polling | | 1 | 022 | 247 | 23 | 33 | 186 | 79.83% | 47 | 20.17% | |

| i | | | 04-4 | CVI (C | | | | Deta:07/01/16 |
|-----------------------|-------------------|---------------|-------------------|-------------|------------------|------------|------------------|--------------------------------|
| | | n. | | of Votes Ca | | | | Date:07/01/16 Time:11:19:55 |
| | OLIGE D | | | Primary Ele | | | | Page:57 of 62 |
| S | OVC For B | 20 0 State C | | munity Coll | ege, | All Counte | rs, M | easure C |
| | | | MEASI | JRE C | | 22 | | |
| | | | | | | | | |
| | Reg. Voters | Times Counted | Total Votes | BONDS - YES | | BONDS - NO | | |
| | | | | | | | | |
| | | | | | _ | | | |
| VBM Total | 1022 | | 295 528 | | 83.73% 82.01% | 95 | 16.27% | |
| 0000409 | 026 | 160 | | | | | armor | |
| Polling VBM | 936 936 | | 161 219 | | 74,53% 84.93% | 33 | 25.47% 15.07% | |
| Total 0000410 | 936 | 392 | 380 | 306 | 80.53% | 74 | 19.47% | |
| Polling | 1062 | | 62 | | 87.10% | | 12.90% | |
| VBM Total | 1062 1062 | | 148 210 | | 83.78% 84.76% | | 16.22% 15.24% | |
| 0000411 | | | | WATER. | | | | |
| Polling VBM | 1236 1236 | | 143 209 | | 86,71% 89.00% | | 13.29% 11.00% | |
| Total 0000412 | 1236 | | 352 | | 88.07% | 42 | 11.93% | |
| Polling | 899 | | 62 | 45 | 72.58% | | 27.42% | |
| VBM Total | 899 899 | | 102 164 | | 77.45% 75.61% | 23 40 | 22.55% | |
| 0000413 | 7,550 | | | | | | | |
| Polling VBM | 969 969 | | 56 144 | | 83.93% 78.47% | 9 | 16.07% 21.53% | |
| Total | 969 | | 200 | | 80.00% | 40 | 20.00% | |
| 0000414 Polling | 1077 | 152 | 138 | 101 | 73.19% | 37 | 26.81% | |
| VBM Total | 1077 1077 | 221 | 214 | 166 | 77,57% | 48 | 22,43% | |
| 0000415 | | | 352 | 267 | 75.85% | 85 | 24,15% | |
| Polling VBM | 1260 1260 | | 115 206 | | 77.39% 71.84% | 26 58 | 22.61% 28.16% | |
| Total | 1260 | | 321 | | 73,83% | 84 | | |
| 0000416 Polling | 635 | 61 | 58 | 49 | 84.48% | Q | 15.52% | |
| VBM | 635 | 123 | 118 | 94 | 79.66% | 24 | 20.34% | |
| Total 0000417 | 635 | 184 | 176 | 143 | 81.25% | 33 | 18.75% | |
| Polling | 794 794 | | 50 | | 90.00% | | 10.00% | |
| VBM Total | 794 | | 106 156 | | 85.85% 87,18% | 20 | 14.15% 12.82% | |
| 0000418 Polling | 713 | 50 | 49 | 12 | 87,76% | 6 | 12.24% | |
| VBM | 713 | 78 | 75 | 59 | 78.67% | 16 | 21.33% | |
| Total 0000419 | 713 | 128 | 124 | 102 | 82,26% | 22 | 17.74% | |
| Polling | 640 | | 63 | | 88.89% | | 11.11% | |
| VBM Total | 640 640 | | 67 130 | 54 110 | 80.60% 84.62% | | 19.40% 15.38% | |
| 0000420 Polling | 990 | | | | | | | |
| VBM | 990 | 131 | 91 128 | 115 | 83,52% 89.84% | 13 | 16.48% 10.16% | |
| Total 0000421 | 990 | 225 | 219 | | 87.21% | | 12.79% | |
| Polling | 1209 | | 159 | | 76.73% | | 23.27% | |
| VBM Total | 1209 1209 | | 223 382 | | 85.20% 81.68% | 33 70 | 14.80% 18.32% | |
| 0000422 | | | | | | | 122.000.00000 | |
| Polling VBM | 1075 1075 | | 149 243 | | 84.56% 81.89% | 23 44 | 15.44% 18.11% | |
| Total | 1075 | | 392 | | 82.91% | 67 | 17.09% | |
| 0000423 Polling | 885 | 121 | 106 | 89 | 83,96% | 17 | 16.04% | |
| VBM Total | 885 | 139 | 133 | 114 | 85.71% | 19 | 14.29% | |
| 1 otal 0000424 | 885 | 260 | 239 | 203 | 84.94% | 36 | 15.06% | |

Statement of Votes Cast Presidential Primary Election

Date:07/01/16

Presidential Primary Election

SOVC For B20 0 State Center Community College, All Counters, Measure C

| | | | MEASI | JRE C | | | |
|--------------------|-------------|---------------|-------------|-------------|------------------|--------------------------|------------|
| | Reg. Voters | Times Counted | Total Votes | BONDS - YES | | BONDS - NO | |
| | | | | | | | |
| Polling | 767 | | 1/5/20 | | 86.59% | | 13.419 |
| VBM | 767 | | 195 | | 81.03% | | 18.979 |
| Total 0000425 | 767 | 294 | 277 | 229 | 82.67% | 48 | 17.33 |
| Polling | 707 | 110 | 102 | 85 | 83.33% | 17 | 16.67 |
| VBM | 707 | | | | | | 22.87 |
| Total | 707 | | 290 | | 79.31% | | 20.69 |
| 0000426 | | | | | | | |
| Polling | 1090 | | | | 81.72% | | 18.28 |
| VBM | 1090 | | | | | | |
| Total 0000427 | 1090 | 442 | 421 | 340 | 80.76% | 81 | 19.24 |
| Polling | 1331 | 109 | 104 | 95 | 91.35% | 9 | 8.65 |
| VBM | 1331 | 232 | 217 | | 82.95% | | 17.05 |
| Total | 1331 | 341 | 321 | | 85.67% | | 14.33 |
| 0000428 | | | | | | | 7.3390.00. |
| Polling | 936 | | 96 | | 82,29% | 17 | 17.71 |
| VBM | 936 | | 142 | | 84.51% | | 15.49 |
| Total | 936 | 246 | 238 | 199 | 83.61% | 39 | 16.39 |
| 0000429 Polling | 1338 | 117 | 112 | 0.5 | 04.0207 | 17 | 15 10 |
| VBM | 1338 | | 112 232 | 95 201 | 84.82% 86.64% | | 15.18 |
| Total | 1338 | | 344 | | 86.05% | | 13.95 |
| 0000430 | 1000 | 550 | 311 | 270 | 00.0070 | 110 | 13.70 |
| Polling | 1024 | 80 | 77 | 65 | 84.42% | 12 | 15.58 |
| VBM | 1024 | | 123 | 110 | | | 10.57 |
| Total | 1024 | 208 | 200 | 175 | 87.50% | 25 | 12.509 |
| 0000431 | 407 | 4.5 | 41 | 27 | 00.040/ | | 0.75 |
| Polling VBM | 497 497 | | 60 | | 90.24% 88.33% | | 9.769 |
| Total | 497 | | 101 | 53 | 89.11% | | 10.89 |
| 0000432 | 477 | 100 | 101 | .20 | 02,1170 | 22 F (F) | 10.02 |
| Polling | 912 | 114 | 107 | 85 | 79.44% | 22 | 20.569 |
| VBM | 912 | 129 | 126 | 108 | 85.71% | 18 | 14.29 |
| Total | 912 | 243 | 233 | 193 | 82.83% | 40 | 17.179 |
| 0000433 | | | | | | | |
| Polling | 836 | | 90 | | 92.22% | | 7.78 |
| VBM Total | 836 836 | | 127 217 | 116 | 91.34% 91.71% | | 8.66 |
| 0000434 | 0.50 | 230 | 217 | 199 | 91,/170 | 10 | 0.29 |
| Polling | 1126 | 170 | 161 | 130 | 80.75% | 31 | 19.25 |
| VBM | 1126 | 373 | 356 | 271 | 76.12% | | 23.88 |
| Total | 1126 | 543 | 517 | 401 | 77.56% | | 22.44 |
| 0000435 | | | | | | | |
| Polling | 1126 | 141 | 132 | | 84.85% | | 15.15 |
| VBM | 1126 | 174 | 166 | 142 | 85.54% | | 14.469 |
| Total | 1126 | 315 | 298 | 254 | 85.23% | 44 | 14.77 |
| 0000436 Polling | 1125 | 73 | 65 | 51 | 78,46% | 1.4 | 21.549 |
| VBM | 1125 | 164 | 155 | 134 | 86.45% | | 13.55 |
| Total | 1125 | 237 | 220 | 185 | 84.09% | | 15.91 |
| 0000437 | 1000 | | | 100 | 0.10770 | - | |
| Polling | 726 | 65 | 64 | 57 | 89.06% | 7 | 10.949 |
| VBM | 726 | 116 | 113 | 97 | 85.84% | 16 | 14.16 |
| Total | 726 | 181 | 177 | 154 | 87.01% | 23 | 12.999 |
| 0000438 | | 100 | ~ ~ | | 00 1 50: | | . 272035 |
| Polling VBM | 892 892 | 102 | 95 | 79 | 83.16% | | 16.849 |
| Total | 892 | 179 281 | 172 267 | 217 | 80.23% 81.27% | | 19.779 |
| 0000439 | 692 | 201 | 207 | 217 | 01-2/70 | 50 | 18.73 |
| Polling | 1250 | 134 | 133 | 113 | 84.96% | 20 | 15.049 |
| VBM | 1250 | 214 | 197 | | 85.79% | | 14.219 |
| Total | 1250 | 348 | 330 | | 85.45% | | 14.559 |

| | | | | | | | | | | 0=101.15 |
|--------------------|-----------------|-------------------|--------------------|--------------------|-------------|------------------|------------|------------------|----------|-------------------------------|
| | | | | | of Votes Ca | | | | | Date:07/01/16 ime:11:19:55 |
| | | | Pı | residential | Primary Ele | ction | | | | Page:59 of 62 |
| | SOVC For | B20 | 0 0 State C | Center Com | munity Coll | lege. | All Counte | rs. M | easure (| C |
| | | | | MEAS | | | | | | |
| | | | | | | | | | | |
| | | | | | | | | | | |
| | Reg, Voters | Г | Times Counted | Total Votes | BONDS - YES | | BONDS - NO | | | |
| | | | | | | | | | | |
| 0000440 | | | | | | | | | | |
| Polling | | 945 | 79 | 66 | 56 | 84.85% | 10 | 15,15% | , | |
| VBM | | 945 | 143 | | | | 17 | 12.23% | | |
| Total 0000441 | | 945 | 222 | 205 | 178 | 86.83% | 27 | 13.17% | | |
| Polling | | 934 | 103 | | | | | 17.53% | | |
| VBM Total | | 934 | 163 266 | | | | | 11.25% 13.62% | 4 | |
| 0000442 | | 934 | 200 | 237 | 222 | 00,3070 | 33 | 13.0270 | | |
| Polling | | 1252 | 136 | | | | | | | |
| VBM Total | | 1252 1252 | 215 351 | 208 333 | | | 29 51 | 13.94% 15.32% | 1 | |
| 0000443 | | | | | | | | | | |
| Polling | | 576 | 32 | | | 89.29% | | 10.71% | 1 | |
| VBM Total | | 576 576 | 91 123 | 89 117 | | | 20 | 22.47% 19.66% | | |
| 0000444 | | | | | | | | | | |
| Polling VBM | | 129 129 | 27 36 | | | 53.85% 42.42% | | 46.15% 57.58% | | |
| Total | | 129 | 63 | | | | 31 | | | |
| 0000445 | | 006 | 1.5 | 1.50 | 20 | 10 1001 | | | | |
| Polling VBM | | 906 906 | 167 27 1 | 159 26 2 | | 43.40% 47.33% | | 56.60% 52.67% | | |
| Total | | 906 | 438 | 421 | | | 228 | 54.16% | | |
| 0000446 Polling | | 688 | 163 | 160 | 70 | 43.75% | 00 | 56.25% | | |
| VBM | | 688 | 212 | 203 | | 55.67% | | 44.33% | | |
| Total | | 688 | 375 | 363 | 183 | 50.41% | 180 | 49.59% | 1 | |
| 0001013 Polling | | 3 | 3 | 3 | 3 | 100.00% | 0 | 0.00% | | |
| VBM | | 3 | 0 | (| 0 | - | 0 | - | | |
| Total 0001014 | | 3 | 3 | 3 | 3 | 100.00% | 0 | 0.00% | 1 | |
| Polling | | 201 | 51 | 45 | 41 | 91.11% | 4 | 8.89% | , | |
| VBM | | 201 | 51 | 45 | | 01.110/ | 0 | 0.000/ | | |
| Total 0001015 | | 201 | 51 | 43 | 41 | 91.11% | 4 | 8.89% | | |
| Polling | 1 | 0 | 0 | | | | 0 | :5 | | |
| VBM Total | | 0 | 0 | | | | 0 | | | |
| 0001016 | | · · | | | | | | | | |
| Polling | | 1 | 0 | | | | 0 | 8 | | |
| VBM Total | | 1 | 0 | | | | 0 | | | |
| 0001017 | | | | | | | | | | |
| Polling VBM | | 0 | 0 | | | | 0 | - 2 | | |
| Total | | 0 | 0 | C | | | 0 | | | |
| 0001018 Polling | | 11 | ~ | - | ^ | 28.57% | - | 71.43% | | |
| VBM | | 11 | 7 | 0 | 0 | _ | 0 | - 3 | | |
| Total | | 11 | 7 | | | | | 71.43% | 1 | |
| 0001019 Polling | | 0 | 0 | 0 | 0 | | 0 | 12 | | |
| VBM | | 0 | 0 | 0 | 0 | | 0 | 8 | | |
| Total 0001020 | | 0 | 0 | C | 0 | | 0 | | | |
| Polling | | 1 | 0 | C | 0 | | 0 | | | |
| VBM | | 1 | 0 | | 0 | | 0 | - 2 | | |
| Total 0001021 | | L | 0 | C | 0 | ē | 0 | | | |
| Polling | | 5 | 2 | 2 | 2 | 100.00% | | 0.00% | | |
| VBM | - J | 5 | 0 | C | 0 | - | 0 | | 1 | |

Statement of Votes Cast Presidential Primary Election B20 0 State Center Community College, All Counters, Measure C MEASURE C

Date:07/01/16

| | | | MEAS | URE C | | | |
|----------------|-------------|---------------|--------------|-------------|----------|------------|----------|
| | Reg. Voters | Times Counted | Total Votes | BONDS - YES | | BONDS - NO | |
| Total | | 5 | 2 2 | 2 2 | 100,00% | 0 | 0,00% |
| 0001022 | | , | 2 | 2 | 100,0076 | 0 | 0,0076 |
| Polling | | | | 0 | 3.7.0 | | 100.00% |
| VBM Total | - 6 | | 0 (| 0 | 0.00% | 0 | 100.00% |
| 0001023 | , | , | (#), | · · · | 0.0070 | 1 | 100.0076 |
| Polling | 23 | | 7 | | 28,57% | | 71_43% |
| VBM Total | 23 | 3 | 0 (7 | | 28.57% | 0 | 71.43% |
| 0001024 | | | | | | | |
| Polling | | | 0 (| | | 0 | |
| VBM Total | (| | 0 (| | | 0 | |
| 0001025 | | • | | , | | _ | |
| Polling | 61 | | .7 27 | | 62_96% | | 37.04% |
| VBM Total | 61 | | 0 (7 | | | 0 | 37.04% |
| 0001026 | | | | | 02.7070 | | 37,0470 |
| Polling | 135 | | 3 73 | | 47.95% | | 52.05% |
| VBM Total | 135 | | 0 (| | | 38 | 52.05% |
| 0001027 | | | | | | | |
| Polling | 197 | | | | 60,40% | | 39,60% |
| VBM Total | 197 | | 0 (8 101 | | | 40 | 39.60% |
| 0001028 | | | | | | | |
| Polling | 4 | | 2 2 | | 110 | | 100,00% |
| VBM Total | | | 0 (| | 0.00% | 0 | 100.00% |
| 0001029 | | | | | 40 | | |
| Polling VBM | 19 | | 7 0 | | 100,00% | | |
| Total | 19 | | 7 | | 100.00% | 0 | |
| 0001030 | | | | | | | |
| Polling | (| | 0 (| | - | 0 | |
| VBM Total | | | 0 (| | 1 | 0 | |
| 0001031 | | | | | | | |
| Polling | 227 | | 4 92 | | 70,65% | | 29.35% |
| VBM Total | 225 | | 0 (4 92 | | 70.65% | 27 | |
| 0001032 | 100 A COL | | | | 70.0570 | 27 | 27.5570 |
| Polling | 97 | | 2 29 | | | | |
| VBM Total | 97 | | 0 (2) | | 79.31% | 6 | |
| 0001033 | | | 2 | 23 | 77.5170 | 0 | 20.0270 |
| Polling | 9 | | 4 4 | | 100,00% | | |
| VBM Total | 5 | | 0 (| | 100.00% | 0 | |
| 0001034 | | , | | | 100.0070 | | 0.0076 |
| Polling | 128 | | | | 74,19% | | 25.81% |
| VBM Total | 128 | | 0 0 3 62 | | 74.19% | 16 | 25.81% |
| 0001035 | 120 | , | | | | | 25.0170 |
| Polling | 131 | | | | 51.28% | | 48.72% |
| VBM Total | 131 | | 0 0 3 39 | | | 0 19 | |
| 0001036 | | | | | J1,20/0 | 19 | 10.7270 |
| Polling | 2 | 2 | 2 2 | | 100.00% | | |
| VBM Total | 2 | | 0 0 | | 100.00% | 0 | |
| 0001037 | | | | . 2 | 100.0070 | 0 | 0.0076 |
| Polling | |) | 0 (| 0 | | 0 | |

Statement of Votes Cast
Presidential Primary Election

SOVC For

B20 0 State Center Community College, All Counters, Measure C

| | | | MEA | SURE C | | | |
|--------------------|-------------|---------------|---------------|----------------|-----------|-------------------|--------|
| | | | | | | | |
| | Reg. Voters | Times Counted | Total Votes | BONDS - YES | | BONDS - NO | |
| VBM | | | 0 | 0 | 0 | - 0 | |
| Total | | | 0 | 0 | 0 | - 0 | |
| 0001038 | | | | 7,400 | | | |
| Polling | 4 | | 3 | 2 | 2 100.009 | | |
| VBM Total | - 4 | | 3 | 2 | 2 100,000 | - <u>0</u> | |
| 0001039 | | t: | 3 | 2 | 2 100,00 | 70 0 | 0.003 |
| Polling | 56 | | | | 35 83.33 | | 16.679 |
| VBM | 56 | | 0 | 0 | 0 02 22 | - 0 | 16.679 |
| Total 0001040 | 56 | 5 4 | 3 | 42 | 35 83,33 | % / | 16,67 |
| Polling | 169 | 5 | 7 | 55 | 33 60.00 | % 22 | 40.009 |
| VBM | 169 | | 0 | 0 | 0 | - 0 | |
| Total 0001041 | 169 | 5 | 7 | 55 | 33 60.00 | % 22 | 40.009 |
| Polling | 1 | | 1 | 1 | 1 100,009 | % 0 | 0.009 |
| VBM = | l i | | 0 | 0 | 0 | - 0 | |
| Total | 1 | | 1 | 1 | 1 100.009 | | |
| 0001042 | | | 4 | | 2 50 000 | | 50.000 |
| Polling VBM | 5 | | 4 0 | 4 | 2 50.00 | % 2 - 0 | 50,009 |
| Total | 5 | | 4 | 4 | 2 50.009 | | |
| 0001043 | | | | | | | |
| Polling | 5 | | 4 | 4 | 4 100,000 | | |
| VBM Total | 5 | | <u>0</u> 4 | 4 | 4 100.009 | - <u>0</u> % 0 | |
| 0001044 | | | | | 100.00 | .0 | 0.007 |
| Polling | (| | 0 | 0 | 0 | - 0 | |
| VBM | 0 | | 0 | 0 | 0 | - 0 | |
| Total 0001045 | | | U | .0. | U | - 0 | |
| Polling | 3 | 3 | 2 | 2 | 1 50.009 | % 1 | 50.009 |
| VBM | 3 | | 0 | 0 | 0 | - 0 | |
| Total 0001046 | 3 | 3 | 2 | 2 | 1 50.009 | % 1 | 50.009 |
| Polling | 5 | 5 | 0 | 0 | 0 | - 0 | |
| VBM | 5 | 5 | 0 | 0 | 0 | - 0 | |
| Total | 5 | | 0 | 0 | 0 | - 0 | |
| 0001047 Polling | | | 0 | 0 | 0 | - 0 | |
| VBM | | | 0 | 0 | 0 | - 0 | |
| Total | 0 | | 0 | 0 | 0 | - 0 | |
| 0001048 | | | en 2 | G-11 | | 1750 1860 | |
| Polling VBM | 0 |) | 0 | 0 | 0 | - 0 | |
| Total | | | 0 | 0 | 0 | - 0 | |
| 0001049 | | | • | | | | |
| Polling | 92 | | 2 | | 16 57 149 | | 42.869 |
| VBM Total | 92 | | 0 | <u>0</u> 28 | 0 57.149 | - 0 | 42,869 |
| 0001050 | 92 | 3. | 2 | 28 | 16 37.14 | % 12 | 42.80% |
| Polling | 19 |) | 8 | 7 | 5 71.439 | % 2 | 28.579 |
| VBM | 19 | | 0 | 0 | 0 | - 0 | |
| Total | 19 | | 8 | 7 | 5 71.439 | % 2 | 28.579 |
| 0001051 Polling | 226 | 5 13 | 9 1 | 36 | 84 61.769 | % 52 | 38.249 |
| VBM | 226 | | 00 | 0 | 0_ | - 0 | 0 |
| Total | 226 | | 9 1 | 36 | 84 61.769 | % 52 | 38,249 |
| 0001052 | | | 0 | 27 | 11 40 74 | 10 | E0-070 |
| Polling VBM | 50 | | 8 | 27 0 | 11 40.749 | % 16 - 0 | 59.26% |
| Total | 50 | | | | 11 40.74 | | 59.26% |

Statement of Votes Cast Presidential Primary Election B20 0 State Center Community College, All Counters, Measure C Date:07/01/16 Time:11:19:55 Page:62 of 62

| | | | MEASU | JRE C | | | |
|--------------------|---------------|--------------|-------------|-------------|---------|------------|----------|
| | | | | | | | |
| | Pag Votors IT | imes Counted | Total Votes | BONDS - YES | 1 | BONDS - NO | |
| | Reg. Voters | imes Counted | Total votes | BONDS - YES | | BONDS - NO | |
| | | | | | | | |
| Polling | 10 | 9 | | 6 | 85.71% | 1 | 14.29% |
| VBM | 10 | 0 | | | | 0 | |
| Total 0001054 | 10 | 9 | 7 | 6 | 85.71% | 1 | 14.29% |
| Polling | 0 | 0 | 0 | 0 | 12 | 0 | 24 |
| VBM | 0 | 0 | | | | 0 | |
| Total | 0 | 0 | 0 | 0 | | 0 | 35 |
| 0001055 | 0.5 | | (2) | 2.5 | 56 4504 | 27 | 42.550/ |
| Polling VBM | 85 85 | 66 | | | | 0 | 43.55% |
| Total | 85 | 66 | | | | 27 | 43.55% |
| 0001056 | 65 | 00 | 02 | 33 | 30.4370 | 21 | 43.3370 |
| Polling | 172 | 106 | 102 | 41 | 40.20% | 61 | 59.80% |
| VBM | 172 | 0 | | | | 0 | |
| Total | 172 | 106 | 102 | 41 | 40.20% | 61 | 59.80% |
| 0001057 | | | | | | | |
| Polling | 230 | 139 | | | 62.50% | | 37.50% |
| VBM | 230 | 0 | | | | . 0 | |
| Total | 230 | 139 | 136 | 85 | 62.50% | 51 | 37.50% |
| 0001058 Polling | 0 | 0 | 0 | 0 | | 0 | 10.0 |
| VBM | 0 | 0 | | | | 0 | |
| Total | 0 | 0 | | | | 0 | |
| 0001059 | | · · | • | • | | V | |
| Polling | 5 | 3 | 3 | 3 | 100,00% | 0 | 0.00% |
| VBM | 5 | 0 | 0 | 0 | | 0 | |
| Total | 5 | 3 | 3 | 3 | 100.00% | 0 | 0.00% |
| 0001060 | | | | | | | |
| Polling | 1 3 | 0 | | | | 0 | |
| VBM Total | + | 0 | | | | 0 | |
| 0001061 | 1 | 0 | U | 0 | | 0 | • |
| Polling | 7 | 0 | 0 | 0 | = | 0 | |
| VBM | 7 | 0 | | | | 0 | 35 |
| Total | 7 | 0 | | 0 | | 0 | - |
| 0001062 | | | | | | | |
| Polling | 200 | 51 | 48 | 38 | 79.17% | 10 | 20.83% |
| VBM | 200 | .0 | | 0 | | 0 | 1- |
| Total | 200 | 51 | 48 | 38 | 79.17% | 10 | 20.83% |
| 0001063 | | | | | | | |
| Polling | 121 | 22 | | | 71.43% | | 28.57% |
| VBM Total | 121 | 22 | | 0 | | 0 | 20.570/ |
| 0001064 | 121 | 22 | 21 | 15 | 71.43% | 6 | 28.57% |
| Polling | 56 | 30 | 28 | 10 | 35.71% | 1 0 | 64.29% |
| VBM | 56 | 0 | | 0 | | 0 | U+ 2770 |
| Total | 56 | 30 | | 10 | | 18 | 64.29% |
| Total | | 30 | 20 | 10 | 20,7170 | 10 | 5.,20,70 |
| Polling | 400787 | 64639 | 61318 | 42071 | 68.61% | 19247 | 31.39% |
| VBM | 400787 | 99317 | | 62740 | | 32312 | 33.99% |
| Total | 400787 | 163956 | 156370 | 104811 | 67.03% | 51559 | 32.97% |

CERTIFICATION OF COUNTY CLERK/REGISTRAR OF VOTERS OF THE RESULTS OF THE CANVASS OF THE JUNE 7, 2016, PRESIDENTIAL PRIMARY ELECTION

STATE OF CALIFORNIA COUNTY OF KINGS

I, Kristine Lee, County Clerk/Registrar of Voters of said county, do hereby certify that, in pursuance to the provisions of Elections Code Section 15300, et seq., I did canvass the results of the votes cast in the Statewide Direct Primary Election held in said County on June 7, 2016, for measures and contests that were submitted to the vote of the voters, and that the Statement of Votes Cast to which this certificate is attached, is full, true and correct.

I hereby set my hand and official seal this 24th day of June 2016 at the County of Kings.

Registrar of Voters

County of Kings State of California

CALIFORNIA

Certification of Elections Official (06/2016)

KIN_20160607_E

June 7, 2016

Summary Report Kings County

Presidential Primary Election

| Registration & Turnout | | 48,523 | Voters | DEM - Pres Pref - Democratic (cont'd |) (182) | 182/182 1 | 00.00% |
|--|--------|---------|---------|---------------------------------------|---------|-----------|-----------------|
| Election Day Turnout | | 3,687 | 7.60% | HENRY HEWES | | 22 | 0.31% |
| Vote by Mail Turnout | | 16,074 | 33.13% | | Total | 7,184 1 | 00 00% |
| r | | 40.704 | 40 720/ | | · · | ., | 00.00.0 |
| 10 | otal | 19,761 | 40.73% | REP - Pres Pref - REP | (182) | 182/182 1 | 00.00% |
| Non-Partisan Registration & Turnout | | 0 | Voters | DONALD TRUMP | | 7,446 | 80.31% |
| Election Day Turnout | | 196 | 0.00% | BEN CARSON | | 360 | 3.88% |
| Vote by Mail Turnout | | 1,465 | 0.00% | TED CRUZ | | 922 | 9.94% |
| - | | - | | JOHN R. KASICH | | 482 | 5.20% |
| Т | otal | 1,661 | 0.00% | JIM GILMORE | | 62 | 0.67% |
| Democratic Registration & Turnout | | 0 | Voters | | Total | 9,272 1 | 00.00% |
| Election Day Turnout | | 1,574 | 0.00% | | (400) | 400/400 | 100.000/ |
| Vote by Mail Turnout | | 6,046 | 0.00% | Al - Pres Pref - American Independent | (182) | 182/182 | |
| - | otal | 7,620 | 0.00% | ROBERT ORNELAS | | | 22.73% |
| ' | Olai | 1,020 | 4,007 | ALAN SPEARS | | 14 | 12.73% |
| Republican Registration & Turnout | | 0 | Voters | WILEY DRAKE | | | 10.91% |
| Election Day Turnout | | 1,836 | 0.00% | JAMES HEDGES | | 18 10 | 16.36% 9.09% |
| Vote by Mail Turnout | | 8,109 | 0.00% | THOMAS HOEFLING | | 12 | 10.91% |
| - | | 0.045 | 0.009/ | ARTHUR HARRIS | | 19 | 17.27% |
| | otal | 9,945 | 0.00% | J.R. MYERS | | | |
| American Independent Registration & Tul | | 0 | Voters | | Total | 110 | 100.00% |
| Election Day Turnout | | 60 | 0.00% | GRN - Pres Pref - Green | (182) | 182/182 | 100.00% |
| Vote by Mail Turnout | | 337 | 0.00% | JILL STEIN | | | 75.00% |
| | Гotal | 397 | 0.00% | DARRYL CHERNEY | | 1 | 12.50% |
| • | otal | 001 | 0,0070 | WILLIAM KREML | | 0 | 0.00% |
| Green Registration & Turnout | | 0 | Voters | KENT MESPLAY | | 0 | 0.00% |
| Election Day Turnout | | 3 | 0.00% | SEDINAM MOYOWASIFSA-CURRY | | 1 | 12.50% |
| Vote by Mail Turnout | | 18 | 0.00% | | Total | Ω | 100.00% |
| • | Γotal | 21 | 0.00% | | I Otal | Ū | 100.0070 |
| ' | i Otai | 21 | 0.0076 | LIB - Pres Pref - Libertarian | (182) | 182/182 | 100.00% |
| Libertarian Registration & Turnout | | 0 | Voters | GARY JOHNSON | | 26 | 46.43% |
| Election Day Turnout | | 18 | 0.00% | MARC FELDMAN | | 0 | 0.00% |
| Vote by Mail Turnout | | 80 | 0.00% | RHETT WHITE FEATHER SMITH | | 3 | 5.36% |
| • | | 0.0 | 0.000/ | JOY WAYMIRE | | 4 | 7.14% |
| | Fotal | 98 | 0.00% | STEVE KERBEL | | 0 | 0.00% |
| Peace and Freedom Registration & Turnc | | 0 | Voters | JOHN HALE | | 1 | |
| | | | 0.00% | JOHN MCAFEE | | 6 | |
| Election Day Turnout Vote by Mail Turnout | | 19 | | ÇECIL INCE | | 1 | |
| Vote by wan rumout | | | | AUSTIN PETERSEN | | 9 | |
| • | Total | 19 | 0.00% | DARRYL W. PERRY | | 4 | |
| n n n n n n n n n n n n n n n n n n n | (182) | 182/182 | 100.00% | DERRICK M. REID | | 0 | |
| DEM - Pres Pref - Democratic | 11021 | 102/102 | | JACK ROBINSON, JR. | | 2 | 3.57% |
| KEITH JUDD | | 35 | | | Total | 56 | 100.00% |
| MICHAEL STEINBERG BERNIE SANDERS | | | 39.94% | | | | 400.0001 |
| WILLIE WILSON | | 59 | | PF - Pres Pref - Peace and Freedom | (182) | | 100.00% |
| ROQUE DE LA FUENTE | | 32 | | GLORIA ESTELA LA RIVA | | | 100.00% |
| HILLARY CLINTON | | 4,150 | 57.77% | LYNN S. KAHN | | 0 | 0.00% |
| | | | | 178 | | | |

KIN_20160607_E

June 7, 2016

Summary Report Kings County

Presidential Primary Election

| PF - Pres Pref - Peace and Freedom MONICA MOOREHEAD | (60) (102) | 0 | 0.00% | State Assembly District 32nd RUDY SALAS | (182) | | 100.00% |
|---|------------|-----------|----------------|---|------------|--------|-----------------|
| MONORMICONLINERD | | _ | | RUDI SALAS | | | 100.00% |
| | Total | . 5 | 100.00% | | Total | 11,829 | 100.00% |
| U.S. Senator 2016 - 1 | (182) | 182/182 | 100.00% | REP - County Central Committee 1st Sup | (16) | 16/16 | 100.00% |
| GEORGE C. YANG | | 603 | 3.59% | ADAM FERNANDES | | 535 | 17.67% |
| JERRY J. LAWS | | 405 | 2.41% | LOIS WYNNE | | 639 | 21.11% |
| GAIL K. LIGHTFOOT | | 276 | 1.64% | CHARLES MEYER | | 730 | 24.12% |
| MIKE BEITIKS | | 62 | 0.37% | HOLLY MENDES | | 576 | 19.03% |
| PAMELA ELIZONDO | | 144 | 0.86% | RYAN RAMPONI | | 547 | 18.07% |
| SCOTT A, VINEBERG | | 25 | 0.15% | | Total | 2 027 | 100 000/ |
| STEVE STOKES | | 414 | 2.46% | | i Otal .,. | 3,027 | 100.00% |
| DUF SUNDHEIM | | 2,434 | 14,48% | REP - County Central Committee 3rd Sup | (36) | 36/36 | 100.00% |
| LING LING SHI | | 54 | 0.32% | CODY BRADLEY | | 848 | |
| LORETTA L. SANCHEZ | | - | 22.32% | DOUG VERBOON | | | 20.18% |
| PHIL WYMAN | | 2,890 | 17.19% | JERRY P. SOJFER | | 347 | |
| JARRELL WILLIAMSON | | 214 | 1.27% | JAMES SCHAUB | | 721 | - |
| THOMAS G. DEL BECCARO | | 678 | 4.03% | SEBASTIAN SILVEIRA | | 774 | |
| RON UNZ | | 95 | 0.57% | DAVID LOUIS SILVEIRA | | 832 | |
| GREG CONLON | | 461 | 2.74% | ANTONIA SILVEIRA | | 707 | |
| JASON KRAUS | | 43 | 0.26% | LEE WISECARVER | | 1,521 | |
| DON KRAMPE | | 133 | 0.79% | DARRIN MONTEIRO | | 682 | 6.86% |
| MARK MATTHEW HERD | | 39 | 0.23% | KATHERINE ANDES | | 468 | |
| VON HOUGO | | 118 | 0.70% | JOHN W. GORDON | | 550 | - |
| JASON HANANIA | | 26 | 0.15% | SHARON O. GORDON | | 487 | 4.90% |
| KAMALA D. HARRIS | | 2,090 | | _ | | | |
| GAR MYERS | | 10 | 0.06% | • | Гotal | 9,944 | 100.00% |
| PAUL MERRITT MASSIE MUNROE | | 29 | 0.17% | REP - County Central Committee 4th Sup | (43) | 12/12 | 100.00% |
| ELEANOR GARCÍA | | 72 | 0.43% | KEITH FAGUNDES | (10) | | |
| TIM GILDERSLEEVE | | 89 20 | 0.53% | RENEA FAGUNDES | | 192 | 24.54% 5.01% |
| CLIVE GREY | | 37 | 0.12% 0.22% | RUSSELL WAYMIRE | | | 11.40% |
| DON J. GRUNDMANN | | 13 | 0.22% | GLENDA DWYER | | 203 | 5.29% |
| PRESIDENT CRISTINA GRAPPO | | 46 | 0.03% | VERNON COSTA | | | 18.57% |
| HERBERT G. PETERS | | 27 | 0.27% | JUSTIN MENDES | | | 19.41% |
| TOM PALZER | | 170 | 1.01% | KRIS B. PEDERSEN | | | 15.78% |
| JOHN THOMPSON PARKER | | 240 | 1.43% | | | 500 | 13,1070 |
| KAREN ROSEBERRY | | 859 | 5.11% | Т | otal | 3,834 | 100.00% |
| EMORY RODGERS | | 240 | 1.43% | REP - County Central Committee 5th Sup | (47) | 47/47 | 100.00% |
| | Total | 16,808 1 | nn nn% | MAXINE BENNETT | (47) | | 10.73% |
| | (OLA) III | .0,000 | 00.0070 | TYLER BECK | | 747 | 8.96% |
| Congress District 21st | (182) | 182/182 1 | 00.00% | DONALD L. EILAND | | 510 | 6.11% |
| DAVID VALADAO | | 13,243 | 69.34% | HENRY EILAND | | 286 | 3.43% |
| EMILIO JESUS HUERTA | | 2,263 | | PRUDENCE E. EILAND | | 409 | 4.90% |
| DANIEL PARRA | | 3,593 | | GREG STRICKLAND | | 1,196 | 14.34% |
| | Tr. () | | | DAN CHIN | | 431 | 5.17% |
| | Total | 19,099 10 | JU.UU% | EDEANNE HOWES | | 589 | 7.06% |
| | | | | JERRY PIERCE | | 1,683 | 20.18% |
| | | | | JOE L. RIVERA | | 4.004 | 12.00% |

KIN_20160607_E

June 7, 2016

Summary Report

Kings County

Presidential Primary Election

| REP - County Central Committee 5th Se | up (47) | 47/47 100.00% |
|---------------------------------------|-------------|-----------------|
| MICHELLE RIVERA | | 594 7.12% |
| · | Total | 8,341 100.00% |
| Supervisor 2nd District | (40) | 40/40 100.00% |
| RICHARD VALLE | | 1,570 65.91% |
| DEBRA KWAST | | 812 34.09% |
| | Total | 2,382 100.00% |
| Supervisor 5th District | (47) | 47/47 100.00% |
| RICHARD L. FAGUNDES | | 3,156 61.75% |
| GREG STRICKLAND | | 1,955 38,25% |
| | Total | 5,111 100.00% |
| Proposition 50 | (182) | 182/182 100.00% |
| YES | | 12,650 69.20% |
| NO | | 5,630 30.80% |
| . ' | Total | 18,280 100.00% |
| Measure K - Kings County | (182) | 182/182 100.00% |
| BONDS YES | | 12,583 66.29% |
| BONDS NO | | 6,398 33.71% |
| | Total | 18,981 100.00% |
| Measure C - State Center Community C | ol (7) | 7/7 100.00% |
| BONDS YES | | 88 34.38% |
| BONDS NO | | 168 65.63% |
| | Total | 256 100.00% |
| Measure A - Kingsburg Elem Charter | (4) | 4/4 100.00% |
| BONDS YES | | 95 47.50% |
| BONDS NO | | 105 52.50% |
| | Total | 200 100,00% |
| Measure P -Pioneer Union Elementary | (16) | 16/16 100.00% |
| BONDS YES | | 1,325 50.92% |
| BONDS NO | | 1,277 49.08% |
| | Total | 2,602 100.00% |



County Clerk - Recorder and Registrar of Voters

 $200\ West\ 4^{th}\ Street,\ Madera\ CA\ 93637$ Clerk (559) 675-7721; Recorder (559) 675-7724; Elections (559) 675-7720; or Toll Free 1-800-435-0509; Fax (559) 675-7870

Rebecca Martinez, County Clerk-Recorder & Registrar of Voters

June 23, 2016

State Center Community College District

Re: Certification of Election Results for Bond Measure C

Attached herewith is the Official Summary Bulletin which contains official results for the Consolidated Presidential Primary Election held on June 7, 2016.

It is the responsibility of each jurisdiction's Governing Body to declare the results of their election as final.

Should you have any questions in this regard, please do not hesitate to contact the Elections Division at 675-7720.

Sincerely,

REBECCA MARTINEZ

County Clerk-Recorder & Registrar of Voters

Received

JUN 2-7 2016

enclosure

SCCCD Business Office



OFFICIAL RESULTS Cumulative Totals

Consolidated Presidential Primary Election June 7, 2016

Registration and Tumout

CD16 Democratic Party

Complete Precincts:

59 of 59

Registration and Tumout Countywide Complete Precincts: 77 of 77

Green Party

Registration and Turnout

Total Registered Voters Absentee Ballots Cast 18,663 54,017 54,017 26,941 8,278 49.9% 34.6% 15.3%

Precinct Ballots Cast

Total Ballots Cast

Precinct Registration

Registration and Turnout

Democratic Party

Complete Precincts:

77 of 77

Libertarian Party Registration and Turnout Total Ballots Cast Precinct Ballots Cast Precinct Registration Total Registered Voters Absentee Ballots Cast Complete Precincts: 143 143 17 61 78 77 of 77

11.9% 54.5% 42.7%

Total Registered Voters

13,830 13,830

2,906

21.0%

5,010 7,916

36.2%

57.2%

Absentee Ballots Cast Precinct Ballots Cast Precinct Registration Total Ballots Cast

Complete Precincts: 18 of 18

CD4 Republican Party Registration and Tumout

Complete Precincts: 77 of 77

328 95 69 21.0% 29.0%

<u>8</u> 50.0%

> **Precinct Ballots Cast** Precinct Registration

Total Registered Voters

8,313

Total Ballots Cast Absentee Ballots Cast Registration and Tumou

> 5,357 3,917 1,440 8,313

64.4% 182%

47.1% 17.3%

CD16 Republican Party

Complete Precincts: 59 of 59

Precinct Ballots Cast **Total Ballots Cast** Absentee Ballots Cast Precinct Registration Total Registered Voters 14,360 14,360 2,341 5,479 7,820 54.5% 38.2% 16.3%

American Independent Pty Registration and Turnout Precinct Ballots Cast

Precinct Registration Total Registered Voters

22,673 22,673

16.7%

Precinct Ballots Cast Precinct Registration

162 162 6

23

14.2%

3.7%

17.9%

Total Registered Voters

Total Ballots Cast Absentee Ballots Cast

13,177

58.1% 41.4%

Total Ballots Cast Absentee Ballots Cast

Registration and Turnout

CD4 Democratic Party

9,396 3,781 Registration and Tumout

Republican Party

Complete Precincts:

77 of 77

Complete Precincts:

77 of 77

Peace & Freedom Party

Registration and Turnout

Precinct Ballots Cast Precinct Registration Total Registered Voters

> 17,897 17,897

> > Total Registered Voters

Absentee Ballots Cast

Total Ballots Cast

11,289

63.1% 41.5% 21.6%

Total Ballots Cast Absentee Ballots Cast **Precinct Ballots Cast** Precinct Registration

7,431 3,858

Complete Precincts:

77 of 77

Complete Precincts:

18 of 18

2,421 4,067 4,067 952

1,638 1,638

Total Registered Voters

10.2%

Run Date/Time: 6/23/2016 11:25:09 AM

Absentee Ballots Cast Precinct Ballots Cast Precinct Registration Total Registered Voters

Total Ballots Cast

633 466 167

38.6% 28.4%

Total Ballots Cast

3,373

82.9%

59.5% 23.4%

Absentee Ballots Cast Precinct Ballots Cast Precinct Registration

Server: S-GC-ELECTIONS1

MADERA COUNTY OFFICIAL RESULTS Cumulative Totals

Consolidated Presidential Primary Election June 7, 2016

Complete Precincts:

18 of 18

1,673

46.4% 50.3%

6 8

0.3% 0.9% 1.5%

0.2% 0.2% 0.2%

| of 77 | 182 182 182 182 182 182 182 183 184 185 | Write-in candidate(s) JIM GILMORE President AI Complete Write-in candidate(s) J.R. MYERS ARTHUR HARRIS ROBERT ORNELAS THOMAS HOEFLING ALAN SPEARS WILEY DRAKE WILEY DRAKE |
|--|---|--|
| 77 of 77 976 77.2% 355 10.5% 835 6.5% 491 3.8% | EP Complete Precincts: 77 UMP 9,976 1,355 SICH 835 | President REP Complete DONALD TRUMP TED CRUZ JOHN R. KASICH BEN CARSON |
| | | MICHAEL STEINBERG HENRY HEWES |
| 99 0.9% 58 0.5% 57 0.5% | | WILLIE WILSON ROQUE DE LA FUENTE KEITH JUIDD |
| A (B | 5,808 4,852 157 | HILLARY CLINTON BERNIE SANDERS Write-in candidate(s) |
| 77 of 77 | ∃M Complete Precincts: | President DEM Complete |

| | 8.0% | 2 | MONICA MOOREHEAD | |
|-----------------------|--------|----------|--------------------------|-------|
| JIM GILMORE | 20.0% | (J) | LYNN S. KAHN | 3.1% |
| Write-in candidate(s) | 24.0% | o | Write-in candidate(s) | 3.9% |
| BEN CARSON | 48.0% | 12 | GLORIA ESTELA LA RIVA | 7.2% |
| JOHN R. KASICH | | | | 9.4% |
| TED CRUZ | | : | | 11.6% |
| DONALD TRUMP | 7 | 77 of 77 | Complete Precincts: | 11.6% |
| | | | | 12.3% |
| Complete Pre | | | President PF | 40.8% |
| | 0.7.70 | | | |
| CD 4 | 0 7% | • | MARC FFI DMAN | 1 |
| President REP | 0.7% | _ | JOY WAYMIRE | |
| | 0.7% | _ | CECIL INCE | |
| HENRY HEWES | 1.4% | 2 | DERRICK M. REID | |
| MICHAEL STEINBERG | 2.1% | ω | RHETT WHITE FEATHER SMIT | |
| KEITH JUDD | 2.1% | ω | DARRYL W. PERRY | 0.7% |
| ROQUE DE LA FUENTE | 2.9% | 4 | JOHN HALE | 1.4% |
| WILLIE WILSON | 3.6% | Ŋ | JACK ROBINSON, JR. | 3.8% |
| Write-in candidate(s) | 5.0% | 7 | STEVE KERBEL | 6.5% |
| BERNIE SANDERS | 5.7% | 00 | AUSTIN PETERSEN | 10.5% |
| HILLARY CLINTON | 11.4% | 16 | JOHN MCAFEE | 77.2% |
| | 19.3% | 27 | Write-in candidate(s) | |
| | 44.3% | 62 | GARY JOHNSON | |
| Complete Pre | | | | |
| CD 16 | 7 | // ot // | Complete Precincts: | |
| President DEM | İ | <u> </u> |)] | |
| | | | | |
| ROQUE DE LA FUENTE | | | President LIB | 0.4% |
| KEITH JUDD | 2.9% | 2 | SEDINAM MOYOWASIFSA-CUR | 0.5% |
| MICHAEL STEINBERG | 2.9% | 2 | KENT MESPLAY | 0.5% |
| WILLIE WILSON | 7.4% | ហ | DARRYL CHERNEY | 0.9% |
| Write-in candidate(s) | 8.8% | 6 | WILLIAM KREML | 1.4% |
| HILLARY CLINTON | 19.1% | 13 | Write-in candidate(s) | 43.7% |
| BERNIE SANDERS | 58.8% | 40 | JILL STEIN | 52.3% |
| | | | | |
| Complete Pre | 77 | 77 of 77 | Complete Precincts: | • |
| CD 4 | | | r resident Givin | |
| Description DEM | | | Draidant CDN | |

3,179

1.43% 54.9%

0.9%

0.4% 0.6% 0.7%

107 70 52 44

Complete Precincts:

59 of 59

Complete Precincts:

18 of 18

4,086

77.6%

505 381 204 67 25

1.3% 3.9% 9.6% 7.2%

0.5%

Server: S-GC-ELECTIONS1 Run Date/Time: 6/23/2016 11:25:09 AM



MADERA COUNTY

OFFICIAL RESULTS Cumulative Totals

Consolidated Presidential Primary Election June 7, 2016

| 0.8% | 59 | JIM GILMORE |
|-------|----------|-----------------------|
| 1.5% | 115 | Write-in candidate(s) |
| 3.7% | 287 | BEN CARSON |
| 5.9% | 454 | JOHN R. KASICH |
| 11.1% | 850 | TED CRUZ |
| 76.9% | 5,890 | DONALD TRUMP |
| 59 | 59 of 59 | Complete Precincts: |
| | | |
| | | CD 16 |
| | | FIGSIDEIII NET |

| 5 | 0.1% | 25 | Write-in candidate(s) |
|------------|-------|-------|--------------------------|
| Z) | 0.1% | 27 | HERBERT G. PETERS |
| 70 | 0.1% | 32 | GAR MYERS |
| | 0.1% | 37 | DON J. GRUNDMANN |
| | 0.2% | 42 | JOHN THOMPSON PARKER |
| | 0.2% | 43 | TIM GILDERSLEEVE |
| ۷ | 0.2% | 43 | EMORY RODGERS |
| νC | 0.2% | 61 | PRESIDENT CRISTINA GRAPP |
| 5 | 0.3% | 76 | SCOTT A. VINEBERG |
| 5 | 0.3% | 77 | LING LING SHI |
| 3 | 0.3% | 80 | JERRY J. LAWS |
| ~ | 0.3% | 82 | PAUL MERRITT |
| 고 | 0.3% | 82 | JASON HANANIA |
| 7 | 0.4% | 91 | CLIVE GREY |
| | 0.4% | 95 | JASON KRAUS |
| | 0.4% | 100 | ELEANOR GARCÍA |
| | 0.5% | 124 | MIKE BEITIKS |
| | 0.6% | 155 | MARK MATTHEW HERD |
| <u>ლ</u> | 0.6% | 157 | MASSIE MUNROE |
| 3 | 1.0% | 248 | GAIL K. LIGHTFOOT |
| | 1.1% | 278 | GEORGE C. YANG |
| 5 5 | 1.3% | 315 | VON HOUGO |
| ב כ | 1.4% | 335 | TOM PALZER |
| = 5 | 1.4% | 356 | RON UNZ |
| _ | 1.6% | 384 | KAREN ROSEBERRY |
| | 1.6% | 387 | PAMELA ELIZONDO |
| | 1.9% | 473 | JARRELL WILLIAMSON |
| | 2.5% | 617 | DON KRAMPE |
| 7 | 3.3% | 807 | STEVE STOKES |
| | 6.0% | 1,488 | GREG CONLON |
| | 6.8% | 1,692 | THOMAS G. DEL BECCARO |
| 5 | 10.9% | 2,691 | DUF SUNDHEIM |
| တ | 15.7% | 3,888 | PHIL WYMAN |
| ᅍ | 17.6% | 4,348 | KAMALA D. HARRIS |
| _ | 20.1% | 4,977 | LORETTA L. SANCHEZ |
| | ot // | // of | Complete Precincts: |
| | | |)) |
| 2 4 | | | United States Senator |
| - 1 | | | |

| | Write-in candidate(s) | | date(s) |
|---|--|-------------|--------------------|
| | RICK FARINELLI | 27 0.1% | PETERS |
| 3,185 62.5% | ROBERT L. POYTHRESS | 32 0.1% | |
| | | 37 0.1% | IDMANN |
| <u>.</u> | Compactor recilicis. | 42 0.2% | SON PARKER |
| מל מת | Complete Drocinets: | 43 0.2% | LEEVE |
| | Sid District | 43 0.2% | GERS |
| | 25d District | 61 0.2% | CRISTINA GRAPP |
| | Out to the second secon | 76 0.3% | NEBERG |
| 39 0.2% | Write-in candidate(s) | 77 0.3% | = |
| 1,742 6.8% | MARK BELDEN | 80 0.3% | VS |
| 1,947 7.6% | KAI ELLSWORTH | 82 0.3% | 7 |
| 5,335 20.9% | ROBERT CARABAS | 82 0.3% | NIA |
| 16,434 64.5% | FRANK BIGELOW | 91 0.4% | |
| | | 95 0.4% | S |
| | | 100 0.4% | RCÍA |
| 77 of 77 | Complete Precincts: | 124 0.5% | |
| 1 | | 155 0.6% | IEW HERD |
| 84 | 5th District | 157 0.6% | ROE |
| | Member of the Assembly | 248 1.0% | TFOOT |
| 0.2.70 | AALIE-III Calididate(2) | 278 1.1% | ANG |
| | Write_in candidate(c) | 315 1.3% | |
| | DAVID BOGERS | 335 1.4% | |
| | JIM COSTA | 356 1.4% | |
| 6 963 41 2% | JOHNNY M. TACHERRA | 384 1.6% | BERRY |
| | | 387 1.6% | ONDO |
| 9C 10 6C | Complete Precincts: | 473 1.9% | LIAMSON |
| | | 617 2.5% | |
| | 76th District | 807 3.3% | ES |
| | US Representative | 1,488 6.0% | ON |
| | | 1,692 6.8% | DEL BECCARO |
| 15 0.2% | Write-in candidate(s) | 2,691 10.9% | EIM |
| 862 9.3% | SEAN WHITE | 3,888 15.7% | |
| 1,944 21.1% | ROBERT W. DERLET | 4,348 17.6% | ARRIS |
| 6,406 69.4% | TOM MCCLINTOCK | 4,977 20.1% | SANCHEZ |
| | | | |
| 18 of 18 | Complete Precincts: | 77 of 77 | omplete Precincts: |
| | US Representative 4th District | | Senator |

Run Date/Time: 6/23/2016 11:25:09 AM Server: S-GC-ELECTIONS1

OFFICIAL RESULTS Cumulative Totals

Consolidated Presidential Primary Election June 7, 2016

| Proposition 50 | Write-in candidate(s) | KHUBAIB "BOBBY" SHEIKH | CECE FOLEY GALLEGOS | Complete Precincts: | Member, City Council Madera District 1 | Write-in candidate(s) | MAX RODRIGUEZ | Complete Precincts: | County Supervisor 4th District |
|----------------|-----------------------|------------------------|---------------------|---------------------|---|-----------------------|---------------|---------------------|-----------------------------------|
| | 9 0.4% | 697 31.8% | 1,486 67.8% | 8 of 8 | | 70 4.3% | 1,563 95.7% | 11 of 11 | |

| Yes | Compl | Proposition 50 |
|-----------------|---------------------|----------------|
| | Complete Precincts: | |
| 17,768 6,295 | 77 of 77 | |
| 73.8% 26.2% | 77 | |

185

| Complete Precincts: | State Center CCD Bond Measure C | No |
|---------------------|------------------------------------|-------|
| 69 of 69 | | 6,295 |
| f 69 | | 26.2% |

<P6>Bonds Yes
<P6>Bonds No

13,337 9,066

59.5% 40.5%

Run Date/Time: 6/23/2016 11:25:09 AM Server: S-GC-ELECTIONS1

CERTIFICATION OF ELECTIONS OFFICIAL

STATE OF CALIFORNIA COUNTY OF TULARE



Pursuant to the statewide voter registration list requirements set forth in the Help America Vote Act of 2002 (HAVA) (Pub. L. No. 107-252 (2002) 116 Stat. 1666, 42 U.S.C. § 15483), I, Rita A. Woodard, Registrar of Voters for the County of Tulare, State of California, hereby certify that I complied with all provisions of Chapter 2 of Division 7 of Title 2 of the California Code of Regulations for the Presidential Primary Election held on the 7th day of June, 2016, in the County of Tulare, State of California, and all elections consolidated therewith.

I hereby set my hand and official seal this 1st day of July, 2016 in the County of Tulare.

COULT TO THE STATE OF THE STATE

RITA A. WOODARD
REGISTRAR OF VOTERS
County of Tulare
State of California

TULARE COUNTY REGISTRAR OF VOTERS

5951 South Mooney Blvd. -- Visalia, CA 93277 TEL: (559) 624-7300 FAX: (559) 737-4498 www.tularecounty.ca.gov/registrarofvoters



RITA A. WOODARD Registrar of Voters

Ann Turner, Elections Division Manager Emily Oliveira, Deputy Elections Supervisor Office Hours: Monday - Thursday 7:30 AM to 5:30 PM and Friday 8:00 to Noon

CERTIFICATION OF RESULTS

PRESIDENTIAL PRIMARY ELECTION JUNE 7, 2016

| STATE OF CALIFORNIA |) |
|---------------------|-----|
| |)ss |
| COUNTY OF TULARE |) |

I, Rita A. Woodard, Registrar of Voters of said County, do hereby certify that, pursuant to section 15301 and following sections of the Elections Code, I did canvass the returns of the votes cast in the said County at the Presidential Primary Election held on June 7, 2016, and that the Statement of Votes Cast, to which this certificate is attached, shows the total number of votes cast in said County and in each of the respective precincts therein are full, true, and correct.

WITNESS my hand and Official Seal this 1st day of July, 2016.

OF FOREST

RITA A. WOODARD
REGISTRAR OF VOTERS
County of Tulare
State of California

| 140034 | | -18072-1-230 0 | | | 1 | NON-PA | RTISAN | MEASU | JRE C | | | ************ | *********** | |
|---|---|--|---|---|--|--------|--------|-------|-------|------|-------------|--------------|-------------|--|
| | Registration | Ballots Cast | Turnout (%) | BONDS YES | BONDS NO | | | | | | | | | |
| 401101 DINUBA COMM CTR 401101 - Vote by Mall 401101 - All-Mail Precincts 401203 DINUBA MEM 401203 - Vote by Mall 401203 - Vote by Mall 401203 - All-Mail Precincts 401305 DINUBA CHRISTIAN 401306 - All-Mail Precincts 401801 - MB DINUBA 401801 - Vote by Mail 401801 - Vote by Mail 401802 - Mi-Mail Precincts 401802 - MB DINUBA 401802 - Vote by Mail 401802 - Vote by Mail 401802 - All-Mail Precincts 499044 - Vote by Mail 499042 - Vote by Mail 499044 - Vote by Mail 499801 - All-Mail Precincts 499801 - MB DINUBA 499801 - All-Mail Precincts 499802 - MB DINUBA 499807 - All-Mail Precincts 499807 - All-Mail Precincts 499807 - Vote by Mail 499807 - All-Mail Precincts 499807 - All-Mail Precincts 499807 - All-Mail Precincts 499807 - All-Mail Precincts 499814 - Vote by Mail 499807 - All-Mail Precincts 499814 - Vote by Mail 499807 - All-Mail Precincts 499814 - Vote by Mail 499814 - Vote by Mail 499815 - All-Mail Precincts 499814 - Vote by Mail 499815 - All-Mail Precincts 499814 - Vote by Mail 499815 - All-Mail Precincts 499814 - Vote by Mail 499815 - All-Mail Precincts 499814 - Vote by Mail 499815 - All-Mail Precincts 499814 - Vote by Mail 499815 - All-Mail Precincts 499814 - Vote by Mail 499815 - All-Mail Precincts 499814 - Vote by Mail 499815 - All-Mail Precincts 499814 - Vote by Mail 499815 - All-Mail Precincts 499816 - All-Mail Precincts 499817 - All-Mail Precincts 499818 - All-Mail Precincts 499819 - All-Mail Precincts 499814 - All-Mail Precincts | 582 582 582 1300 1300 1300 1300 912 912 912 1872 1872 1872 1561 1561 1561 1561 1561 292 292 1769 1789 1789 1789 1789 1789 1789 934 934 934 934 934 934 934 934 934 93 | 114 145 2 200 251 0 161 167 0 84 1 1 526 52 0 607 87 101 0 39 1 803 28 0 0 420 9 0 161 0 0 7 7 770 686 252 3962 3962 3962 3962 3962 3962 3962 396 | 19.59 24.91 0.34 15.85 19.31 0.00 16.56 18.31 0.00 28.10 3.33 0.00 38.89 28.79 34.59 0.00 2.18 0.06 44.89 3.00 0.00 2.18 0.06 44.89 3.00 0.00 38.89 8.03 6.95 28.35 41.32 41.32 41.33 38.89 41.33 38.89 41.33 38.89 41.33 | 755 101 0 151 183 0 91 111 0 62 1 399 355 0 386 42 37 0 178 4 0 178 4 0 178 4 4 2322 2326 2326 2326 2326 2326 | 211 40 2 43 56 0 0 55 46 0 10 10 10 10 10 10 10 10 10 10 10 10 1 | | | | | | | | | |